


TOYOTA BETTER HAPPY TRUST TOGETHER YOU

EVERY DAY WE LOOK AHEAD, MOVE FORWARD, EVOLVE. OUR PASSION IS ALWAYS TO DELIGHT – WITH A CAR THAT EXCEEDS EXPECTATIONS, THRILLS, EXCITES, REASSURES AND DELIVERS BETTER FOR TODAY'S WAY OF LIFE.

TOYOTA. ALWAYS A BETTER WAY







you'll see why from the moment you open the driver's door.

Contents

Design	6 Practicality	16 Grades	22 Seat trims	36	Equipment	50
Interior	8 Engines	18 Colours	32 Options & Ac	cessories 38	Owning your Avensis	56
Technology	12 Safety	20 Wheels	34 Specification	46		





Whatever lies ahead – daily commute, client visits or leisurely days out with the kids – the Avensis comes prepared with sharp styling and uncompromising confidence.

From the striking LED headlamps to the eye-catching V-shaped light guides, the bold design points to the agility and get-up-and-go of both Avensis Saloon and Avensis Touring Sports. An aggressive, large grille and dynamic alloy wheels complete the thoroughly stylish Avensis finish.

AVENSIS







COMFORT APPROVED BY ALL YOUR SENSES

Relax and unwind in the cleverly composed Avensis interior.

The distinctive and sophisticated Lunar Grey Alcantara® trim can be combined with either fabric or premium leather. Electrical lumbar support helps to find the right seat position for each driver for all-round comfort and support, especially on longer journeys. And for an even greater sense of airiness in the cabin, the Avensis can also be fitted with the Toyota Skyview® panoramic roof.

A WORLD OF INFORMATION AND ENTERTAINMENT

AT YOUR FINGERTIPS



TOYOTA TOUCH® 2

The Toyota Touch® 2 multimedia system features an easy-to-use high resolution 8" colour touchscreen. It lets you access and monitor a range of information related to your car. From viewing trip data and climate control settings to customising a number of functions, such as door locks and lighting, you'll find everything you need to make your journeys more comfortable. The system also helps to take the stress out of parking with a reversing camera display.

The Toyota Touch® 2's advanced audio system lets you appreciate your favourite music in rich quality and view album, artist and track information clearly, all via convenient Bluetooth® or USB connections. Additionally, your audio options can be accessed through the clear touchscreen, letting you select a wide choice of DAB+ stations or enjoy a favourite CD or MP3, so you can appreciate the full, crystal-clear multimedia experience with ease.





TOYOTA TOUCH® 2

Now with three years' free map care and connected services.

Toyota Touch® 2 with Go adds enhanced full-map navigation as well as class-leading connected services, delivered through its wide range of apps. Intuitive navigation provides clear visual display of signposts, junctions and lane guidance as well as speed limit and speed camera warning.

The new auto navigation function lets you programme up to four destinations, for each day of the week. So when you set off within a departure window, your chosen destination will be automatically activated and a route plotted. The system will also show you traffic information, making your daily commutes less of a grind.

In addition, the enhanced multimedia offering available on Excel grade includes features such as 3D maps, voice recognition and text-to-speech.

Compatibility and synchronisation: Device synchronisation and compatibility may depend on a number of factors, including the device being used, software versions installed, inbox size and your mobile network. All features are developed to industry-wide standards. Toyota cannot guarantee that all devices will operate or be compatible with our vehicles.







YOUR MULTIMEDIA WORLD...

Breakthrough connected services are pre-installed in your system (Toyota Touch® 2 with Go) and are free for the first 3 years. To activate and access these services, simply create a My Toyota account and register your device. You can commence the registration process directly from within your vehicle in a few simple steps. By pairing/connecting your phone, you can enjoy many benefits, including innovative Toyota Real-Time traffic powered by TomTom and Google Street View™.





Toyota Real-Time Traffic powered by TomTom

Works on real-time traffic flow to optimise the navigation service. Alerts you to slow-moving or queuing traffic, with the option to re-route your journey to avoid congestion and save time.



Online applications

Activate apps on your Toyota Touch® 2 with Go navigation system to keep you informed and entertained. Apps are available for everything from the weather, to fuel costs and available parking places, helping you to drive safely and more economically.

















Bluetooth®



Reversing camera



3D city maps*





MP3 & iPod® connectivity

^{*} Excel grade only.

...STAY INFORMED WHEREVER YOU GO

Google Street View™

Provides imagery of your current location, or a location of your choice, allowing you to start navigating directly from the image, so you'll never be lost.







Online Local Search

Point Of Interest database enhanced by an online search facility. Connects to the internet via your phone, allowing you to search easily for the nearest fuel station, restaurant, hospital or any type of place of interest.

Toyota Online services available on Toyota Touch® 2 with Go. Availability of Toyota Online services depends on compatibility with a Bluetooth®-equipped mobile phone (with DUN or PAN Bluetooth® profile) with a data plan. It also requires a mobile network operator that permits tethering.

TFT screen

Viewing all the information you need, couldn't be more convenient. The highly visible new 4.2" TFT screen, located in the instrument panel, displays useful information such as distance covered, average speed and fuel consumption. Designed to reflect Toyota Touch® 2, the new TFT screen shares the same colour-rich graphics. It mirrors the multimedia system with information on navigation, telephone and music settings and also displays the latest Toyota Safety Sense functions.





HELPFUL, FLEXIBLE, GENEROUS: ALL THE TRAITS YOU LOVE

Business trip or family outing - Avensis accommodates your life effortlessly.

The interior feels exceptionally spacious with plenty of legroom and head space for everyone. For added flexibility, the rear seats split 60/40 on both the Avensis Saloon and Avensis Touring Sports. The spacious Avensis boot has a capacity of 509 litres. You can increase this to 543 litres in the generous Avensis Touring Sports. Whatever you have planned, the Avensis is designed to work around you.


1. Flat loading space Creating this much room -1609* litres to be precise couldn't be easier. The cargo area simply folds flat for effortless loading.

2. 60/40 split folding rear seats

This perfect seat arrangement for flexible loading also comes in handy for carrying long items.

3. Boot capacity

Up to 543§ litres of luggage volume, convenient luggage partition net and boot rails with movable hooks, everything to make transporting your items that



little bit more effortless.







Model shown: Avensis Touring Sports - Excel.

Avensis Touring Sports - VDA luggage capacity, rear seat down.

[§] Avensis Touring Sports – VDA luggage capacity, rear seat up.



PERFORMANCE OR EFFICIENCY?

BE A WINNER IN BOTH

Avensis' fuel-efficient, low-emission powertrains are designed to meet all your needs.

It's a powerful performer for long-distance journeys, the quick commute and anything in between. All combined with low running costs. In fact, the diesel engines now feature Stop & Start technology to reduce emissions and fuel consumption even further. All the while, the finely tuned suspension and steering ensure responsive handling and excellent ride comfort.

Engine	Power	Fuel consumption*	CO₂ emissions*	Acceleration	Available on
1.8 Petrol 6-Speed Manual	147 DIN hp	43.5–47.1 mpg	139–149 g/km	9.4–9.7 secs 0–62 mph	Active, Business Edition, Design, Business Edition Plus, Excel
1.8 Petrol Automatic	147 DIN hp	44.1–47.9 mpg	138–148 g/km	10.4–10.7 secs 0–62 mph	Active, Business Edition, Design, Business Edition Plus, Excel
1.6 Diesel 6-Speed Manual	112 DIN hp	62.8–67.3 mpg	108–116 g/km	11.4–11.7 secs 0–62 mph	Active, Business Edition, Design, Business Edition Plus
2.0 Diesel 6-Speed Manual	143 DIN hp	58.9-62.8 mpg	119–124 g/km	9.5–9.8 secs 0–62 mph	Business Edition, Design, Business Edition Plus, Excel

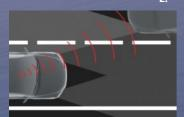
* Combined cycle.

For full mpg and CO₂ emissions data please see page 46.

Mpg and CO_2 data sourced from EU tests. For more information please see the back cover.









TOYOTA SAFETY SENSE

KEEPING YOU IN SAFE HANDS

In the Avensis, you're better protected than ever. Toyota Safety Sense* adds advanced active safety systems for an even safer and more relaxed drive.

Four active safety technologies, Pre-Collision System, Lane Departure Alert, Automatic High Beam and Road Sign Assist are at the heart of Toyota Safety Sense. On top of that, there are of course a wide range of innovative safety systems as standard. For more information on Avensis safety technologies, please scan the QR code opposite.

1. Pre-Collision System

Toyota Safety Sense's Pre-Collision System uses a camera and laser to detect other vehicles in the road ahead. When the possibility of a collision is detected the driver is alerted with audio and visual warnings and brake assistance is activated. If the driver fails to brake in time the brakes automatically engage to prevent or mitigate a collision.

2. Lane Departure Alert

Using a camera to detect the lane markings in the road ahead, Toyota Safety Sense's Lane Departure Alert will alert the driver with audio and visual warnings if the vehicle starts to deviate from its lane without the turn indicator being applied – the driver can then take corrective action.

* Standard on all grades. Active grade takes Pre-Collision System only.

3. Automatic High Beam

Toyota Safety Sense's Automatic High Beam is designed to optimise visibility during night driving for all road users. A camera detects the lights of oncoming vehicles and leading traffic whilst also monitoring the brightness of street lights. It switches automatically between high and low beam for safer night-time driving.

4. Road Sign Assist

Toyota Safety Sense's Road Sign Assist monitors the road signs ahead, displaying useful information such as the current speed limit or overtaking restrictions in clear view on the new colour TFT cockpit display. The system also provides a visual and audio warning if you are not following the road sign indication.



All active safety technologies are intended to be back-up systems only and are not a substitute for safe and attentive driving. The functionality of these systems may be impacted by driving conditions. Further information is available from your local Toyota Centre.

Five-star Euro NCAP rating for the Avensis. For more information please go to www.euroncap.com/en

☆☆☆☆☆

ACTIVE

An impressive array of premium features are part and parcel of Active grade, including cruise control and Pre-Collision System (PCS). Inside, you'll enjoy the comfort of air conditioning and a leather steering wheel with integrated controls.

Main features

- 16" steel wheels with wheel caps
- Halogen headlamps
- LED daytime running lights (bulb type)
- LED rear combination lights
- Pelham black and grey fabric seats
- Leather steering wheel and gear shift knob
- Front power windows
- Manual air conditioning
- Electrochromatic rear-view mirror
- CD/radio unit with Bluetooth®

- 6 speakers
- Monochrome TFT multi-information display
- Toyota Safety Sense (Pre-Collision System only)
- Hill-start Assist Control (HAC)
- Cruise control

- Protection Pack
- Chrome Pack
- Parking Pack (front and rear parking sensors)
- Towing Pack
- Integrated Entertainment Pack











BUSINESS EDITION

Business Edition grade offers you an enhanced Toyota Safety Sense package for even greater protection. You will also enjoy a world of information and entertainment with the Toyota Touch® 2 with Go navigation system. It features an intuitive 8" display and reversing camera for easy parking.

Main features (additional to Active grade)

- 17" alloy wheels
- Toyota Touch® 2 with Go navigation system
- Power-retractable door mirrors
- Rain and dusk sensors
- Amberley dark grey fabric seats with Lunar Grey Alcantara® inserts
- Power-adjustable lumbar support on driver's seat
- Full power windows
- Automatic air conditioning
- Front fog lamps
- 8" touchscreen with DAB radio, Bluetooth® and USB/iPod®/Aux connectivity (no CD player)

- Colour TFT multi-information display
- Reversing camera
- Toyota Safety Sense (Pre-Collision System, Lane Departure Alert, Automatic High Beam, Road Sign Assist)

- Protection Pack
- Chrome Pack
- Parking Pack (front and rear parking sensors)
- Towing Pack
- Integrated Entertainment Pack











DESIGN

Design grade comes equipped with 18" machined-face alloy wheels and Gresham leather seats with Lunar Grey Alcantara® inserts, but it also gives you a choice of many optional features, from Toyota Skyview® panoramic roof to different practical and design packs.

Main features (additional to Business Edition grade)

- 18" machined-face alloy wheels
- Gresham leather seats with Lunar Grey Alcantara® inserts
- Privacy glass

- Protection Pack
- Chrome Pack
- Parking Pack (front and rear parking sensors)
- Towing Pack
- Integrated Entertainment Pack











BUSINESS EDITION PLUS

Business Edition Plus grade offers a refined interior available in dark grey leather with Lunar Grey Alcantara® inserts. On the exterior, you'll notice stylish design elements like the full LED headlamps with light guides and fog lamps with cornering function, 17" machined alloys as well as privacy glass.

Main features (additional to Business Edition grade)

- 17" machined-face alloy wheels
- Gresham leather seats with Lunar Grey Alcantara® inserts
- LED headlights
- Daytime running lights with LED light guides
- Automatic headlamp levelling
- Front fog lamps with cornering function
- Smart entry and start system
- Privacy glass

- Protection Pack
- Chrome Pack
- Parking Pack (front and rear parking sensors)
- Towing Pack
- Integrated Entertainment Pack











EXCEL

The Excel grade combines premium comfort features with the highest level of technology. It comes equipped with an Adaptive Front-light System (AFS) as well as sumptuous leather seats, which can be heated and electrically adjusted with the memory function*. A 10-speaker audio system is also standard, while the Avensis Touring Sports adds the Toyota Skyview® panoramic roof to this extensive equipment list.

Main features (additional to Business Edition Plus grade)

- 18" machined-face alloy wheels
- Toyota Touch® 2 with Go navigation
- Enhanced multimedia functionality including voice recognition, text-to-speech and 3D maps
- Toyota Skyview® panoramic roof (Touring Sports only)
- Electrically adjustable heated leather seats with memory function*
- 10 speakers
- Adaptive Front-light System (AFS)

- Protection Pack
- Chrome Pack
- Parking Pack (front and rear parking sensors)
- Towing Pack
- Integrated Entertainment Pack















040 Pure White (Solid)



1G2 Platinium Bronze§



209 Eclipse Black§



070 Pearl White*



1F7 Tyrol Silver§



1G3 Decuma Grey§



1G6 Aspen Grey§



3T3 Tokyo Red*



8T5 Orion Blue§

^{*} Pearlescent paint.

WHEELS





16" steel wheels with wheel caps Active



17" alloy wheels (15-spoke)Business Edition



17" machined-face alloy wheels (15-spoke) Business Edition Plus



18" machined-face alloy wheel (20-spoke)Design and Excel

ACCESSORIES*



Herana 16" Active



Adeona 17"
Business Edition and
Business Edition Plus



Podium II anthracite machined 16" & 17" Active (16"), Business Edition and Business Edition Plus (17")



Levana 16" Active



Podium silver 18" Design and Excel



Pitlane 18" Design and Excel

^{*} Accessory wheels available at an additional cost.





Pelham black & grey fabric Active



Amberley dark grey fabric with Lunar Grey Alcantara® inserts Business Edition



Gresham dark grey leather with Lunar Grey Alcantara® inserts Design and Business Edition Plus



Delmar dark grey leather Excel

OPTIONS

PROTECTION PACK

You will want to keep your new Toyota in showroom condition.
The cost-effective Protection Pack contains all the essential items you'll need.

1. Mud flaps

The design minimises water, mud and stones spraying onto your car's body. Includes front and rear.

2. Boot liner

Made of plastic with raised edges to be water- and mud-resistant.

3. Front scuff plates

The polished aluminium finish introduces a compelling detail to your car's interior.

4. Rear bumper plate

With a tough good-looking polished steel finish to protect bumper paintwork when loading or unloading the boot.









CHROME PACK

The look is style, sophistication and attention to detail. The Chrome Pack's side sills and boot trim combine to emphasise the sculpted contours of your Avensis.

1. Side sills

A dash of chrome skilfully integrated along the side panels.

2. Rear boot trim

A stylish chrome finish highlights your car's distinctive rear-end design.

3. Front trim

Eye-catching chrome garnish for the front bumper makes a statement.

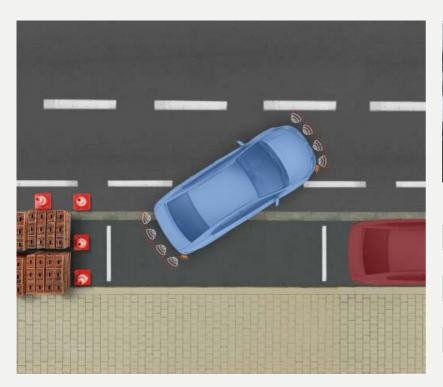




OPTIONS

PARKING PACK

You'll find the Toyota parking aid system a big help in avoiding accidental scrapes. The sensors link to in-car warning beepers that become more frequent the closer your vehicle gets to an obstacle. Conveniently, the system can be switched off when you don't need it.



INTEGRATED ENTERTAINMENT PACKS

A rear-seat Toyota entertainment system that you can configure for complete flexibility – featuring a multi-purpose docking station that is compatible with a 7" DVD player and iPad® holder.



Integrated Entertainment options

Twin Master DVD Players

Master & Monitor DVD Players

Single Master DVD Player

Single Master DVD Player & iPad® Holder

Twin iPad® Holders

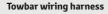
Single iPad® Holder


TOWING

A choice of fixed or detachable towbars with either 7- or 13-pin wiring.

Towbars - detachable and fixed







Socket adapters (available separately)







Toyota towbars are available with a fixed or detachable hook. Both provide a strong towing capability and will support the Toyota rear-mounted bicycle holder.

Features

- 1500–2000 kg towing capacity depending on engine type (the towbar is designed for your car's maximum towing capacity).
- Supplied with a protective tow-ball cap bearing the Toyota logo.
- All Toyota towbars can be used to support the 2-bicycle version of the Toyota rear bicycle holder.
- With the detachable towbar, a smart plastic cover is supplied to place over the base when the hook is removed.
- On the detachable towbar, the hook attaches or removes by means of a turning knob that also incorporates a security lock.

Safety for you and your car is at the heart of the Toyota towbar wiring harness. Individually designed for each Toyota model, the harness seamlessly integrates your car's lights and signals with those on a towed trailer or rear bicycle holder.

Features

- The harness has independent circuitry and a fused module to eliminate the risk of overloading your car's existing electrical system.
- The fused module prevents a fault in the trailer's circuitry affecting your car's systems. For instance, your car's indicators will continue working even if those on the trailer fail.
- Toyota specialists designed the cable route to safely avoid contact with moving car parts, heat, irregular surfaces and metal edges.
- There are no loose or hanging cables that could catch on road obstacles or interfere when loading or unloading the boot.
- Strategic, reinforced cable protection guards against accidental damage and the consequent risks of lighting failure or fire caused by electrical shorting.
- Available with a 7- or 13-pin socket.

If you have an existing trailer or rear bicycle holder, or perhaps you want to hire a trailer when you travel in another country, you may find that the plug socket is different to that on your new car. Such a problem is easily resolved! A Toyota socket adapter enables you to safely and securely connect your car's towbar wiring harness to that of a trailer or bicycle holder even if the plugs don't match.

Toyota adapters are designed to provide a durable connection between different types of plug sockets. They are available in three versions:

- 7-pin (car) to 13-pin (trailer).
- 13-pin (car) to 7-pin (trailer).
- 13-pin (car) to 12N-12S double socket (trailer).

TOURING

Toyota touring accessories are custom-designed to make even more of the Avensis' sense of adventure. Roof-top storage and bicycle holders add extra capability so you can quickly and safely load up and go whenever your passion takes you.



Roof racks

The strong yet lightweight aluminium design creates a firm base for roof-top transportation. It is easy to install and remove and has integral security locking.



Roof-mounted bicycle holder

_			
Rear	bicycle	a hold	arc

	loyota offers a choice of rear-moloading and unloading.	·	. ,	, ,	The lockable lightweight design attaches to the Toyota roof rack and has secure wheel and frame grips. It can be fitted on either the left or right side of the car for easy access, and the
Product highlights:	Easy Click	Clamp I	Mounted	Foldable	frame grip adjusts at roof height.
Load capacity (bikes)	2	2 3 2		2	1
Total load capacity (kg)	36	36	45	60	15
Dimensions L x W (cm)	105 x 58	105 x 58	105 x 75	123 x 61	159 x 29
Weight of unit (kg)	14	14 17.6 16.9		16.9	4.4
Fits frame dimensions (mm)	22–70	22	? - 70	22-80	20-80
Vehicle's holding system	Toyota horizontal detachable towing hitch	3 3	uine Toyota ng hitch	Any genuine Toyota towing hitch	Fits square and extruded aluminium roof rack/ crossbar
Powerplug/rear lights		13	-pin		-
Safety		Locks ca	e to carrier rrier to car em compatible		Locks bike to carrier Locks carrier to car –
Fulfils city crash norm		١		Yes	
Miscellaneous	Maximun	n weight per bike: 20 Tiltable for eas	UV-resistant plastic. Fits wheel width up to 5.6 cm		

Ski boxes

Thule Motion 800 – gloss black (also in gloss silver)



Thule Pacific 700 - silver grey



For those big snow holidays

Thule ski boxes have been custom-designed to exactly the right length, shape and capacity for securely carrying all your winter sports accessories.

Thule Motion 800

Dimensions: 205 cm L x 84 cm W x 45 cm H Internal volume: 460 litres Maximum content weight: 75 kg* Holds: 5-7 pairs of skis, 4-5 snowboards

Weight: 21 kg

Thule Pacific 700

Dimensions: $232 \text{ cm L} \times 70 \text{ cm W} \times 40 \text{ cm H}$ Internal volume: 420 litres

Maximum content weight: 50 kg* Holds: 6 pairs of skis, 4 snowboards

Weight: 15 kg

Features

- Opens from both sides for easy loading and unloading.
- High security multi-point central locking system.
- Grip-friendly key cannot be removed until all the locking points are closed.
- Fits the Toyota roof rack and Toyota crossbars on roof rails.
- Internal straps for securing the box contents.
- Made of colour-fast UV-resistant ABS plastic.

Ski & snowboard holders

Large ski and snowboard holder



Simply load and go

The holders install easily and lock securely so you can quickly load skis and snowboards whenever the inspiration takes you. They fit onto the Toyota roof rack and Toyota crossbars on roof rails.

Medium size holder





Large size holder





Features

- Weight: 3.2 kg medium, 4.2 kg large.
- Skis secured between soft rubber for grip and to prevent damage.
- Central locking system for maximum security.
- Push release for easy opening with gloved hands.
- Large holder slides to the car side for easy loading and unloading.

Luggage box

Thule Pacific 200 - silver grey



Just right for holidays

For jackets and dresses, shorts, shoes and playthings: a Thule luggage box is perfect to carry all you need for those big holidays and weekends away.

Thule Pacific 200

Dimensions: 175 cm L x 82 cm W x 45 cm H Internal volume: 410 litres Maximum content weight: 50 kg* Weight: 14 kg

Features

- Opens from both sides for convenient loading and unloading.
- High security multi-point central locking system.
- Grip-friendly key cannot be removed until all the locking points are closed.
- Fits the Toyota roof rack and Toyota crossbars on roof rails.
- Internal straps for securing the box contents.
- Made of colour-fast UV-resistant ABS plastic.

PRACTICAL

1. Dog guard and divider

Create a secure travel space for your dog. The optional divider splits the space so you can carry a dog and luggage or two dogs.

2. Reversible boot mat

The convenience of luxurious velour on one side and waterproof rubber on the other.

3. Corner protectors

Front and rear protection against scrapes.

4. Cargo manager

Slots into your car's boot floor rails to help secure cargo (Excel only).







5. Textile floor mats

Anthracite coloured textile floor mats in a choice of 2 weights offering protection for your car's cabin carpets. Non-slip safety fixings hold the driver's mat firmly in place.

6. Rubber floor mats

Extra strong mats to protect your car's carpets against mud, dirt and sand. The driver's mat has safety fixings to stop it slipping.



SPECIFICATIONS

ENVIRONMENTAL PERFORMANCE 1.6 Diesel (1.1 6-Speed Man		•		2.0 Diesel 6-Speed M	(143 DIN hp) lanual	1.8 Petrol (6-Speed M	147 DIN hp) anual		1.8 Petrol ((147 DIN hp)		
Wheel		16"	17"	18"	17"	18"	16"	17"	18"	16"	17"	18"
Fuel consumption												
Combined driving (mpg)	Saloon Touring Sports	67.3 67.3	67.3 67.3	62.8 62.8	62.8 61.4	58.9 58.9	47.1 46.3	47.1 45.6	43.5 43.5	47.9 47.1	46.3 47.1	44.1 44.1
Urban driving (mpg)	Saloon Touring Sports	55.4 55.4	55.4 55.4	53.3 53.3	49.6 49.6	47.9 47.9	34.9 34.9	34.9 34.0	33.2 33.2	35.3 35.3	34.9 34.0	33.6 33.6
Extra-urban driving (mpg)	Saloon Touring Sports	78.5 76.3	76.3 74.3	70.6 70.6	74.3 70.6	68.9 68.9	57.6 57.6	57.6 55.4	54.3 54.3	58.9 58.9	57.6 58.9	54.3 54.3
Recommended fuel grade		3		48 cetane higher	48 cetane diesel or 95 unleaded petrol or higher		jher	95 unleaded petrol or higher				
Carbon dioxide, CO ₂												
Combined driving (g/km)	Saloon Touring Sports	108 109	109 110	116 116	119 120	124 124	139 140	140 143	149 149	138 139	140 142	148 148
Urban driving (g/km)	Saloon Touring Sports	131 131	131 131	138 138	148 148	153 153	187 188	189 191	196 196	185 185	187 194	195 195
Extra-urban driving (g/km)	Saloon Touring Sports	95 97	97 99	103 103	102 104	107 107	112 113	112 116	121 121	111 112	114 112	122 122
Exhaust emissions												
Euro class		Euro 6			Euro 6		Euro 6	Euro 6		Euro 6		
Carbon Monoxide, CO (mg/km)		235.1			193.1		374.9			263.6		
Hydrocarbons, THC (mg/km)		-			_		36.1			44.0		
Hydrocarbons, NMHC (mg/km)		-			_		32.4			40.2		
Nitrogen Oxides, NOx (mg/km)		18.6			23.9		9.6			13.2		
Hydrocarbons, THC & Nitrogen Oxides, NOx (mg/km)		42.6			43.9		-			_		
Particulates, PM (mg/km)		0.4			1.0		-			-		
dB(A)		70			72		71			72		

Quoted mpg & CO₂ figures: All mpg and CO₂ emissions figures stated in this brochure are sourced from official EU-regulated tests. These are provided for comparability purposes and may not reflect your actual driving experience. For further information please see the back cover of this brochure.

ENGINES		1.6 Diesel (112 DIN hp) 6-Speed Manual	2.0 Diesel 6-Speed N	(143 DIN hp) tanual	1.8 Petrol (147 DIN hp) 6-Speed Manual	1.8 Petrol (147 DIN hp) Automatic
Engine type		1WW	2WW		2ZR-FAE	2ZR-FAE
Available with		Active, Business Edition, Business Edition Plus	Business E Plus, Excel	dition, Business Edition	Active, Business Edition, Business Edition Plus, Excel	Active, Business Edition, Business Edition Plus, Excel
No. of cylinders & arrangement		4, in line	4, in line		4, in line	4, in line
Valve mechanism		16-valve DOHC, chain drive with Hydraulic Valve Clearance Compensation (HVCC)			DOHC 16-valve Valvematic	DOHC 16-valve Valvematic
Fuel system		Common rail	Common r	ail	Electronic Fuel Injection	Electronic Fuel Injection
Displacement (cm³)		1598	1995		1798	1798
Bore x stroke (mm)		78.0 x 83.6	84.0 x 90.0)	80.5 x 88.3	80.5 x 88.3
Compression ratio		16.5:1	16.5:1		10.7:1	10.7:1
Maximum power output (kw/rpm	n)	112 DIN hp (82/4000)	143 DIN hp (105/4000)		147 DIN hp (108/6400)	147 DIN hp (108/6400)
Maximum torque (Nm/rpm)		270/2250	320/2250		180/4000	180/4000
Fuel tank capacity (I)		60	60		60	60
PERFORMANCE		1.6 Diesel (112 DIN hp) 6-Speed Manual	2.0 Diesel 6-Speed M	(143 DIN hp) Ianual	1.8 Petrol (147 DIN hp) 6-Speed Manual	1.8 Petrol (147 DIN hp) Automatic
Maximum speed (mph)		115	124		124	124
0–62 mph (secs)	Saloon Touring Sports	11.4 11.7	9.5 9.8		9.4 9.7	10.4 10.7
Drag coefficient	Saloon Touring Sports	0.28 0.29	0.28 0.29		0.28 0.29	0.28 0.29
BRAKES				SUSPENSION		
Front		Ventilated disc		Front		MacPherson strut
Rear		Solid disc	Rear			Double wishbone

SPECIFICATIONS













1480 mm

DIMENSIONS		Length	Width	Height
Exterior dimensions				
Overall (mm)	Saloon/Touring Sports	4750/4820	1810/1810	1480/1480
Front tread (mm)			1550	
Rear tread (mm)			1540	
Front overhang (mm)			980	
Rear overhang (mm)	Saloon/Touring Sports		1030/1100	
Wheelbase (mm)			2700	
Interior dimensions overall (mm)		1959*	1508	1180 [§]
Luggage compartment overall (mm)	Saloon/Touring Sports	960*/1105*	1470/1550	530\$/765\$
VDA luggage capacity, rear seat up (litres)	Saloon/Touring Sports		509/543	
VDA luggage capacity, rear seat down (litres)	Saloon/Touring Sports		-/1609	

WEIGHTS		1.6 Diesel (112 DIN hp) 6-Speed Manual	2.0 Diesel (143 DIN hp) 6-Speed Manual	1.8 Petrol (147 DIN hp) 6-Speed Manual	1.8 Petrol (147 DIN hp) Automatic
Gross vehicle weight (kg)	Saloon	2040	2100	2000	2020
	Touring Sports	2040	2100	2000	2020
Kerb weight (kg)	Saloon	1430–1490	1460-1550	1360-1440	1380-1460
	Touring Sports	1430–1505	1490-1610	1390-1510	1410-1530
Payload (kg)	Saloon	550-610	550-640	560-640	560-640
	Touring Sports	535-610	490-610	490-610	490-610
Towing capacity (kg)	with brakes	1600	1800	1500	1600
	without brakes	500	500	500	500

TYRES AND WHEELS	Active	Business Edition	Design	Business Edition Plus	Excel
16" steel wheels	•	-	-	-	-
17" alloy wheels	-	•	-	-	_
17" machined-face alloy wheels	-	-	-	•	_
18" alloy wheels	-	-	•	-	•
Space-saver spare wheel	•	•	•	•	•
Tyre repair kit	-	-	••	_	•**

^{● =} Standard panoramic roof.

^{– =} Not available

^{*} Rear seat folded down. ** Tyre repair kit standard on Excel Touring Sports.

[§] Deck board removed.

[°] Tyre repair kit standard on Design Touring Sports 2.0 Diesel with optional Toyota Skyview®

EQUIPMENT

EXTERIOR	Active	Business Edition	Design	Business Edition Plus	Excel
Rear privacy glass	-	-	•	•	•
Power-retractable door mirrors	-	•	•	•	•
Power-adjustable and heated door mirrors	•	•	•	•	•
Turning signal integrated in door mirrors	•	•	•	•	•
Rain-sensing wipers	-	•	•	•	•
Glass-integrated antenna (Saloon only)	•	•	•	•	•
Roof aerial (Touring Sports only)	•	•	•	•	•
Toyota Skyview® panoramic roof (Touring Sports only)	-	-	-	-	•
Piano black upper front grille	•	•	•	•	•
Chrome insert on upper front grille	•	•	•	•	•
Piano black insert on licence plate	•	•	•	•	•
Body-coloured front bumper, door handles and mirrors	•	•	•	•	•
Chrome window frames	•	•	•	•	•
Rear spoiler (Touring Sports only)	-	-	-	•	•
Body-coloured rear bumper	•	•	•	•	•
Single exhaust pipe	•	•	•	•	•
COMFORT AND CONVENIENCE	Active	Business Edition	Design	Business Edition Plus	Excel
3-spoke leather steering wheel, manual tilt and telescopic	•	•	•	•	•
Leather gear shift knob	•	•	•	•	•
Paddle shifts (1.81 petrol automatic only)	•	•	•	•	•
Manual air conditioning	•	-	-	-	-
Automatic air conditioning	-	•	•	•	•
Front power windows	•	•	•	•	•
Rear power windows	-	•	•	•	•
Automatic dimming rear-view mirror	•	•	•	•	•

COMFORT AND CONVENIENCE	Active	Business Edition	Design	Business Edition Plus	Excel
Sliding armrest on front console box	•	•	•	•	•
Fabric front and rear armrest	•	•	-	-	-
Leather front and rear armrest	-	-	•	•	•
Driver's, front and rear passenger personal lamps	•	•	•	•	•
Illuminated entry system with door courtesy lamp	•	•	•	•	•
Driver's and passenger sun visor with lamp and mirror	•	•	•	•	•
Black centre console	•	•	•	•	•
Chrome gear shift surround on centre console	•	•	•	•	•
Satin chrome gear shift surround on centre console	•	•	•	•	•
Lunar Grey stitching on front console box	-	•	•	•	•
Satin chrome insert on front cup holders	•	•	•	•	•
Soft-touch texture on upper dashboard	•	•	•	•	•
Satin chrome centre air vent surrounds	•	•	•	•	•
Fabric door trim	•	-	-	-	-
Partial leather door trim	-	-	•	•	•
Lunar Grey stitching on front and rear door armrests	-	•	•	•	•
Satin chrome interior door handles	•	•	•	•	•
Smart entry key & engine push-button start system	-	-	-	•	•
Boot door release with key	•	•	•	•	•
Remote door locks	•	•	•	•	•
Speed-detecting automatic door locks	•	•	•	•	•
Cruise control	•	•	•	•	•
Adjustable speed limiter	•	•	•	•	•
Hill-start assist	•	•	•	•	•
Electronic parking brake	•	•	•	•	•
Gear shift indicator	•	•	•	•	•

^{● =} Standard ○ = Optional

^{- =} Not available

EQUIPMENT

SAFETY	Active	Business Edition	Design	Business Edition Plus	Excel
Anti-lock Braking System (ABS)	•	•	•	•	•
Vehicle Stability Control Plus (VSC+)	•	•	•	•	•
Brake Assist (BA)	•	•	•	•	•
Emergency Brake-light Signal (EBS)	•	•	•	•	•
Traction Control (TRC)	•	•	•	•	•
Tyre Pressure Warning System (TPWS)	•	•	•	•	•
Front and rear seat belt reminder	•	•	•	•	•
Pre-tensioners and force limiters	•	•	•	•	•
Supplemental Restraint System (SRS) airbags – 7 airbags	•	•	•	•	•
Front passenger airbag on/off switch	•	•	•	•	•
ISOFIX seat fixing	•	•	•	•	•
Driver's & front passenger Whiplash Injury Lessening (WIL) seats	•	•	•	•	•
Euro NCAP safety rating – 5 stars	•	•	•	•	•
Toyota Safety Sense					
Forward collision warning	•	•	•	•	•
Autonomous emergency braking	•	•	•	•	•
Pre-collision brake assist	•	•	•	•	•
Lane departure alert	-	•	•	•	•
Road sign assist	-	•	•	•	•
Automatic high beam	-	•	•	•	•

SECURITY	Active	Business Edition	Design	Business Edition Plus	Excel
Alarm and immobiliser	•	•	•	•	•
SEATS	Active	Business Edition	Design	Business Edition Plus	Excel
Black and grey cloth seat	•	-	-	-	-
Dark grey cloth seats with Lunar Grey Alcantara® inserts	-	•	-	-	-
Dark grey leather seats with Lunar Grey Alcantara® inserts	-	-	•	•	-
Dark grey leather seats	-	-	-	-	•
Power lumbar support	-	•	•	•	•
Heated front seats	-	-	-	-	•
Manually height-adjustable driver's seat	•	•	•	•	-
Electronically adjustable driver's seat with memory function	-	-	-	-	•
Electronically adjustable passenger seat	-	-	-	-	•
60:40 split-folding (2nd row) rear seats	•	•	•	•	•
STORAGE	Active	Business Edition	Design	Business Edition Plus	Excel
Front console box	•	•	•	•	•
Front and rear door pockets	•	•	•	•	•
Front and rear cup holders	•	•	•	•	•
Rear passenger coat hooks (2)	•	•	•	•	•
● = Standard ○ = Optional − = Not available					

EQUIPMENT

PARKING	Active	Business Edition	Design	Business Edition Plus	Excel
Reversing camera (with static guide lines)	-	•	•	•	•
Front and rear parking sensors	0	0	0	0	0
LIGHTS	Active	Business Edition	Design	Business Edition Plus	Excel
Dusk-sensing headlights	-	•	•	•	•
Follow-me-home headlights	•	•	•	•	•
Headlight cut-off reminder	•	•	•	•	•
Automatic high beam	-	•	•	•	•
Manual headlamp levelling	•	•	•	-	-
Automatic headlamp levelling	-	-	-	•	•
Front fog lamps	-	•	•	_	-
Front fog lamps with cornering function	-	-	-	•	•
LED daytime running lights (spot type)	•	•	•	_	-
LED day time running lights with LED light guide	-	_	-	•	•
Halogen headlamps	•	•	•	_	-
LED headlamps	-	-	-	•	•
Adaptive front lighting system with active cornering	-	-	-	_	•
LED rear lights with LED light guide	•	•	•	•	•
AUDIO, NAVIGATION AND COMMUNICATION	Active	Business Edition	Design	Business Edition Plus	Excel
Bluetooth® phone connectivity and music streaming	•	•	•	•	•
USB/iPod®/AUX connectivity	•	•	•	•	•
CD player with WMA and MP3	•	_	-	_	-

AUDIO, NAVIGATION AND COMMUNICATION	Active	Business Edition	Design	Business Edition Plus	Excel
AM/FM radio	•	•	•	•	•
DAB radio	-	•	•	•	•
8" multimedia touchscreen	-	•	•	•	•
Toyota Touch® 2 with Go navigation system	-	•	•	•	•
Enhanced multimedia functionality including voice recognition, text-to-speech and 3D mapping	_	-	-	_	•
6 speakers	•	•	•	•	-
10 speakers	-	-	-	-	•
Monochrome TFT driver's information screen	•	-	-	-	-
4.2" colour TFT driver's information screen	-	•	•	•	•
Front 12V power outlet	•	•	•	•	•

OPTIONS	Active	Business Edition	Design	Business Edition Plus	Excel
Metallic paint	0	0	0	0	0
Pearlescent paint	0	0	0	0	0
Protection Pack	0	0	0	0	0
Chrome Pack	0	0	0	0	0
Parking Pack (front and rear parking sensors)	0	0	0	0	0
Towing Packs	0	0	0	0	0
Integrated Entertainment Packs	0	0	0	0	0

• = Standard \circ = Optional - = Not available

OWNING YOUR AVENSIS

Servicing your Toyota

Toyota Fixed Price Servicing means you will be sure to know the cost of your service up front. Expertly trained technicians using only genuine Toyota parts will carry out your service at one of over 200 Authorised Toyota Service Centres. The technicians will advise you on the correct service for your car based on the car's age, mileage and service history.

For more information visit toyota.co.uk/service

Service Plans

Inflation-proof pricing with a monthly or one-off payment plan means one less thing to worry about. With Toyota Service Plans the price you're quoted is guaranteed for the duration of your plan. The service, parts and labour are all paid for either in monthly instalments or as a one-off payment at the beginning of your plan.

For more information visit toyota.co.uk/service

Toyota Fixed Price Repairs using Genuine Parts

We offer fixed prices on a number of repair items for your Toyota giving you peace of mind when it comes to managing costs. Also don't forget we only use genuine Toyota parts, all of which come with at least 12 months' warranty (some even offer unlimited mileage warranties); and your car will always be dealt with by a trained Toyota technician.

For more information visit toyota.co.uk/repairs

My Toyota

Whether you're a long-term owner or have recently taken delivery of a new Toyota, there are lots of reasons to join **My Toyota**. Packed with time-saving and convenient features, **My Toyota** ensures everything you need to manage your vehicle ownership is in one place. You'll also gain access to **My Rewards** where you can enjoy great offers and discounts from big brands on everything from family days out to pampering as well as everyday deals.

For more information visit toyota.co.uk/mytoyota or download the **My Toyota** Europe app* now available on iTunes and Android.





Toyota Accessories

Toyota accessories are designed and manufactured with the same care, quality and attention to detail as Toyota vehicles. Tailor-made for your Toyota, they fit perfectly and add a personal touch of style, comfort and practicality. Also, because they've been tested under the most severe conditions, you can have complete confidence in their reliability and durability. To add to the reassurance, every genuine Toyota accessory has a 5-year warranty when purchased together with the vehicle.

For more information visit toyota.co.uk/accessories

Toyota Roadside Assistance

When you buy a Toyota you will automatically receive 12 months' AA Roadside Assistance in the UK and Europe, free of charge. After the first year the cost of Toyota Roadside Assistance is £7 per month if paid by monthly Direct Debit, £72 per annum if paid by annual Direct Debit, and £76 per annum when paid by all other payment methods.

For full terms and conditions please visit toyota.co.uk/roadsideterms

5-Year Toyota Warranty

Every new Toyota comes with a 5-year/100,000-mile (whichever comes first) manufacturer's warranty, covering you against the unlikely event of a manufacturing defect causing a mechanical fault.

For full details, please ask your official Toyota Centre or visit toyota.co.uk/5yearwarranty

Corrosion Cover

The 12-year unlimited mileage cover protects against rust perforation affecting sheet metal body panels as a result of a manufacturing fault. This warranty can also be transferred to any future owner throughout the 12-year period.

Rust and Paint Cover

The 3-year unlimited mileage cover protects against defects and surface rust as a result of a manufacturing fault.

^{*} Features on desktop and app vary.

[§] Prices correct at time of going to print.

Toyota Business Plus

Designed to support business operators and company vehicle drivers, Toyota Business Plus is our promise to help you procure, manage and upgrade your fleet quickly, efficiently and cost-effectively. Business Plus unites our passenger car and commercial vehicle ranges, with tailored services, ensuring fleet managers can keep their company car drivers happy and business costs down.

Our specialist Business Centres promise you sameday access to a business manager or dedicated sales executive. With business offers and interactive wholelife cost modelling tools which consider emissions, fuel economy, servicing, insurance and residual value data, our advisers can accurately compare tax costs against any competitor. Whenever servicing is due, we can offer fixed-price servicing, free local vehicle collection and delivery (with wash and vac), plus a guaranteed booking within 3 days.

Special offers, fixed-price fleet servicing, specialist fleet insurance, business daily hire, Toyota Fleet Financial Services, extended test drives and a dedicated Business Centre Network are just some of the services business customers can expect from Toyota Business Plus.

For more information visit toyota.co.uk/businesscustomers

Toyota<mark>Business</mark> Plus

Toyota Extended Warranty

You have the choice of either the low-user option that restricts you to 15,000 miles per year or 12 months whichever comes first or the 12-month unlimited mileage cover. You also have a choice between 12 and 24 months' cover (subject to vehicle eligibility). The 24-month option will show a saving over two 12-month Toyota Extended Warranty policies and is available with the low-user option at 30,000 miles or 24 months whichever comes first.

The Toyota Extended Warranty can be renewed until the vehicle is 12 years old with less than 100,000 miles at point of sale, and if a part covered by the Toyota Extended Warranty suffers electrical or mechanical failure at any time during the term, Toyota is committed to fixing it. You don't pay for replacement parts or labour.

For more information visit toyota.co.uk/ extendedwarranty

Toyota Motor Insurance

Toyota Motor Insurance is available for Toyota owners at competitive premiums. To obtain details of the benefits included and to arrange a quotation, please contact your local Toyota Centre or call 0800 350 500.

Flexible Finance from Toyota Financial Services

All our plans offer easy budgeting and peace of mind and **AccessToyota** brings these benefits together in one flexible package.

Toyota Financial Services, Great Burgh, Burgh Heath, Epsom, Surrey, KT18 5UZ.

Finance subject to status to over 18s only. Indemnities may be required. Terms and conditions apply.

TFS is authorised and regulated by the Financial Conduct Authority.











AVENSIS. PART OF THE FAMILY.

www.toyota.co.uk/avensis



To continue your experience scan this QR code.

While every effort is made to reproduce accurate information, we reserve the right to change specifications, equipment and availability without prior notice. This brochure cannot be regarded as infallible (some of the vehicles shown may not be to exact UK specification), and as such does not constitute an offer for sale of any particular vehicle or specification. For the latest specification and availability, we ask that you contact your local Toyota Centre.

Quoted mpg & CO₂ figures: All mpg and CO₂ emissions figures quoted in this brochure are sourced from official EU-regulated test results. These are provided for comparability purposes only and may not reflect your actual driving experience. Fuel consumption varies significantly depending on a number of factors, including driving style, conditions, speed and vehicle weight. In order to allow consumers to compare and make an informed choice between one vehicle and another, there is a European Commission standard (93/116/EC and 692/2008) to measure fuel consumption. This common standard must be adhered to by all manufacturers selling motor vehicles in the EU and is the basis for fuel consumption figures published by each manufacturer. For further information please visit www.dft.gov.uk/vca/fcb/fags-fuel-consumptio.asp or speak to your local Toyota Centre.

The use of the term 'Toyota Accessories' should not be taken to imply that the products on the accessory pages are actually manufactured by the Toyota Motor Corporation or Toyota (GB) PLC. Toyota (GB) PLC is continually updating and changing specifications of accessories and reserves the right to do so at any time without prior notice.

© 2017 by Toyota Motor Europe NV/SA ('TME'). No part of this publication may in any way be reproduced without the prior written approval of Toyota (GB) PLC.



