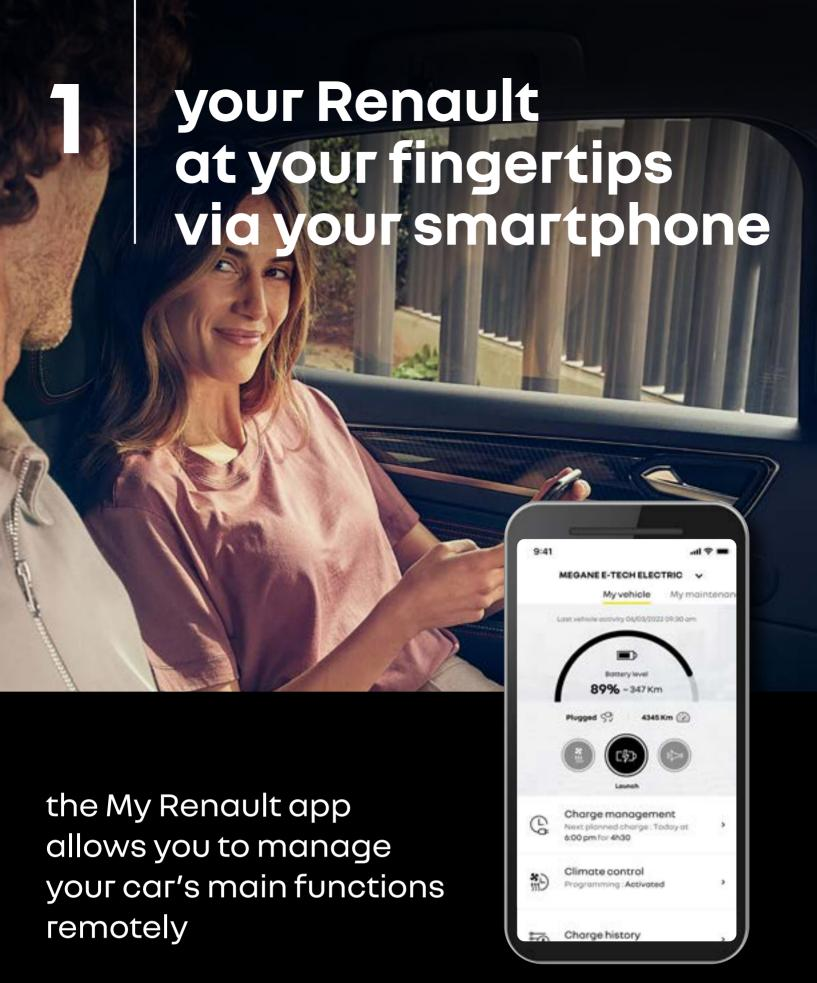


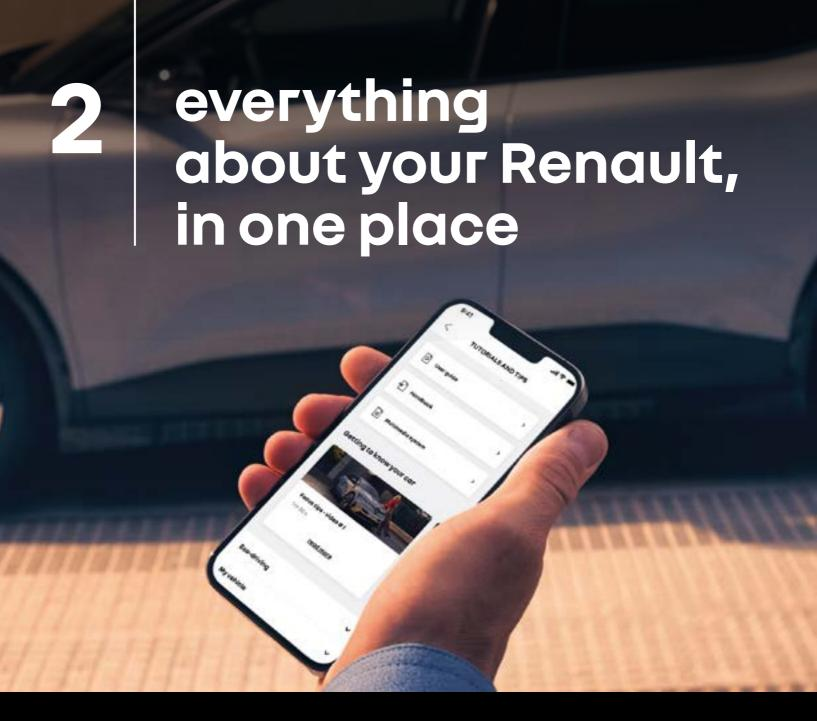
My Renault app is the best way to have your Renault always at your fingertips. Take a quick look at what this app can do for you!











any questions about using your vehicle? It's all here in the app!



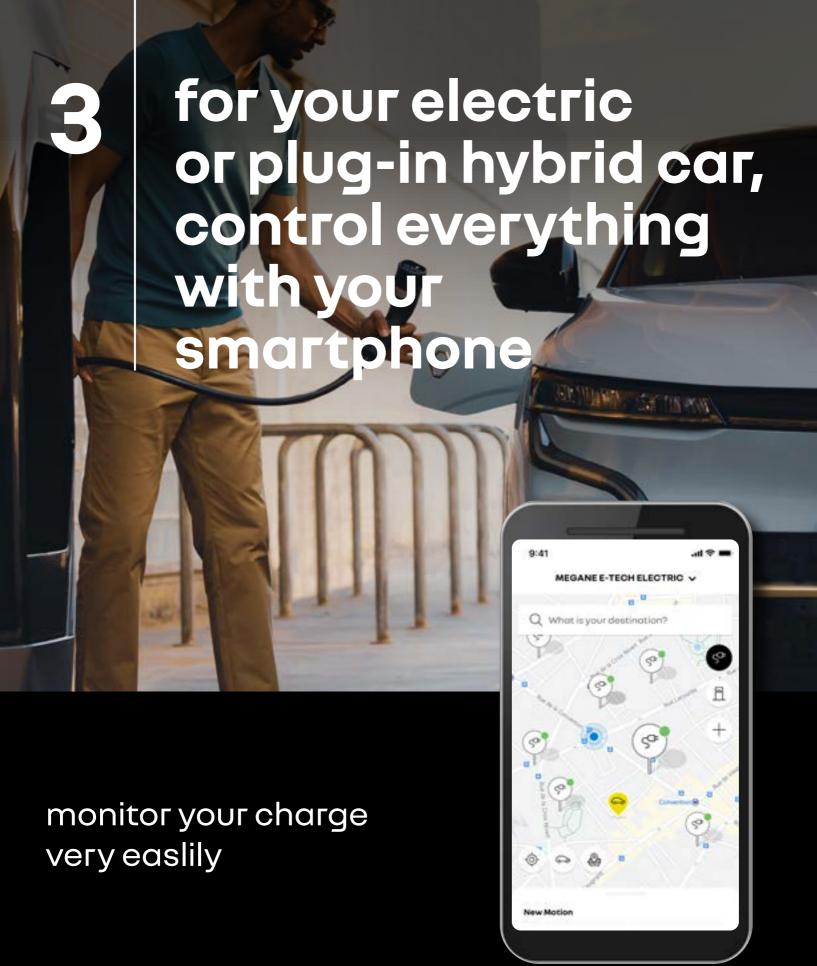
discover all your vehicle's functions with video tutorials and vehicle documentation

find out all the characteristics and different contracts applicable to your Renault

contact our experts

^ coming soon

download the app





check the progress of your charge and your range



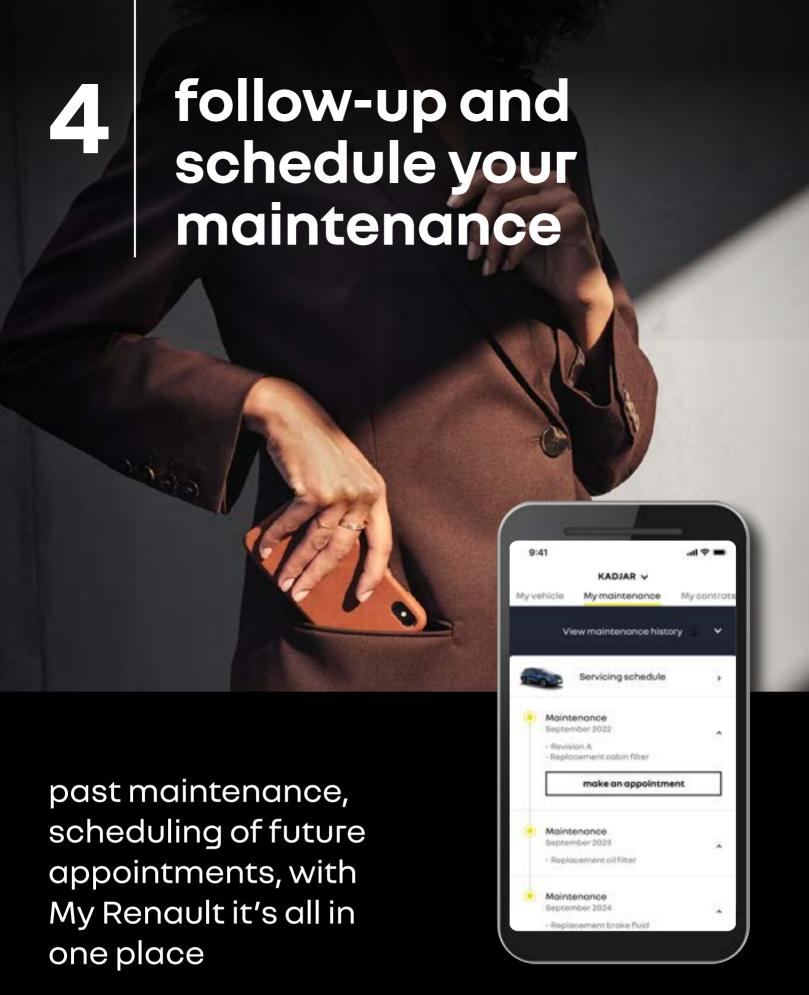
remotely programme and manage your charge



easily charge your vehicle and access a network of charging stations across Europe, thanks to Mobilize charge pass



locate the nearest charging station or plan your electric journey









download the app



#### and just like that, you'll have the My Renault app

Follow 3 steps to download the app.

#1
go to your App Store or Playstore





#2
download the My Renault app

#3
create your account by following the on-screen instructions

next connect your app to you car....



# My Renault: the link between you, your Renault and your smartphone to get the most out of your Renault and

manage your vehicle at your fingertips wherever you are, nothing could be simpler and more efficient.

connect your Renault to your application

now.

### with easy link #1

my vehicle is equipped

### and register your vehicle press "add my vehicle" and enter the car identification number (VIN) or license plate to register it

open My Renault application

#2
connect your vehicle

2 you can now start the procedure with the My Renault App. Press "synchronisation"

appears

#1

#Z

stay in your car with engine off

with the My Renault app

- then "pair my Renault" and "start"

  3 start your engine and accept data sharing on the multimedia system window that
- 4 press "request a code" in My Renault app
- 6 enter the code in the App window on your phone and press "Let's get started"

a 6 digits code will be displayed

on your vehicle multimedia screen

my vehicle is equipped with openR link

## open My Renault application and create your account by following the on-screen instructions

create your Google account

in two steps. If you don't have

a Google account yet:

1 click on this link:
www.google.com/accounts

2 click on "create an account" and follow

the instructions on the screen (if you

already have a Google account, click

on "sign in" and enter your login details)

#3
take advantage of the free
ORANGE 3GB\* format in two steps

1 click on this link:

 https://internetonthemove.orange-business.com/renault/

 2 create your ORANGE account and,

as soon as you receive your registration

certificate, complete your profile with

number)

are trademarks of Google LLC.

your VIN number (vehicle identification

congratulations,
with My Renault,
you're now ready to get

\* valid for 6 months. Google, Google Assistant, Google Play and Google Maps

