


# THERE'S DESIGN AND THEN THERE'S STYLE

### A POWERFUL DESIGN STATEMENT WITH TRUE SUV CHARACTER.

The RAV4 is an SUV that was built to be driven – and designed for those who choose to stand out. Pairing the robust looks of a fully fledged SUV with sharp, dynamic styling which displays a sleek, urban edge. Powerful with a real road presence, the strong body draws the eye from the elegant front LED headlights, along the bold profile silhouette and through to the unique LED tail lights – producing a look that is individual and refined. The rugged SUV stance proves it looks and acts the part, while being completely at home in the city.







### THERE'S HYBRID AND THEN THERE'S TOYOTA HYBRID

#### THE HYBRID SUV DESIGNED FOR EVERY ROAD AND EVERY CITY.

The RAV4's powerful 2.5-litre Petrol Hybrid powertrain delivers outstanding performance without compromise. It gives you confidence in every driving situation, from the motorway to the city and challenging road conditions. Thanks to its self-charging hybrid powertrain, you'll also enjoy exceptional range - giving you the benefits of electric power, such as a quiet drive and greater efficiency, without inconvenience.

With the RAV4, you can glide through the city, embrace the open road and leave compromise behind.





### THERE'S CONTROL AND THEN THERE'S CONFIDENCE

### THE RAV4 DRIVES LIKE NO OTHER SUV BECAUSE IT'S BUILT LIKE NO OTHER SUV.

The RAV4 represents an uncompromising balance of space, ride comfort, power and all-road capability. The innovative TNGA\* platform has enabled Toyota's engineers to reduce the car's weight, lower its centre of gravity and increase both chassis rigidity and driver visibility. Together, these changes make the RAV4 easier to handle and seriously fun to drive. The platform has also given the designers more freedom to create a stylish car, with more room throughout for both passengers and luggage.

The result is a supremely capable SUV in which you can go anywhere in safety and style – and one you will just love to drive.

<sup>\*</sup> Toyota New Global Architecture.





### 2.5 PETROL HYBRID (218 HP) Petrol Hybrid FWD Power 218 DIN hp Fuel consumption\* 47.9-50.4 mpg CO2 emissions\* 126-132 g/km Acceleration 0-62 mph 8.4 seconds Available on Icon, Design, Excel & Dynamic grades 2.5 PETROL HYBRID (222 HP) Petrol Hybrid AWD-i Power 222 DIN hp Fuel consumption\* 47.9-48.7 mpa CO2 emissions\* 131-134 g/km Acceleration 0-62 mph 8.1 seconds Available on Design, Excel, Dynamic and Adventure grades

# THERE'S POTENTIAL AND THEN THERE'S **POWER**

#### A BI FND OF PERFORMANCE AND FFFICIENCY.

The RAV4 reasserts its position at the forefront of the SUV market with the groundbreaking 2.5-litre Petrol Hybrid powertrain. Available with the intelligent all-wheel drive (AWD-i) system, the RAV4 delivers an impressive performance both on- and off-road. With the ability to adapt to changing driving conditions automatically, you'll have all the traction you need, whenever you need it in adverse road conditions.

**Quoted mpg and CO<sub>2</sub>**: Figures are provided for comparative purposes; only compare fuel consumption and CO<sub>2</sub> figures with other cars tested to the same technical procedures. These figures may not reflect real-life driving results.

For full details please contact your local Toyota Centre.

CO<sub>2</sub> figures (and hence car tax and recommended 'on the road' prices) are subject to change for new vehicles registered after 6 April 2020 due to a change in the official method of calculation. Consult your local Toyota Centre for further information.

\* Combined cycle.

#### **Drive Mode Select**

The AWD-i system will keep you moving and in control in challenging road conditions, whilst the Trail Switch is available when more traction is required.





### THERE'S SAFETY AND THEN THERE'S PEACE OF MIND

INTELLIGENCE THAT IMPROVES SAFFTY FOR **FVFRYONF - INSIDE AND OUTSIDE THE CAR.** 

The RAV4 includes a wide range of advanced safety features to help you drive with more confidence. Toyota Safety Sense has been enhanced with even more intelligent features, which means the car can now do even more to help you. It includes assistive functions such as Pre-Collision Detection that can see cyclists as well as other vehicles, Night-time Pedestrian Detection, Full-range Adaptive Cruise Control and Lane Trace Assist. Rest assured, however, that you'll always be in control.

Toyota Safety Sense is standard across every RAV4 model. Because your safety is essential - never just an option.



Pre-Collision System with Cyclist Detection



Pre-Collision System with Day and Night- Cruise time Pedestrian Control Detection



Full-range Adaptive



Intelligent Adaptive Cruise Control



Lane Trace Assist



**AVAS** (Acoustic Vehicle Approach System)

ALL ACTIVE SAFETY TECHNOLOGIES are intended to be back-up systems only and are not a substitute for safe and attentive driving. The functionality of these systems may be impacted by driving conditions. Further information is available from your local Toyota Centre.






### THERE'S DISTINCT AND THEN THERE'S REFINED

### A SUPERIOR CABIN, FINISHED WITH A REMARKABLE SENSORY QUALITY.

The RAV4's interior is built around a wide centre console and contemporary new instrument panel. Simplicity meets high technology in seamless style, as the robust exterior design is met with the thoughtful arrangement of the interior.

Innovative features work with the cabin's clean lines in an environment of true refinement, focusing around the 8" multimedia touch screen. RAV4 is designed to deliver a sensory experience – and to enhance your every journey.

### THERE'S SUFFICIENT AND THEN THERE'S SUBSTANTIAL



An electrically operated, panoramic glass roof floods the car with light, making the most of the welcoming interior space.

Model shown is Dynamic with optional Toyota Skyview® panoramic roof.

### A TRULY COMFORTABLE RIDE FOR DRIVERS AND PASSENGERS ALIKE.

The RAV4 combines great visibility and a high driving position with the comfort of a truly impressive and spacious interior, offering a relaxing and practical environment. With comfort and versatility in mind, the new-look cabin offers a number of seating variations and plenty of storage. Folding rear seats also allow you to create even more space when required.





THERE'S CLEVER AND THEN THERE'S CONNECTED

### TECHNOLOGY DESIGNED AROUND YOUR NEEDS.

MyT is a set of connected services for your car, designed to make your life easier. Offering a suite of services, the MyT App allows you to link up and stay in contact with your Toyota.

MyT connected services provide you with real-time updates, such as speed camera warnings, journey planning and online service booking.

In addition, you also have access to Hybrid Coaching which helps you optimise your EV driving and improve fuel efficiency, ensuring you can get the most from your hybrid.











#### Driving Data

Record and review all your driving data, including your average speed.





#### Find My Car

Find My Car tells you exactly where your car is – so you will always know where you parked.





#### Send To Car

Plan a journey from the comfort of your home – or anywhere. With MyT, you can send your destinations directly to your car's navigation system.





#### **Hybrid Coaching**

The Hybrid Coaching feature provides analytics on your driving style, together with useful feedback that can help increase your EV driving ratio and improve fuel efficiency, so you can get the most from your Hybrid.



#### Last Mile Guidance

This service transfers data from the satnav system to your phone, for journeys that need to be completed on foot.



#### Service Reminders

With advance maintenance reminders based on your car's actual mileage, you'll never miss a service again.

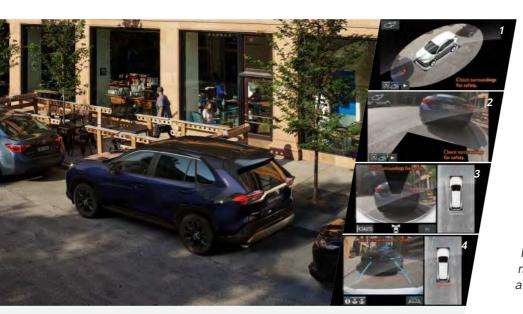


#### Real-time Navigation\*

Get more information from your satnav, like speed camera alerts, fuel information, parking locations and more, so you're always in control.

\* Only available with Toyota Touch® 2 with Go navigation system.

### THERE'S INTELLIGENT AND THEN THERE'S SMART



When reverse parking, the smart rear-view camera shows you when to turn the steering wheel. It also displays your path, based on the wheel's position.

Model shown is Dynamic.

#### 1. Circular view

- 2. See-through view
- 3. Wide front view and panoramic view
- 4. Wide rear view and panoramic view

### INNOVATIVE TECHNOLOGY DESIGNED AROUND YOUR NEEDS.

To make every journey more enjoyable, the RAV4 includes features like an optional 9-speaker JBL® audio system, for concert quality sound. Part of a suite of thoughtfully applied technology, it all comes together to make life easier, whatever the driving situation. For example, when you're manoeuvring in confined spaces, the optional 360° Panoramic View Monitor makes sure nothing lies beyond your line of sight. It's just one of the intelligent features that makes the RAV4 as easy to handle in the city as it is on the open road.



# THERE'S FUNCTIONAL AND THEN THERE'S **ACTIVE**

#### **ICON GRADE**

Your entry to the world of the RAV4, with a range of standard features.







#### androidauto

Apple CarPlay is compatible with iPhone 5 and above. Your phone needs to be connected via USB. Apple CarPlay is a trademark of Apple Inc.; Android Auto™ is a registered trademark of Google Inc.; smartphone integration is compatible with Apple CarPlay and Android Auto™.

#### Main features

- 17" light silver alloy wheels (5-spoke)
- Spare Wheel
- Toyota Safety Sense includes Pre-Collision System with Cyclist Detection, Day & Nighttime Pedestrian Detection, Full-range Adaptive Cruise Control, Intelligent Adaptive Cruise Control and Lane Trace Assist
- 8" touchscreen with Toyota Touch® 2 media system with smartphone integration, including Apple CarPlay and Android Auto™, 6 speakers, DAB & Bluetooth® connectivity
- Reversing camera
- Rear parking sensors
- Black roof rails
- Dual-zone automatic air conditioning
- Push-button start
- LED Fog lights & automatic headlights
- Black fabric seats
- Electronic parking brake
- Heated, auto-retractable door mirrors
- Illuminated window switches
- Rear privacy glass
- eCall emergency call system
- AVAS (Acoustic Vehicle Approach System)
- Grey roof lining

#### **Optional features**

- Essential Protection Pack
- Protection+ Pack
- Chrome Pack
- Towing solutions
- Side steps

#### Main features (additional to Icon)

- 18" dark silver alloy wheels (5-spoke)
- Toyota Touch® 2 with Go navigation
- Front parking sensorsSmart Entry with Motion Sensor Key
- Power back door

#### Optional features

- Essential Protection Pack
- Protection+ Pack
- Chrome Pack
- Towing solutions
- Side steps





# THERE'S USEFUL AND THEN THERE'S **ESSENTIAL**

#### **DESIGN GRADE**

It's the modern SUV that has all the essentials, alongside styling to set you apart.



# THERE'S EYE-CATCHING AND THEN THERE'S OUTSTANDING

#### **EXCEL GRADE**

For drivers who like to make an impression, the Excel grade represents an uncompromising statement.





# THERE'S ELEGANT AND THEN THERE'S EXCEPTIONAL

#### **DYNAMIC GRADE**

For those who insist on the very best, the supremely equipped Dynamic grade takes the RAV4's refinement to new heights.





#### Main features (additional to Design)

- 19" Matt Grey Alloy Wheel
- Dynamic sport, heated front seats and powersliding, height-adjustable driver seat with lumbar support and orange stitching
- Blind Spot Monitor (BSM)
- Rear Cross Traffic Alert (RCTA)
- Toyota Skyview® Panoramic Roof
- Tyre Repair Kit (TRK)
- Black Side Steps
- Puddle lights on door mirrors
- Unique front & rear bumpers
- Front & rear skid plates
- Wide wheel arches
- Fog light bezel

#### **Optional features**

- Essential Protection Pack
- Protection+ Pack
- Chrome Pack
- Towing solutions







# THERE ARE CHALLENGES AND THEN THERE ARE ADVENTURES

#### **RAV4 ADVENTURE GRADE**

With an all-new rugged design and powerful hybrid capability, Toyota RAV4 Adventure is built for the big outdoors. Drive through cites and beyond horizons into the unknown with the powerful hybrid AWD-i and live life to the full.



#### ICON, DESIGN, EXCEL AND ADVENTURE GRADE







070 White Pearl\*



1D6 Silver Blade§



1G3 Decuma Grey<sup>§</sup>

0



218 Galaxy Black<sup>§</sup>
0



3T3 Tokyo Red\*<sup>0</sup>



6X3 Urban Khaki⁰



8X8 Obsidian Blue§

DYNAMIC

2QJ White Pearl Bi-tone\*

# THERE'S NOTICEABLE AND THEN THERE'S UNMISSABLE

The RAV4 offers a wide range of exterior colours from the simplicity of Pure White to Obsidian Blue, and with Dynamic grade, you can contrast the gloss black roof with one of four body colours, to incredible effect.



2QY Silver Blade Bi-tone<sup>§</sup>



2QZ Decuma Grey
Bi-tone<sup>§</sup>



2RA Obsidian Blue Bi-tone<sup>§</sup>

<sup>\*</sup> Pearlescent paint. § Metallic paint.

<sup>&</sup>lt;sup>o</sup> Adventure Grade is only available in 1G3 Decuma Grey, 218 Galaxy Black, 3T3 Tokyo Red and 6X3 Urban Khaki.

# THERE'S STYLISH AND THEN THERE'S STUNNING

Choose from a line-up of stunning 17" to 19" alloy wheels – designed to complement your RAV4 perfectly.



17" light silver alloy wheels (5-spoke)
Standard on Icon



**18" dark silver alloy wheels (5-spoke)** Standard on Design



19" silver alloy wheels (10-spoke) Standard on Excel



19" glossy black alloy wheels (10-spoke) Standard on RAV4 Dynamic



19" matt grey alloy wheels (5-spoke) Standard on RAV4 Adventure

# OPTIONAL WHEELS



**18" glossy silver alloy wheels** Optional on Design



**18" glossy black alloy wheels** Optional on Design



**18" glossy black machinedface alloy wheels** Optional on Design

### THERE'S QUALITY AND THEN THERE'S TAILORED

A wide range of trim options includes fabric, leather-style and genuine leather available in three colours. Whichever you choose, comfort and style come as standard.





**Black fabric** Standard on Icon, Design



**Dynamic Sport seats with blue stitching** Standard on Dynamic



**Dynamic Sports seats with orange stitching** Standard on Adventure



**Black leather\*** Optional on Excel



**Beige leather\*** Optional on Excel



**Grey leather\***Optional on Excel

\* Seats and backs are 100% natural leather, other components are synthetic leather. No-cost option.

#### CHROME PACK



**Rear Lower Boot Garnish**The rear boot garnish adds a touch of style to the lower edge of your tailgate.

Chrome Side Sills
The chrome side sills add
a subtle extra touch of style.

#### SIDE STEPS



#### **ESSENTIAL PROTECTION PACK**

Offering your car greater protection both inside and out, the Essential Protection Pack will help you keep your car in showroom condition.



1. Front & Rear Mud Flaps



2. Rear Bumper Protection Plate

3. Boot Liner

#### **ESSENTIAL PROTECTION PACK**

#### 1. Front & Rear Mud Flaps

The design minimises water, mud and stones spraying onto your car's body.

#### 2. Rear Bumper Protection Plate

With a tough, good-looking polished steel finish to protect bumper paintwork when loading or unloading the boot.

#### 3. Boot Liner

Made of plastic with raised edges to be water- and mud-resistant.

#### PROTECTION+ PACK

The Protection+ Pack includes all the components of the Essential Protection Pack plus this component.



4. Rubber Floor Mats

PROTECTION+ PACK
4. Rubber Floor Mats

Images used are for illustrative purposes only.

# **TOWING**



Toyota tow bars are available with a fixed or detachable hook. Both provide a strong towing capability and will support the Toyota rear-mounted bicycle holder.

#### **Features**

- Towing capacity: FWD without brakes 750 kg, with brakes 800 kg. AWD-i - without brakes 750 kg, with brakes 1650 kg. (The tow bars are designed for your car's maximum towing capacity.)
- Supplied with a protective tow-ball cap bearing the Toyota logo.
- With the detachable tow bar, a smart plastic cover is supplied to place over the base when the hook is removed.
- On the detachable tow bar, the hook attaches or removes by means of a turning knob that also incorporates a security lock.

## Tow bar wiring harness



Safety for you and your car is at the heart of the Toyota tow bar wiring harness. Individually designed for each Toyota model, the harness seamlessly integrates your car's lights and signals with those on a towed trailer or rear bicycle holder.

#### **Features**

- The harness has independent circuitry and a fused module to eliminate the risk of overloading your car's existing electrical system.
- The fused module prevents a fault in the trailer's circuitry affecting your car's systems. For instance, your car's indicators will continue working even if those on the trailer fail.
- Toyota specialists designed the cable route to safely avoid contact with moving parts, heat, irregular surfaces and metal edges.
- There are no loose or hanging cables that could catch on road obstacles or interfere when loading or unloading the boot.
- Strategic reinforced cable protection guards against accidental damage and the consequent risks of lighting failure or fire caused by electrical shorting.
- Available with a 7- or 13-pin socket.

#### **Socket adapters**



If you have an existing trailer or rear bicycle holder, or perhaps you want to hire a trailer when you travel in another country, you may find that the plug socket is different to that on your new car. Such a problem is easily resolved! A Toyota socket adapter enables you to safely and securely connect your car's tow bar wiring harness to that of a trailer or bicycle holder even if the plugs don't match.

Toyota adapters are designed to provide a durable connection between different types of plug sockets. They are available in three versions:

- 7-pin (car) to 13-pin (trailer).
- 13-pin (car) to 7-pin (trailer).
- 13-pin (car) to 12N-12S double socket (trailer).

# TOYOTA CENTRE FIT PACKS

# ADVENTURE PACK









Cross Bars & Roof Box

DOG PACK



Dog Guard





Dog Guard Divider

**Boot Liner** 

#### Ski boxes

Thule Motion 800 – gloss black (also in gloss silver)





#### For those big snow holidays

Thule ski boxes have been custom-designed to exactly the right length, shape and capacity for securely carrying all your winter sports accessories.

#### **Thule Motion 800**

Dimensions: 205 cm L x 84 cm W x 45 cm H Internal volume: 460 litres Maximum content weight: 75 kg\* Holds: 5-7 pairs of skis, 4-5 snowboards

Weight: 21 kg

#### Thule Pacific 700

Dimensions: 232 cm L x 70 cm W x 40 cm H Internal volume: 420 litres Maximum content weight: 50 kg\* Holds: 6 pairs of skis, 4 snowboards

# Weight: 15 kg **Features**

- Opens from both sides for easy loading and unloading.
- High security multi-point central locking system.
- Grip-friendly key cannot be removed until all the locking points are closed.
- Fits the Toyota roof rack and Toyota crossbars on roof rails.
- Internal straps for securing the box contents.
- Made of colour-fast UV-resistant ABS plastic.

#### Ski & snowboard holders

Large ski & snowboard holder



#### Simply load and go

The holders install easily and lock securely so you can quickly load skis and snowboards whenever the inspiration takes you. They fit onto the Toyota roof rack and Toyota crossbars on roof rails

# Medium size holder





# Large size holder





#### Features

- Weight: 3.2 kg medium, 4.2 kg large.
- Skis secured between soft rubber for grip and to prevent damage.
- Central locking system for maximum security.
- Push release for easy opening with gloved hands.
- Large holder slides to the car side for easy loading and unloading.

#### Luggage box

Thule Pacific 200 - silver grey



#### Just right for holidays

For jackets and dresses, shorts, shoes and playthings: a Thule luggage box is perfect to carry all you need for those big holidays and weekends away.

#### Thule Pacific 200

Dimensions: 175 cm L x 82 cm W x 45 cm H

Internal volume: 410 litres Maximum content weight: 50 kg\*

Weight: 14 kg

#### **Features**

- Opens from both sides for convenient loading and unloading.
- High security multi-point central locking system.
- Grip-friendly key cannot be removed until all the locking points are closed.
- Fits the Toyota roof rack and Toyota crossbars on roof rails.
- Internal straps for securing the box contents.
- Made of colour-fast UV-resistant ABS plastic.

<sup>\*</sup> Maximum content weight is based on the RAV4's maximum roof load capacity.

# **SPECIFICATIONS**

**ENVIRONMENTAL PERFORMANCE** 

Petrol
2.5 Petrol Hybrid Automatic FWD

Petrol

## 2.5 Petrol Hybrid Automatic AWD-i

Fuel economy – combined max WLTP (mpg)	47.9–50.4	47.9–48.7
Fuel grade – recommended	91 or more (octane)	91 or more (octane)
Fuel tank capacity (l)	55	55
CO <sub>2</sub> (WLTP) combined (g/km)	126–132	131–134
Euro class	EURO 6 AG	EURO 6 DG
Carbon Monoxide, CO (mg/km)	155.4	169.2
Hydrocarbons, THC (mg/km)	25.0	17.3
Hydrocarbons, NMHC (mg/km)	21.4	14.3
Nitrogen Oxides, NOx (mg/km)	2.1	2.8
Sound Level Drive by (dB(A))	70	69

Quoted mpg and  $CO_2$ : Figures are provided for comparability purposes; only compare fuel consumption and  $CO_2$  figures with other cars tested to the same technical procedures. These figures may not reflect real-life driving results.

All vehicles are certified according to the World Harmonised Light Vehicle Test Procedure (WLTP). CO<sub>2</sub> figures (and hence car tax and recommended on the road' prices) may differ from information printed before 1 April 2020, due to a change in the official method of calculation. This date may change, please visit www.vehicle-certification-agency.gov.uk/fcb/wltp.asp for the latest information.

Please contact your local Toyota Centre for further information.

#### **ENGINE**

#### 2.5 Petrol Hybrid Automatic FWD

## 2.5 Petrol Hybrid Automatic AWD-i

Engine code	A25A-FXS	A25A-FXS
Number of cylinders	4, in line	4, in line
Valve mechanism	16-valve DOHC, VVT-iE (intake), VVT-i (exhaust)	16-valve DOHC, VVT-iE (intake), VVT-i (exhaust)
Fuel injection system	Fuel injection	Fuel injection
Displacement (cc)	2487	2487
Bore x stroke (mm x mm)	87.50 x 103.48	87.50 x 103.48
Compression ratio	14.0:1	14.0:1
Maximum output (kW@rpm)	160 / 163	160 / 163
Maximum output (DIN hp)	218	222

ENGINE	Petrol	Petrol				
ENGINE	2.5 Petrol Hybrid Automatic FWD	2.5 Petrol Hybrid Automatic AWD-i				
Maximum torque (Nm@rpm)	221 / 3600–5200	221 / 3600–5200				
Electric front motor: type	Permanent magnet synchronous motor	Permanent magnet synchronous motor				
Electric front motor: maximum output (kW)	48.0	48.0				
Electric front motor: maximum torque (Nm)	121.0	121.0				
Hybrid vehicle battery: type	Nickel metal hydrid	Nickel metal hydrid				
Hybrid vehicle battery: number of modules	34	34				
Hybrid vehicle battery: capacity Ah (hr)	6.5	6.5				
TRANSMISSION	2.5 Petrol Hybrid Automatic FWD	2.5 Petrol Hybrid Automatic AWD-i				
Transmission type	Automatic	Automatic				
PERFORMANCE	2.5 Petrol Hybrid Automatic FWD	2.5 Petrol Hybrid Automatic AWD-i				
Maximum speed (mph)	111	111				
Acceleration 0-62 mph (secs)	8.4	8.1				
Drag coefficient	0.32	0.32				
SUSPENSION	Sports Utility Vehicle					
Front	MacPherson strut					
Rear	Double wishbone	Double wishbone				
BRAKES	Sports Utility Vehicle					
Front	Ventilated disc, 2-cylinder					
Rear	Ventilated disc, 1-cylinder	Ventilated disc, 1-cylinder				

# **SPECIFICATIONS**

## **WEIGHTS & TOWING CAPACITY**

# Sports Utility Vehicle

Gross vehicle weight – total (kg)	2130* / 2215
Towing capacity with brakes (kg)	800* / 1650
Towing capacity without brakes (kg)	750

<sup>\*</sup> FWD.

# **INTERIOR DIMENSIONS & LOAD VOLUME**

# Sports Utility Vehicle

Number of seats	5
Luggage capacity, laden to roof (l)	733
Luggage capacity, rear seats down, laden to roof (l)	1690
Luggage capacity, 5-seat mode, laden to parcel shelf (l)	580
Luggage capacity, 2-seat mode, laden to parcel shelf (l)	1189
Interior length (mm)	1890
Interior width (mm)	1515
Interior height (mm)	1230
Boot capacity, length (mm)	1015
Boot capacity, max width (mm)	1499

# **EXTERIOR DIMENSIONS**

# **Sports Utility Vehicle**

Exterior length (mm)	4600
Exterior width (mm)	1855
Exterior height (mm)	1685
Front tread (mm)	1610
Rear tread (mm)	1640
Front overhang (mm)	925
Rear overhang (mm)	985
Wheelbase (mm)	2690

# STEERING

# **Sports Utility Vehicle**

Turning radius – tyre (m)	5.5

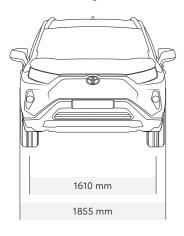
## OFF ROAD

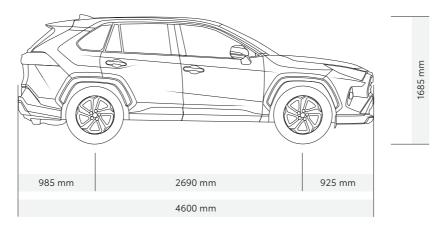
# Sports Utility Vehicle

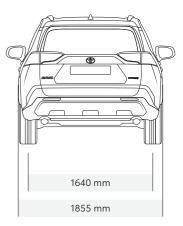
Min. running ground clearance (mm)	190
Departure angle (°)	20
Ramp break-over angle (°)	15.5
Limit angle of vehicle turnover (°)	52
Climbing angle (°)	18
Wading depth (mm)	500

ALLOY WHEELS	Icon	Design	Excel	Dynamic	Adventure
Spare Wheel	•	•	•	•	_
Tyre Repair Kit (TRK)	_	_	0*	0*	•
17" Light Silver Alloy wheels (5-spoke)	•	_	_	_	_
18" Dark Silver Alloy wheels (5-double-spoke)	_	•	_	_	_
19" Glossy Black Alloy wheels (10-spoke)	_	_	_	•	_
19" Matt Grey Alloy wheels (5-spoke)	_	_	_	_	•
19" Silver Alloy wheels (5-double-spoke)	_	_	•	_	_

<sup>\*</sup> Please note when the optional Toyota Skyview® Panoramic Roof or Premium Pack is taken on Excel and Dynamic grades, the spare wheel is replaced with a Tyre Repair Kit (TRK). The Adventure grade comes with a TRK as standard.







• = Standard

– = Not available

EXTERIOR COMFORT	Icon	Design	Excel	Dynamic	Adventure
Auto wipers	•	•	•	•	•
Power back door	_	•	•	•	•
Boot door release with Push-button	•	•	•	•	•
Power-adjustable door mirrors	•	•	•	•	•
Electric heated door mirrors	•	•	•	•	•
Puddle lights	_	_	•	•	•
Auto-retractable door mirrors	•	•	•	•	•
Auto headlights	•	•	•	•	•
Follow-me-home headlights	•	•	•	•	•
Remote door lock	•	•	•	•	•
Toyota Skyview® Panoramic roof	_	_	0*	0*	•
Smart Entry & Push-button start	_	•	•	•	•

<sup>\*</sup> Included as part of the optional Toyota Skyview® Panoramic roof & Premium Pack.

EXTERIOR STYLING	Icon	Design	Excel	Dynamic	Adventure
Black shark-fin antenna	_	_	_	•	_
Body-coloured shark-fin antenna	•	•	•	_	•
Body-coloured insert on boot door	_	_	_	_	•
Black front and rear bumpers	•	•	•	_	•
Gloss Black front and rear bumpers	_	_	_	•	_
Adventure Silver front under-run	_	_	_	_	•
Silver front under-run	•	•	•	•	_
Silver rear under-run	•	•	•	•	•
Body-coloured door mirrors	•	•	•	_	•
Gloss Black door mirrors	_	_	_	•	
Body-coloured door handles	•	•	•	•	•
Chrome insert on door handles	_	_	•	_	_

EXTERIOR STYLING	lcon	Design	Excel	Dynamic	Adventure
Gloss Black upper front grill	_	_	_	•	
Black upper front grille	_	_	_	_	•
Dark grey painted upper front grille	•	•	•	_	_
Adventure Upper front grille	_	_	_	_	•
LED Front and rear light guide	•	•	•	•	•
Body-coloured rear spoiler	•	•	•	_	•
Gloss Black rear spoiler	_	_	_	•	_
Gloss Black roof	_	_	_	•	_
Gloss Black wheel arch moulding	_	_	_	•	_
Privacy Glass	•	•	•	•	•

INTERIOR COMFORT	lcon	Design	Excel	Dynamic	Adventure
12v power outlet - Boot	•	•	•	•	•
12v power outlet - Front	•	•	•	•	•
Dual-zone automatic air conditioning	•	•	•	•	•
Assist grips - Front and rear	•	•	•	•	•
LED Boot light	•	•	•	•	•
LED Centre room light	•	•	•	•	•
Child safety door lock	•	•	•	•	•
Clean air filter	•	•	•	•	•
Speed-detecting automatic door lock	•	•	•	•	•
Central armrest	•	•	•	•	•
Heated driver & front passenger seats	_	_	•	•	•
Manually height-adjustable driver seat	•	•	_	_	_
Power-height-adjustable driver seat	_	_	•	•	•
Height-adjustable front passenger seat	_	_	•	_	_
Power-adjustable lumbar support on driver seat	_	_	•	•	•

<sup>• =</sup> Standard 0

INTERIOR COMFORT	Icon	Design	Excel	Dynamic	Adventure
Memory function on driver seat	_	_	•	_	_
Manually reclining driver seat	•	•	_	_	_
Power-reclining driver seat	_	_	•	•	•
Manually reclining front passenger seat	•	•		•	•
Power-reclining front passenger seat	_	_	•	_	_
Manually sliding driver seat	•	•		_	_
Power-sliding driver seat		_	•	•	•
Manually sliding front passenger seat	•	•	_	•	•
Power-sliding passenger seat	_	_	•	_	_
Automatic High Beam (AHB) on/off switch	•	•	•	•	•
Illuminated entry system	•	•	•	•	•
ECO-driving Indicator	•	•	•	•	•
Electrochromatic auto-dimming rear view mirror	•	•	•	•	•
Front footwell lights	•	•	•	•	•
Driver & front passenger personal LED lights	•	•	•	•	•
7" multi-information screen	•	•	•	•	•
Dynamic guide lines on Reversing Camera	•	•	•	•	•
Power door lock	•	•	•	•	•
Rear passenger air vents	•	•	•	•	•
Toyota Easy Flat system	•	•	•	•	•
60:40 split-folding rear seats	•	•	•	•	•
Reclining rear seats	•	•	•	•	•
Electric Power Steering (EPS)	•	•	•	•	•
Heated steering wheel	_	_	•	_	_
Manual telescopic steering wheel	•	•	•	•	•
Manual tilt steering wheel	•	•	•	•	•
Adjustable Speed Limiter (ASL) switch on steering wheel	•	•	•	•	•

INTERIOR COMFORT	lcon	Design	Excel	Dynamic	Adventure
Audio switches on steering wheel	•	•	•	•	•
Adaptive Cruise Control (ACC) switch on steering wheel	•	•	•	•	•
Lane Departure Alert (LDA) switch on steering wheel	•	•	•	•	•
Multimedia switches on steering wheel	•	•	•	•	•
Telephone switches on steering wheel	•	•	•	•	•
Voice recognition switch on steering wheel	•	•	•	•	•
Light on driver and passenger sun visor	•	•	•	•	•
Mirror on driver and passenger sun visor	•	•	•	•	•
Washer fluid level warning	_	_	•	_	_
Auto up & down function on power windows	•	•	•	•	•
Front and rear power windows	•	•	•	•	•
Rear window defogger	•	•	•	•	•
Rear window wiper	•	•	•	•	•
Front wiper de-icer	_	_	•	_	_

INTERIOR STYLING	lcon	Design	Excel	Dynamic	Adventure
Electronic parking brake	•	•	•	•	•
Gloss Black centre console	•	•	•	•	•
Light blue ambient lighting on front cup holders	_	_	•	•	•
Light blue ambient lighting on open tray	_	_	•	•	_
Black upper dashboard	•	•	•	•	•
Satin chrome interior door handles	•	•	•	•	•
Leather gear shift	•	•	•	•	•
Rear armrest	•	•	•	•	•
Black roof lining	_	_	_	•	_
Grey roof lining	•	•	•	_	•
3-spoke Leather steering wheel	•	•	•	•	•

MULTIMEDIA	Icon	Design	Excel	Dynamic	Adventure
Digital Audio Broadcast (DAB)+	•	•	•	•	•
JBL® Premium Sound System	_	_	0*	0*	O <sup>§</sup>
Bluetooth® Connectivity	•	•	•	•	•
MyT Connected Services	•	•	•	•	•
6 speakers	•	•	•	•	•
9 speakers	_	_	0*	0*	O <sup>§</sup>
Smartphone integration incl Apple CarPlay & Android Auto™	•	•	•	•	•
USB connector	•	•	•	•	•
Toyota Touch® 2 with Go Navigation	_	•	•	•	•
Voice recognition	_	•	•	•	•

<sup>\*</sup> Included as part of the optional JBL® Premium Sound System & Premium pack.

PERFORMANCE	Icon	Design	Excel	Dynamic	Adventure
Dual exhaust pipes	•	•	•	•	•
PROTECTION	Icon	Design	Excel	Dynamic	Adventure
Gloss Black protection moulding on side doors	_	_	_	•	_
Floor mats	•	•	•	•	•

SAFETY	lcon	Design	Excel	Dynamic	Adventure
Front passenger airbag detector	•	•	•	•	•
Supplemental Restraint System (SRS) airbags - 7 airbags	•	•	•	•	•
Passenger airbag on/off-switch	•	•	•	•	•
Glass-breaking alarm sensors	•	•	•	•	•
Immobiliser	•	•	•	•	•
Intrusion Alarm	•	•	•	•	•
Motion sensor alarm	•	•	•	•	•

SAFETY	Icon	Design	Excel	Dynamic	Adventure
Tilt detection sensors	•	•	•	•	•
Blind Spot Monitor (BSM)	_	_	•	•	•
Anti-lock Braking System (ABS) with Electronic Brake force Distribution (EBD)	•	•	•	•	•
Brake Assist (BA)	•	•	•	•	•
Emergency Brake-light Signal (EBS)	•	•	•	•	•
LED High mounted stop light	•	•	•	•	•
LED Rear brake lights	•	•	•	•	•
Full-range Adaptive Cruise Control	•	•	•	•	•
Indicators integrated on door mirrors	•	•	•	•	•
Driver Attention Alert	•	•	•	•	•
eCall emergency call system	•	•	•	•	•
Automatic High Beam (AHB)	•	•	•	•	•
Headlight cleaners	_	_	•	_	_
LED Daytime running lights	•	•	•	•	•
LED Front fog lights	•	•	•	•	•
LED Dual-beam Projector headlights	_	_	•	•	•
LED Multi-reflector headlights	•	•	_	_	_
Automatic headlight levelling	•	•	•	•	•
Driver & front passenger Whiplash Injury Lessening (WIL) seats	•	•	•	•	•
Lane Departure Alert (LDA) with Steering Control	•	•	•	•	•
Lane Trace Assist (LTA)	•	•	•	•	•
LED Rear combination lights	•	•	•	•	•
360° Panoramic View Monitor (PVM)	_	_	0*	0*	0*
Front parking sensors	_	•	•	•	•
Rear parking sensors	•	•	•	•	•

 $<sup>^{\</sup>star}$  Included as part of the optional JBL\* Premium Sound System & Premium pack.

<sup>• =</sup> Standard o = Optional -= Not available

SAFETY	Icon	Design	Excel	Dynamic	Adventure
Reversing Camera	•	•	•	•	•
Pre-Collision with Cyclist Detection, Day & Night-time Pedestrian Detection	•	•	•	•	•
Rear Cross Traffic Alert (RCTA)			•	•	•
ISOFIX child restraint system	•	•	•	•	•
Road Sign Assist (RSA)	•	•	•	•	•
Front and rear seat belt reminder	•	•	•	•	•
Adjustable Driver and front passenger seat belt extender	•	•	•	•	•
Pre-tensioners and force limiters	•	•	•	•	•
Adjustable Speed Limiter (ASL)	•	•	•	•	•
Memory on speed limiter	•	•	•	•	•
Hill-start Assist Control (HAC)	•	•	•	•	•
Trailer Sway Control (TSC)	•	•	•	•	•
LED Indicators	_	_	•	•	•
Tyre Pressure Warning System (TPWS)	•	•	•	•	•
Vehicle Stability Control (VSC)	•	•	•	•	•
TRANSPORT	Icon	Design	Excel	Dynamic	Adventure
Dual-sided boot floor (carpet & plastic)	•	•	•	•	•
Retractable tonneau cover	•	•	•	•	•
Front and rear bottle holders	•	•	•	•	•
1.5 litre bottle holder	•	•	•	•	•
Coat hooks - 2 rear	•	•	•	•	•
Front and rear cup holders	•	•	•	•	•
Open tray on passenger dashboard	•	•	•	•	•
Lockable glovebox	•	•	•	•	•

TRANSPORT	Icon	Design	Excel	Dynamic	Adventure
Rear console box	•	•	•	•	•
Gloss Black roof rails	•	•	•	•	•
Passenger-only seatback pocket	•	•	•	•	•
Sunglasses holder	•	•	•*	•*	•*

<sup>\*</sup> The sunglasses holder is removed if the JBL® Premium Sound System or Premium pack is taken.

OPTIONS	Icon	Design	Excel	Dynamic	Adventure
Toyota Skyview® Panoramic Roof*	_	_	0*	0*	•
JBL® Premium Sound System: with 9 Speakers including an 8 channel, 800-Watt amplifier, 2x tweeters, 4x wide- dispersion speakers, 2x full range speakers and subwoofer & 360° Panoramic View Monitor (PVM)	_	_	0	0	0
Premium Pack*: Toyota Skyview® Panoramic Roof*, JBL® Premium Sound System with 9 Speakers including an 8 channel, 800-Watt amplifier, 2x tweeters, 4x wide- dispersion speakers, 2x full range speakers and subwoofer & 360° Panoramic View Monitor (PVM)	_	_	O*	O*	_
Essential Protection Pack: boot liner, front and rear mud flaps & chrome bumper protection plate	0	0	0	0	-
Protection+ Pack: boot liner, front and rear mud flaps, chrome bumper protection plate & rubber mats	0	0	0	0	_
Side steps: black side steps with chrome detail	0	0	0	0	•
18" alloys: glossy silver	_	0	_	_	_
18" alloys: glossy black & glossy black machined-face	_	0	_	_	_
Chrome Pack: chrome side sills & rear chrome garnish	0	0	0	0	0
Towing solutions: fixed 7-pin & 13-pin	0	0	0	0	_
Towing solutions: detachable 7-pin & 13-pin	0	0	0	0	_

<sup>\*</sup> Please note when the optional Toyota Skyview® Panoramic Roof or Premium Pack is taken on Excel and Dynamic grades, the spare wheel is replaced with a Tyre Repair Kit (TRK).

• = Standard o = Opti

o = Optional -= No

– = Not available

# OWNING YOUR NEW RAV4

# Servicing your Toyota

Toyota Service Pricing means you will be sure to know the cost of your service up front. Expertly trained technicians using only genuine Toyota parts will carry out your service at one of over 200 Authorised Toyota Service Centres. The technicians will advise you on the correct service for your vehicle based on the vehicle's age, mileage and service history.

For more information visit toyota.co.uk/owners/ servicing-and-aftercare/service-mot-maintenance

#### Service Plans

Inflation-proof pricing with a monthly or one-off payment plan means one less thing to worry about. With Toyota Service Plans the price you're quoted is guaranteed for the duration of your plan. The service, parts and labour are all paid for either in monthly instalments or as a one-off payment at the beginning of your plan.

For more information visit toyota.co.uk/owners/ servicing-and-aftercare/service-mot-maintenance

# **Toyota Price Repairs**

We offer transparent prices on a number of repair items for your Toyota giving you peace of mind when it comes to managing costs. Also don't forget we only use genuine Toyota parts, all of which come with at least 12 months' warranty (some even offer unlimited mileage warranties); and your vehicle will always be dealt with by a trained Toyota technician.

For more information visit toyota.co.uk/owners/parts-accessories/parts

# MyT

Whether you're a long-term owner or have recently taken delivery of a new Toyota, there are lots of reasons to join MyT. Packed with time-saving and convenient features, MyT ensures everything you need to manage your vehicle ownership is in one place. You'll also gain access to My Rewards where you can enjoy great offers and discounts from big brands on everything from family days out to pampering as well as everyday deals.

For more information visit toyota.co.uk/mytoyota or download the **MyT** app now available on iTunes and Android.





## **Toyota Accessories**

Toyota accessories are designed and manufactured with the same care, quality and attention to detail as Toyota vehicles. Tailor-made for your Toyota, they fit perfectly and add a personal touch of style, comfort and practicality. Also, because they've been tested under the most severe conditions, you can have complete confidence in their reliability and durability.

For more information visit toyota.co.uk/owners/parts-accessories

#### **Toyota Roadside Assistance**

When you buy a new Toyota you will automatically receive 12 months' AA Roadside Assistance in the UK and Europe, free of charge. After the first year, you can renew this cover by calling 0344 701 6201 or visiting Toyota.co.uk/owners/roadside-assistance/

# Toyota Relax

# Up to 10 Years (100,000 miles) Toyota warranty

Every new Toyota is eligible to be covered by up to 10 years' manufacturer warranty through Toyota Relax. This is provided through an initial 3 years manufacturer warranty that can be extended with regular servicing at a Toyota dealer. 12 months warranty is included with every Toyota Service, up to 100,000 miles or 10 years, whichever comes first, giving you a chance to relax in the knowledge that you and your vehicle are in safe hands. Terms and conditions apply.

For full details, please ask your official Toyota Centre or visit toyota.co.uk/relax

# **Corrosion Cover**

The 12-year unlimited mileage cover protects against rust perforation affecting sheet metal body panels as a result of a manufacturing fault. This warranty can also be transferred to any future owner throughout the 12-year period.

#### **Rust and Paint Cover**

The 3-year unlimited mileage cover protects against defects and surface rust as a result of a manufacturing fault.

# **Toyota Business Centre**

Our Toyota Business Centre network promise you same-day access to a business manager or dedicated sales executive. With business offers and interactive wholelife cost modelling tools which consider emissions, fuel economy, servicing, insurance and residual value data, our advisers can accurately compare tax costs against any competitor. Whenever servicing is due, we can offer fixed-price servicing, free local vehicle collection and delivery (with wash and vac).

Special offers, fixed-price fleet servicing, specialist fleet insurance, business daily hire, Toyota Fleet Financial Services, extended test drives and a dedicated Business Centre Network are just some of the services business customers can expect from Toyota.

For more information visit toyota.co.uk/business-customers.

# **Toyota Motor Insurance**

Toyota Motor Insurance is available for Toyota owners at competitive premiums. To obtain details of the benefits included and to arrange a quotation, please contact your local Toyota Centre or call 0800 350 500.

# Flexible Finance from Toyota Financial Services

All our plans offer easy budgeting and peace of mind, and **AccessToyota** brings these benefits together in one flexible package.

Toyota Financial Services, Great Burgh, Burgh Heath, Epsom, Surrey, KT18 5UZ.

Finance subject to status to over 18s only. Indemnities may be required. Terms and conditions apply.

TFS is authorised and regulated by the Financial Conduct Authority.



<sup>\*</sup> Prices correct at time of going to print.







# ALL SUV. ALL HYBRID. NO HALF MEASURES.

www.toyota.co.uk/rav4

While every effort is made to reproduce accurate information, we reserve the right to change specifications, equipment and availability without prior notice. This brochure cannot be regarded as infallible (some of the vehicles shown may not be to exact UK specification), and as such does not constitute an offer for sale of any particular vehicle or specification. For the latest specification and availability, we ask that you contact your local Toyota Centre. Vehicle body colours may differ slightly from the printed images in this brochure.

Quoted mpg and CO<sub>2</sub>. Figures are provided for comparability purposes; only compare fuel consumption and CO<sub>2</sub> figures with other cars tested to the same technical procedures. These figures may not reflect real-life driving results. Fuel consumption and CO<sub>2</sub> produced varies significantly depending on a number of factors, including the accessories fitted (post-registration), driving style, conditions, speed and vehicle load.

All models and grades are certified according to the World Harmonised Light Vehicle Test Procedure (WLTP), which replaces the New European Driving Cycle test procedure (NEDC).

All  $CO_2$  figures quoted are NEDC equivalent. This means the  $CO_2$  figures are based on the new WLTP test procedure but calculated (using a standard European calculation method) to allow comparison with the NEDC test procedure. The NEDC equivalent figures will be used to calculate vehicle tax on first registration. All mpg figures quoted are full WLTP figures.

More information can be found by visiting: www.vehicle-certification-agency.gov.uk/fcb/wltp.asp.

The official CO<sub>2</sub> figures for vehicles changed as from 6 April 2020, due to a change in the official method of calculation. CO<sub>2</sub> figures are used in the calculation of Vehicle Excise Duty (car tax) for new cars during their first year of registration. As a result, all CO<sub>2</sub> figures, car tax and recommended on the road prices for new vehicles are subject to change for vehicles registered after 6 April 2020. Please contact your local Toyota Centre for further information.

The use of the term 'Toyota Accessories' should not be taken to imply that the products on the accessory pages are actually manufactured by the Toyota Motor Corporation or Toyota (GB) PLC. Toyota (GB) PLC is continually updating and changing specifications of accessories and reserves the right to do so at any time without prior notice.

© 2022 by Toyota Motor Europe NV/SA ('TME'). No part of this publication may in any way be reproduced without the prior written approval of Toyota (GB) PLC.



Toyota UK



@ToyotaUK

GBNGV-1120B-RV January 2022