CHRYSLER SPECIFICATIONS

PTCRUISER CABRIO







PT Cruiser Cabrio's commanding Satin Silver centre stack, topped with a signature wing badge analog clock, includes air comfort controls, as well as controls for the sound system with available MP3-compatible six-disc CD changer. Music is beautifully projected by the available Boston Acoustics® Audio System. The available navigation radio with CD player and MP3 capability guides the way with its colour screen featuring turn-by-turn GPS with voice instruction and the memory to store up to 100 personal addresses.





PT Cruiser Cabrio's spacious interior comfortably accommodates two adults in the rear seat. The split-folding rear seats can simultaneously transport long objects and a backseat passenger. A colour-keyed gearshift knob directs a 5-speed manual or efficient available AutoStick® automatic transaxle. The standard colour-keyed sport bar features two overhead courtesy lamps while the console lighting casts a cool glow over the front cup holders, proving that not even the dark of night can dim PT Cruiser Cabrio's energetic spark.






A 16-inch Chrome-Clad Wheel

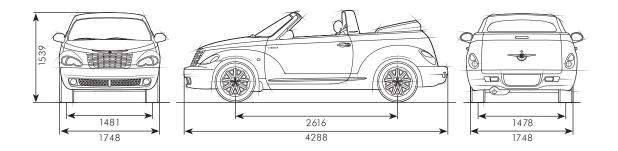
B 16-inch Silver-Painted Cast-Aluminium Wheel


	Α	В
PT Cruiser Cabrio Limited	S	
PT Cruiser Cabrio Touring		S

S = Standard.




Not only is PT Cruiser Cabrio a fun and energetic convertible, but a powerful one as well. From high-speed highways to casual country roads, PT Cruiser Cabrio's 2.4L DOHC 16-valve four-cylinder engine provides optimum performance.






	Black	Marine Blue	Inferno Red	Bright Silver	Cool Vanilla	Tangerine Pearl	Pastel Yellow	Opal Metallic
Limited	1,2	1	1,2	1	1,2	2	1,2	1
Touring	3	3	3	3	3	NA	3	3

UPHOLSTERY





Genuine Chrysler Accessories further personalise PT Cruiser Cabrio's style from the sky straight down to the ground. The Convertible Package provides a Rear Spoiler, Windscreen, and Moulded Splash Guards. The 16-inch 5-spoke Chrome Wheels provide a constant presence, and are machined to match your vehicle's hubs for a smooth and balanced ride.









Genuine Chrysler Accessories enhance PT Cruiser Cabrio's sound system. The RAR radio features an AM/FM stereo with six-disc CD player, and MP3. Add premium GPS technology to your vehicle with the Navus™ dash-mounted navigation system. Featuring turn-by-turn directional prompts, voice instructions, trip information, automatic re-routing, point-of-interest data and much more. The iPod® Interface Module is a simple plug-and-play dock for your iPod, allowing you to play your music files through your vehicle's audio system. Ingenuity abounds with UConnect® a hands-free technology for Bluetooth® compatible phones*.

^{*}Includes auto day/night inside rearview mirror. You can retain your current mobile carrier and mobile phone number (and one bill) as long as your mobile phone employs Bluetooth Hands-Free Profile version 1.0 or higher.

		PT Cruiser Cabrio	
		Touring	Limited
ENGINE/TRANSM	IISSION		
2.4L DOHC 16V 4-cy	linder/5-speed manual	S	S
2.4L DOHC 16V 4-cy	linder/4-speed automatic AutoStick®	0	0
MECHANICAL			
Brakes	— 4-wheel disc antilock with traction control	S	S
Fuel Tank	— 57-litre	S	S
Cruise control	— Electronic with column-mounted controls	S	S
Suspension	— Front, independent with MacPherson struts and stabiliser bar; rear twist-beam axle with trailing arms and coil springs, shock absorbers and Watt's linkage	S	S
	— European	S	S
Traction Control	— Low-speed, packaged with 4-wheel disc antilock brakes	Р	Р
EXTERIOR FEATU	RES		
Cabrio Top Boot Cov	rer	S	S
Door Handles	— Chrome, push button-actuated	S	S
Exhaust Tip	— Chrome-plated stainless steel		S
Exterior Accents	— Chrome grille accents	S	S
Glass	— Solar-Control, all windows	S	S
	— Smart Glass, power roll-down window (automatic with top operation)	S	S
	— Rear window with defroster integral to Cabrio top	S	S
Headlamps	— Quad-halogen headlamps	S	S
	— Fog lamps, front	S	S
Mirrors	— Dual power, heated exterior	S	S
Spare Tyre	— Compact	S	S
Sport Bar	— With 2 spotlights (theatre-dimming) and Chrysler wing badge	S	S
Tyres	— 205/55R16 Performance	S	S
Boot-Lid Handle	— Integrated into rear Chrysler wing badge	S	S
Wheels	— 16" cast-aluminium, Silver-painted, 9-spoke	S	
	— 16" chrome-clad		S
Windshield Wipers	— 2-speed with variable intermittent mode	S	S
INTERIOR FEATU	RES		
Air Conditioning	— Manual temperature control	S	S
Console	— Floor; includes cup holders, coin holder, CD storage, sliding armrest with 2-tier multipurpose bin and auxiliary power outlet	S	S
Defroster	— Electric rear window	S	S
Door Locks	— Power, includes auto speed-sensitive with central locking	S	S
Electronic Vehicle In	formation Centre (EVIC) — Includes compass, temperature, audio information, average fuel economy, distance to empty, elapsed time and personal settings	S	S
Floor Mats	— Front and rear, carpeted	0	0
Glove Box	— Locking	S	S
Indicators	— Brake system, low oil pressure, charging system, check engine, seat belt telltale, high beams, chimes for low fuel, door ajar, boot lid ajar	S	S
INTERIOR ACCEN	TS		
Instrument Panel Tr		P	P
	— Bright Silver colour inserts for Bright Silver, Cool Vanilla and Black	Р	P
	— Sport bar dome with theatre-dimming	S	S
	— Console flood lamp	S	S
	— Rear cargo area	S	S
	— Prismatic rearview with map/reading lamps	S	S
	— Covered illuminated visor vanity	S	S
	tlets — 12V, located in centre floor console multipurpose bin and instrument panel	S	S
	— Colour-keyed ball-type with chrome shift lever (Pastel Slate Grey or Pastel Pebble Beige)	S	S
•	— 240-kph	S	S
	— Power rack-and-pinion	S	S
	— Tilt	S	S
	— Leather-wrapped	S	S
	— Dual, cloth covered with illuminated mirror	S	S
Ventilation Ducts	— Rear, located under and near the rear of standard centre console	S	S
Windows	— Power with driver and front-passenger 1-touch down	S	S

		PT Cruiser Cabrio	
		Touring	Limited
SEATING			
Seating — Front	— Heated driver's and front-passenger		S
	— Driver's manual lumbar adjuster		S
	— 6-way power driver's	S	S
Rear	— 50/50 split fold-and-tumble with integrated head forms	S	S
ENTERTAINMEN	T SYSTEMS		
Entertainment Gr	oup — Includes: AM/FM stereo with 6 disc CD player, MP3 play capability, and 6 Premium Boston Acoustics speakers with 368 watt amplifier	0	0
Radios	— AM/FM stereo with CD player, Radio Data System	S	S
	— AM/FM stereo with 6-disc CD player, MP3 play capability, Radio Data System (included in Entertainment Group)	Р	P
	— AM/FM stereo radio with CD player, MP3 play capability and turn-by-turn GPS Navigation System	0	0
Sound Systems	— 6 speakers	S	S
	— Boston Acoustics® Audio System includes 368-watt amplifier and 6 premium speakers (included in Entertainment Group)	Р	P
SAFETY & SECU	RITY		
Air Bags ⁽¹⁾	— Next Generation multistage driver and front-passenger	S	S
	— Supplemental side for front outboard passengers	S	S
	— Driver-side inflatable knee blocker	S	S
Brake-Park Interl	ock — Prevents automatic transaxle from being shifted out of Park unless brake pedal is applied	P	P
Child Seat Anchor	System (LATCH) — Lower child seat anchors and upper tethers anchors help ease the installation of aftermarket child seats	S	S
Clutch-Starter Int	rlock — Cannot start engine until clutch pedal is applied (manual transaxle)	S	S
Dynamic Side-Im	act Intrusion Protection — Steel side-guard door beams, unique transverse beam and structural body reinforcements	S	S
Remote Keyless /I	lluminated Entry System — Controls for power door locks and boot-lid release; includes 2 transmitters with rolling-code technology	S	S
Seat Belts	— Front shoulder belts with travelling buckles and fixed turning loops; 3-point shoulder belts at both rear-seat positions	S	S
Security Alarm Sy	tem	S	S
Sentry Key®	— Engine immobiliser	S	S

S = Included. 0 = Optional. P = Included in package noted in parentheses.

(1) Always use seat belts. Children 12 and under should always be in a backseat correctly using an infant or child restraint system, or the seat belt positioned correctly for the child's age and weight.

PT (Cruiser	Cul	hrin

INTERIOR DIMENSIONS*	
Head Room — Front/Rear	979/923
Leg Room — Front/Rear	1031/1038
Shoulder Room — Front/Rear	1344/1066
Hip Room — Front/Rear	1260/1043
Seating Capacity	4
Cargo Capacity (L) — 2nd row folded	474
Boot Capacity (L) maximum	249

PT Cruiser Cabrio

EXTERIOR DIMENSIONS*	
Wheelbase	2616
Overall Length	4288
Overall Width	1748
Overall Height	1539
Track — Front/Rear	1481/1478
Coefficient of Drag	0.377
WEIGHT AND CAPACITIES	
Base Kerb Weight (kg)	1605 (2.4L engine, manual transaxle)
Maximum Towing Capacity (kg)	450
Turning Diameter (m)	12.0
Fuel Tank (L)	57

PT Cruiser Cabrio

ENGINE	
2.4L Naturally Aspirated	
— Drivetrain	FWD
— Engine Configuration	In-line 4-cylinder
— Displacement (cc)	2429
— Compression Ratio	9.5:1
— Bore and Stroke	87.5 x 101
— Valve System	DOHC
— Fuel Delivery System	SMPI
— Power (kW @ rpm)	105 @ 5200
— Torque (Nm @ rpm)	214 @ 4000
— Standard Transaxle	5-speed manual
— Optional Transaxle	4-speed AutoStick®

 $[\]hbox{*Dimensions in millimetres unless otherwise noted}.$



This brochure is a publication of DaimlerChrysler Corporation. All product illustrations and specifications are subject to change. DaimlerChrysler Corporation reserves the right to make alterations in the described models and services — at any time without prior notice or obligation — which are considered necessary to the purpose of product improvement or for reasons of design and/or marketing. Boston Acoustics is a registered trademark of Boston Acoustics, Inc. Sentry Key, UConnect and Mopar are registered trademarks of DaimlerChrysler Corporation. Bluetooth is a registered trademark of Bluetooth SIG, Inc. iPod is a registered trademark of Apple Computer, Inc.

