

At Ford, with such a long and successful motoring heritage behind us, we understand that everyone's lifestyle is different. What you look for in a vehicle will be different from the next person. It could be a vehicle that allows you to fit in all the family and hit the open road for the weekend, a zippy urban car that's perfect for tackling city traffic, or maybe you need a vehicle that allows you to play as hard as you work. We'd like to think that our family of vehicles is proof that Ford never stops looking forward, designing and engineering vehicles that catch your eye, are technologically advanced, consider the environment and help keep you safe. In short, no matter what your lifestyle, you're sure to find a Ford that can help you live more of your life.



### rresistible Design:

Because everyone's idea of the perfect car is different, Ford has designed and engineered a family of exciting, athletic and sleek vehicles that look great inside and out.



#### Great to sit in, great to drive:

There's nothing quite like driving a Ford. That's because every Ford is built from the ground up to be exhilarating to drive, with high levels of interior comfort along with the very latest safety systems that help keep you in control and protect you and your passengers.



#### lrive: S

Ford recognises that climate change is a significant global challenge. We have an ongoing commitment to caring for the environment in every facet of our business, including delivering alternative fuel solutions such as diesel and LPG.



### Innovation and Technology:

Thinking smarter means a comfortable, safe and enjoyable drive every time you turn the key Our innovative solutions to everyday tasks using the latest technology save you time and connect you to the digital world.



### uilt to Last:

Every Ford is built not just for today but for tomorrow as well. So, when you buy a Ford you enjoy the type of quality that you can rely on, day in day out. Not just the look and feel, but the way it performs and the way it lasts.



Talk about getting the job done "quick smart." From day one, the Ford Ranger has established its credentials and quickly earned a reputation for hard work. Why wouldn't it? The Ranger is the latest in a long line of tough Ford trucks. Boasting impressive looks, the Ranger is better, tougher and more versatile than ever before, and there is a range of engines that are more than powerful enough to handle the toughest jobs you've got going. Leading the way is the awesome Ranger Wildtrak which is equally at home taking a client to the worksite as it is loading up the family for a weekend away camping. Go beyond Ranger's rugged exterior and you'll find an interior that is just as luxurious as a family sedan, and just as easy to drive.

# Ranger





### Legendary versatility.

The Ranger was designed for more than just hard work. You'll discover that when the day is over 'play time' begins and a whole world of possibilities opens up.

Gone are the days when a truck was all work and no play. You'll quickly find one of the Ranger's best features is its versatility, because regardless of whether you're loading up the dirt bikes or packing up the family and the camping gear to enjoy the great outdoors for the weekend, Ranger has what it takes to tackle the big weekend with as much gusto as a hard day's work.



### Genuine 4x4 credentials.

# The Ranger lets you get on with the job at hand no matter how tough the terrain gets.

It's always good to know the moment things get rough underfoot you're not compromised by your vehicle's off-road capabilities. It's the reason why Ranger, with its high & low range gearbox, limited slip differential and shift on the fly capabilities, packs genuine 4x4 credentials. So when work takes you to some tough terrain or you are heading for that fishing spot in the bush, the Ford Ranger won't let you down. What's more, the Ranger's rugged exterior is well supported by tough and durable suspension that has been designed specifically for Australian conditions.



### 4x4 shift on the fly.

Shifting from two wheel drive to four wheel drive is as simple as a flick of the wrist with optional automatic transmission on selected models.





### Tough to beat.


## Ranger is one business tool that can handle just about anything the worksite dishes up.

Business can be tough and that's why you need a truck that's up to the job. While the muscular bold lines, sure footed stance and a host of stand-out exterior features such as the 3-bar grille and the aggressive power bulge in the bonnet tells you Ranger means business, the sedan-like interior means your clients or workmates travel in genuine comfort. Under the hood the hard working truck credentials are equally impressive. While boasting an abundance of power, the Ranger's turbo diesel engines help drive down your fuel costs and that's always good for business.

### Play time.

### Ranger delivers all the power you need to make the most of every minute away from work.

It's true to say that when it comes to trucks, a proud history counts for plenty, and the Ranger more than deserves to wear the Ford badge. The moment you lay eyes on the Ranger you know it loves hard work, however it's also good to know that when it comes time for some well-earned R&R, like hooking up the boat for a fishing trip, it's equally up to the job. Leading the way is the 3.0L high pressure common rail turbo diesel. It delivers 115kW of power at 3200rpm and a whopping 380Nm of torque at only 1800rpm, while fuel economy comes in at 9.5L/100km.\* The 2.5L diesel gives even better fuel economy at just 8.5L/100km,\* yet you'll still have 330Nm of torque at 1800rpm.

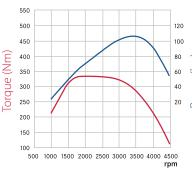


### Duratorq common rail TDCi turbo diesel engine.

The Ford Duratorq engine provides a perfect combination of power, torque and fuel economy to offer superb performance and a car-like drive. The common-rail direct injection diesel engine with variable geometry turbocharger produces high levels of torque throughout the rev range, but is still outstandingly quiet for a great driving experience and a smooth and powerful ride.

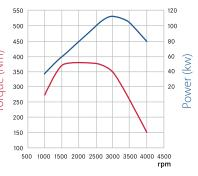
\*Figures obtained from controlled tests using ADR 81/02 (combined). Actual fuel consumption will depend on many factors including driving habits, prevailing conditions and your vehicle's equipment, condition and use.





### 2.5 litre TDCi

Maximum power: 105kW @ 3500 rpm Maximum torque: 330Nm @ 1800 rpm



### 3.0 litre TDCi

Maximum power: 115kW @ 3200 rpm Maximum torque: 380Nm @ 1800 rpm

### A reliable workforce.

### Regardless of how hard the task at hand is, Ranger is the trusted worker that every business can rely on.

With a 1 tonne payload across the range and the grunt to tow massive loads, Ranger has really earned its legendary reputation. Look at the facts and you appreciate that whatever you dish up to the Ranger it'll just keep on coming back for more. With payloads of up to 1383kg,\* a 2.25 tonne towing capacity on 2.5L models and a huge 3 tonne towing capacity^ on 3.0L manuals, Ranger will be able to move just about anything. While boasting an abundance of pulling power, the Ranger's turbo diesel engines are also smart. The high pressure common rail diesel platform gives you excellent fuel economy, and direct injection technology means loads of torque and powerful acceleration throughout the rev range, under all manner of load and towing conditions.



Thanks to a hefty payload that exceeds one tonne right across the range, massive loads



Genuine Ford towpack makes towing a breeze, whether it's for work or a weekend trip.

\*XL Single Cab Chassis models only. ^Available on 3.0L manual models only, when fitted with a Genuine Ford heavy duty towpack and load levelling kit. Subject to State and Territory regulations.





### Ranger Hi-Rider.

## When the terrain gets a whole lot tougher you can depend on the Ranger Hi-Rider to get the job done.

Leave the bitumen at a worksite or decide to make an unscheduled detour off the beaten track and you could find yourself in trouble negotiating the terrain when it becomes more challenging. If you need extra ground clearance but don't want the extra cost of a 4X4, you can't go past the 4x2 Ranger Hi-Rider. You'll still enjoy all the hard working truck benefits that Ranger is renowned for, as well as being able to take all manner of rugged terrain in your stride.

### XL Crew Cab Pick-up



### XL Crew Cab Pick-up Hi-Rider



With additional ground clearance as well as increased approach and departure angles, the Ranger Hi-Rider model handles tough terrain with ease.

		XL Crew Cab Pick-up	XL Crew Cab Pick-up Hi-Rider
Α.	Approach angle (degrees)	24	34
В.	Ramp breakover angle (degrees)	21	28
C.	Departure angle (degrees)*	19	26
	Ground Clearance (mm)	181	207
	Glouria Clearance (mm)	101	207

 $\hbox{\tt *Departure angle is measured at tailpipe for Cab Chassis and at rear bumper for Pick-up}$ 

### A very business-like interior.

### There's no place like the interior of the Ranger to make work as comfortable as possible.

With such legendary levels of comfort, the Ranger is the smart way to work. It starts the moment you get behind the wheel with ergonomically designed seats to make every journey more comfortable. The stylish instrument panel design, including the multi-meter cluster on the Wildtrak, short throw gearshift and a host of convenient and clever storage solutions, such as the slide-out tray above the glove compartment add to the package. Plus, to give you a hand when Ranger doubles as an office there are two 12-volt DC accessory sockets that enable you to charge your mobile phone\* and run your lap top computer.\* Add it all up and it's easy to see that nothing improves working conditions like a Ranger.



#### C.... C. l. M. d. l.

The Super Cab Rear Access System, which features 2 rear hinged doors, provides easy access to the rear compartment for passengers as well as a safe storage area for valuable items such as tool boxes.

\*Requires connection cable, sold separately.



### Car-like interior.

# The impressive list of car-like features means that in a Ranger getting to and from work has never been so comfortable.

Slide behind the wheel and you quickly realise that when you travel in the Ranger everybody gets to ride in genuine comfort. While the Ranger is tough on the outside, the inside is another story altogether. The spacious cabin looks and feels just like a family sedan, and the ride is just as smooth. Plus the obvious quality and craftsmanship that has gone into all the interior finishes will take you by surprise. What's more, power windows, power side mirrors, central locking, engine immobiliser and remote keyless entry are all standard across the range. Add to this an entertainment system featuring a powerful stereo with MP3 compatible CD player and 6-disc CD capacity on Wildtrak and XLT models and you have a complete package that's tough to beat.





**Convenient Storage.**Ranger provides a host of convenient storage options.



The safety and security of keyless entry with central locking and engine immobiliser is standard across the range.

Keyless entry.



**Storage tray.**A convenient slide-out tray that can support a hefty 10kg.



**Power window control switches.**Power windows and mirrors on every Ranger.

### SAFETY

### Amongst the safest in its class.

Whether it happens to be work or play, you can rest assured that Ranger is looking after you and your passengers.

Ranger's high levels of safety start with a superior body construction that is designed to disperse crash forces away from the vehicle's occupants. And on the Super Cab model, the front door and rear access panel close to form a virtual B-Pillar, which is far stronger than the conventional B-Pillar. Driver and front passenger airbags are now standard across the range while front side head/thorax airbags are now standard on XLT and Wildtrak models. (Front Side Airbags are available as part of the optional safety pack on XL Super and Crew Cab models). Add to that, four wheel ABS with Electronic Brakeforce Distribution (EBD), load-sensing seatbelt pretensioners and an optional bull bar that is fully airbag compatible. Rest assured, whether you're loaded up with workmates or the family, Ranger doesn't compromise when it comes to safety.



### Safety Cell.

Ranger's safety cell construction will help to protect you in the event of an accident. With a body structure that satisfies stringent European collision-safety standards, tough side impact beams and a virtual B-pillar on Super Cab models, Ranger is designed to disperse crash forces away from the vehicle's occupants.

### Driver and front passenger airbags.

Standard on all Rangers are driver and front passenger airbags that activate in milliseconds to protect you in a frontal collision. What's more, front side head/ thorax airbags are standard on XLT and Wildtrak models and are available as part of the optional Safety Pack on XL Super and Crew Cab models.

### Keyless entry

Remote keyless entry with 2 key fobs and central locking is standard on all Ranger models, providing security, convenience and peace of mind.

### 4 Engine immobiliser

Standard on all models, the electronic engine immobiliser provides high security protection for your Ranger. In addition, an anti-theft alarm system is standard on XLT and Wildtrak models providing extra security for your Ranger.

### Anti-lock Braking System\*

Anti-lock Braking System (ABS) prevents wheel lockup during hard braking, even on slippery surfaces, aiding the driver's ability to steer away from hazards. Electronic Brakeforce Distribution (EBD) optimises the distribution of braking force to the front and rear wheels helping to provide safe, effective braking and shorter stopping distances.

\*Standard on XLT and Wildtrak. Optional on XL Single Cab models and available as part of optional Safety Pack on XL Super and Crew Cab models.

### The Ranger range.

### Working hard, playing hard, or both, the extensive and versatile selection of models means there's a Ranger that's just right for your needs.

Ranger really spoils you for choice. All up there are 17 models available and leading the way is the awesome Wildtrak. On the outside Wildtrak boasts some serious style with 18" alloy wheels, unique sports bar and box rails, roof rails and a roller shutter. There's also an integrated bedliner and a handy 12-volt power socket. The Wildtrak breaks new ground on the inside, too. A truly luxurious Alcantara leather interior package complements a range of features including a leather-wrapped steering wheel, a generous sliding tray that can double as a work table for a laptop and the multi-meter which sits atop the console and displays inside/outside temperature, angle of vehicle tilt and a compass.





Wildtrak Crew Cab Pick-up

### 4x2 Models



XL Single Cab Chassis



XL Super Pick-up Hi-Rider



XLT Crew Cab Pick-up Hi-Rider



XL Single Cab Chassis Hi-Rider



XL Crew Cab Chassis Hi-Rider



XL Single Cab Pick-up



XL Crew Cab Pick-u



XL Super Cab Chassis Hi-Rider



XL Crew Cab Pick-up Hi-Rider

### 4x4 Models



Single Cab Chassis



XL Crew Cab Pick-up



Super Cab Chassis



XLT Super Cab Pick-up



Super Cab Pick-up



XLT Crew Cab Pick-up



. Crew Cab Chassis



Wildtrak Crew Cab Pick-up



### **Exterior colours.**













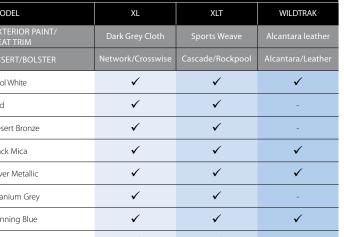


Cascade/Rockpool





Winning Rlue		



EXTERIOR PAINT / SEAT TRIM COLOUR COMBINATIONS

EXTERIOR COLOUR AVAILABILITY

Cool White

PRESTIGE PAINTS

√ - Available. – - Not available.

Desert Bronze Black Mica Silver Metallic Titanium Grey Winning Blue Highland Green WILDTRAK

	Black Mica	INSERT/BOLSTER	Network/Crosswise	Cascade/Rockpool	Alcantara/Leat
		Cool White	✓	✓	✓
		Red	✓	✓	-
		Desert Bronze	✓	✓	-
		Black Mica	✓	✓	✓
		Silver Metallic	✓	✓	✓
		Titanium Grey	✓	✓	-
		Winning Blue	✓	✓	✓
		Highland Green	✓	✓	-

lcantara/l	_eather
------------	---------

Network/Crosswise
-------------------

Titanium Grey

. . .

. . .

### Personalise your Ranger. The choice is yours.

You'll quickly discover that the Ford Vehicle Personalisation accessory range lets you personalise your Ranger to perfectly suit your needs, whether it's practical and functional items to enable you to work smarter, accessories to meet the needs of your active lifestyle or sporty extras to make your Ranger stand out from the crowd, all of these accessories are available from your Ford Dealer. For full details and to view the complete Ranger accessory range visit ford.com.au



**Heavy duty rubber floor mats.** Designed with a raised outer lip to help retain dirt and sand, these heavy duty floor mats will help protect your vehicle's interior.



**Towpack.** Genuine Ford towpack makes towing a breeze, whether it's for work or a weekend trip.



**Snorkel.** Moulded from high quality UV resistant polyethylene, this snorkel provides cooler and cleaner air to the engine, especially in dusty conditions, and a higher air intake position to assist with water crossings. Available on 3.0L models only.



**EGR 3-piece Hard Tonneau.** Helps to keep your valuable equipment and tools secure. Lightweight and impact resistant, manufactured in rugged and durable PC/ABS material. Features a single point push button system for easy locking.



**Sports bar.** Made from strong, polished stainless steel, the sports bar will enhance the look of your Ranger. **Soft tonneau.** Helps protect equipment and valuables from rain and dust. Features elasticised bungee looping and a steel tonneau bow to assist with water run-off.



**Bull bar.** Developed specifically for the Ford Ranger, this bull bar is designed to fully integrate with the vehicle's airbag system and is available on 3.0L models to help protect the front end of your vehicle in the case of an accident.



**Scuff plates.** Enhance your vehicle's appearance and help protect the doorstep from scratches and scuffs. Made from stainless steel.



**Bedliner.** Helps to protect rear cargo area and minimise movement of gear during transit. Optional 12V auxiliary power socket located in the Pick-up box area allows you to run compatible fridges and other equipment.



**Mullins 16" Alloy Wheels.** Give your Ford Ranger an even sportier edge with these eye-catching wheels.

### OPTIONS AND ACCESSORIES AVAILABILITY BY MODEL

	XL	XLT	WILDTRAK
EXTERIOR STYLING			
Sports bar with high mounted stop light <sup>1.6.</sup>	Α	S	-
16" Alloy wheels <sup>2.</sup>	А	А	-
Mullins B-LOC 15" alloy wheels <sup>2,3,4,</sup>	А	А	А
Mullins B-LOC 16" alloy wheels <sup>2,3,4,</sup>	Α	А	А
Mullins Magnum 15" alloy wheels <sup>2,3,4.</sup>	Α	А	А
Mullins Magnum 16" alloy wheels <sup>2.3.4.</sup>	А	А	А
Mullins Stampede Anthracite 15" alloy wheels <sup>2,3,4,</sup>	Α	А	А
Mullins Stampede Anthracite 16" alloy wheels <sup>2,3,4.</sup>	Α	А	А
Mullins Stampede Silver 15" alloy wheels <sup>2,3,4,</sup>	А	А	А
Mullins Stampede Silver 16" alloy wheels <sup>2.3.4.</sup>	А	А	А
Mullins SUBB RV 16" alloy wheels <sup>2,3,4,</sup>	А	А	А
Mullins SUBB RV Chrome 16" alloy wheels <sup>2.3.4.</sup>	А	А	А
EXTERIOR PROTECTION			
Side steps <sup>5.</sup>	Α	S	S
Bonnet protector	Α	А	А
Soft tonneau cover <sup>6.</sup>	Α	А	-
EGR 1-piece hard tonneau cover <sup>3.7.</sup>	Α	-	-
EGR 3-piece hard tonneau cover (for sports bar) <sup>3.7.</sup>	-	А	-
Spare wheel lock	Α	А	-
Weathershields <sup>®</sup> .	Α	А	А
TOWING AND CARRYING			
Bedliner	Α	S	S
Towpack - standard 1,800kg <sup>9.</sup>	Α	A	А
Towpack - heavy duty 2,250kg (including load levelling kit)9.	A	A	А
Towpack - heavy duty 3,000kg (including load levelling kit)9.10.	А	А	А
INTERIOR STYLING			
Scuff plate inserts <sup>11.</sup>	А	A	S
Centre console lid - leather	А	А	А
INTERIOR COMFORTS AND STORAGE			
Carpet mats <sup>11.</sup>	A	A	S
Rubber floor mats	A	A	A
Heavy duty rubber mats <sup>11.</sup>	А	А	А
IN CAR ELECTRICAL AND ENTERTAINMENT			
Bluetooth® phone kit <sup>12</sup>	A	A	Α
Auxiliary power socket (for bedliner) 12V <sup>1</sup> .	A	S	S

### MECHANICAL SPECIFICATIONS.

ENGINE	2.5L TDCi (TL	JRBO DIESEL)	3.0L TDCi (TU	RBO DIESEL)				
Engine type	4 Cyl I	DOHC	4 Cyl DOHC					
Engine size (cc)	24	.99	2953					
Compression ratio	18.	.0:1	18.0:1					
Maximum power (EEC)	105kW @	3500rpm	115kW @ :	3200rpm				
Maximum torque (EEC)	330Nm @	1800rpm	380Nm @ 1800rpm					
No. of valves	1	6	16	5				
Bore x stroke	93 x 9	92mm	96 x 10	12mm				
Fuel management system	Advanced high p	oressure common-rail d	common-rail direct-injection fuel manageme					
Transmission ratios	5-SPEED MANUAL	5-SPEED AUTO	5-SPEED MANUAL	5-SPEED AUTO				
1st	4.294	3.220	4.294	3.220				
2nd	2.413	2.290	2.413	2.290				
3rd	1.491	1.550	1.491	1.550 1.000 0.710				
4th	1.000	1.000	1.000					
5th	0.800	0.710	0.800					
Reverse	3.391	3.070	3.391	3.070				
4.44		-	Low: 2.020 Low: 2.4					
4x4 transfer case ratios		-	High: 1.000 High: 1.					
DIFFERENTIAL								
Final drive ratio	3.4	16:1	3.72	7:1				
FUEL								
Fuel tank capacity (L)	6	3	70	)				
Fuel consumption (L/100km) <sup>1.</sup>	8.5	9.9	9.5	10.2				
CO <sub>2</sub> emissions (grams/km) <sup>1.</sup>	225	263	251	271				
ELECTRICAL/CLUTCH								
Battery (type)	95D	)31R	95D31R					
Alternator	12V - 7	'0 Amp	12V - 70	) Amp				
Clutch type (manual transmission only)	Hydraulic, singl diaphrag	e dry plate with ım spring		single dry plate with phragm spring				
Clutch dimensions (manual transmission only)	250 x 1	55mm	250 x 15	55mm				
TOWING CAPACITY								
Braked <sup>z.4.</sup>	225	0kg	3000kg	2500kg				
Unbraked <sup>3, 4,</sup>	750	Okg	750kg	750kg				

<sup>1.</sup> Figures obtained from controlled tests using ADR 81/02 (combined). Actual fuel consumption will depend on many factors including driving habits, prevailing conditions and your vehicle's equipment, condition and use. 2. When fitted with a Genuine Ford heavy duty towpack and load levelling kit. Subject to State and Territory regulations.

3. When fitted with a Genuine Ford towpack Subject to State and Territory regulations.

4. The weight of the vehicle must not exceed the Gross Vehicle Mass (GVM). The combined weight of the fully loaded vehicle and trailer must not exceed the Gross Combination Mass (GCM). Maximum individual axle loads must not be exceeded. Towball download must not exceed 10% of the towed weight. Towball download must not exceed 250kg.

1. Available only when vehicle is fitted with Genuine Ford bedliner (sold separately). 2. Wheels and tyres sold separately). 2. Wheels and tyres sold separately. 3. This accessory is a Supplier Branded Accessory and is not manufactured or warranted by Ford. The warranty is provided by the manufacturer of the accessory. Contact your authorised Ford Dealer for details of the manufacturer's warranty applicable to this accessory.
4. It is recommended that tyres matching original equipment specification be fitted to Mullins wheels. 5. Available on Super and Crew Cab Polick-up Hi-Ridder models only. 7. Available on Crew Cab models only. 7. Available on Super and Crew Cab broads only. 8. Available on Super and Crew Cab models only. 7. Available on Super and Crew Cab models only. 8. Available on

A - Offered as an accessory. S - Feature standard on this model. -- Feature not available on this model

CABSTYLE		SINGLE			4X2 LE SUPER CREW						SINGLE SUPER					4X4 CREW						
SERIES		XL							XL XLT				XL XL XL XLT					XL XLT WILDTRAF				
BODYSTYLE	C/C	C/C HR	P/U	C/C HR	P/U HR	C/C HR	P/U	P/U HR	P/U HR	C/C	C/C	P/U	P/U	C/C	P/U	P/U	P/U					
MECHANICAL												<u> </u>		<u>'</u>								
2.5L TDCi																						
5-speed manual transmission	S	-	S -	-	-	-	-				-	-					-					
5-speed automatic transmission	-	-	- O <sup>5.</sup>	-	-	-	S				-	-					-					
3.0L TDCi																						
5-speed manual transmission	-	S		S	S	-	-	S -	S -	S -	S	S	S -	S -	S -	S -						
5-speed automatic transmission	-	-		-	-	S	-	- 0	- O	- O <sup>6.</sup>	-	-	- 0	- O	- 0	- 0	-					
VEHICLE MASSES (kg)																						
Gross Vehicle Mass <sup>7.</sup>	2870	2842	2790 2810	2917	2917	2914	2853	2894 2914		3037 2967	3032	3032	3032 3042				9 3011 3					
Kerb mass (maximum)	1487	1535	1627 1641	1626	1745	1685	1739	1780 1800		1654 1666	1747	1866	1957 1967		1901 1911							
Payload (maximum) <sup>8.</sup>	1383 <sup>9.</sup>	1307	1163 1169	1291	1172	1229	1114	1114 1114			1285	1166	1075 1075									
Front axle load (maximum)	1170	1430	1170 1170	1430	1430	1430	1170	1430 1430		1430 1430	1430	1430	1430 1430		1430 1430							
Rear axle load (maximum)	1860	1850	1860 1860	1850	1850	1850	1860	1850 1850			1850	1850	1850 1850									
Gross Combination Mass <sup>10.</sup>	5100	5500	5100 5100	5500	5500	4875	5100	5500 4875	5500 4875	5500 4875	5500	5500	5500 4875	5500 4875	5500 4875	5500 4875	5 5500 4					
EXTERIOR DIMENSIONS (mm) <sup>11</sup> .		40.00	F170	40.10	5.570	40.00	E170	F + 70	F-70	46.10	40.10	5470	F130	40.10	5170	5170						
Overall length	4848	4848	5173	4848	5173	4848	5173	5173	5179	4848	4848	5173	5179	4848	5173	5179	5179					
Overall width <sup>12</sup>	1715	1788	1715	1788	1788	1788	1715	1788	1788	1788	1788	1788	1788	1788	1788	1788	1788					
Overall height	1622	1743	1622	1743	1743	1755	1630	1755	1762	1743	1743	1743	1750	1755	1755	1762	1762					
Wheelbase	2985	3000	2985	3000	3000	3000	2985	3000	3000	3000	3000	3000	3000	3000	3000	3000	3000					
Front track Rear track	1445 1450	1445 1440	1445 1450	1445 1440	1445 1440	1445 1440	1445 1450	1445 1440	1475 1470	1445 1440	1445 1440	1445 1440	1475 1470	1445 1440	1445 1440	1475 1470	1485					
	888	888	888		888					888		888	888				1480					
Front overhang	888	- 888	1300	888	1285	888	888 1300	888 1285	888 1291	- 888	888	1285	1291	888	888 1285	888 1291	888 1291					
Rear overhang	181	207	181	207	207	207	181	207	214	207	207	207	214	207	207	214	214					
Ground clearance Wading depth	400	750	400	750	750	750	400	750	750	750	750	750	750	750	750	750	750					
Approach angle (degrees)	24	34	24	34	34	34	24	34	34	34	34	34	34	34	34	34	34					
Departure angle (degrees) <sup>13.</sup>	23	33	19	33	26	33	19	26	15	33	33	26	15	33	26	15	15					
Ramp breakover angle (degrees)	21	28	21	28	28	28	21	28	28	28	28	28	28	28	28	28	28					
INTERIOR DIMENSIONS (mm)	21	20	21	20	20	20	21	20	20	20	20	20	20	20	20	20	20					
Front headroom		1012		1	012			1012		1012		1012			1	012						
Rear headroom		-			937			963		-	- 937			963								
Front legroom (maximum)		1049			068			1068		1049	1068			1068								
Rear legroom (minimum)		-			789			831		-	789			831								
Front shoulder room		1405			405			1405		1405	405 1405			1405								
Rear shoulder room		-			405		1409			-	1405			1409								
PICK-UP BOX DIMENSIONS (mm)																						
Load length - at floor		2280		1753		1530			2280	1753		1530										
Load width - at floor		1456			456			1456		1456					1456							
Load width - at top		1459		1	459	1459			1459		1459		1459									
Load width - between wheelhouses		1090		1	090			1090		1090		1090		1090								
Load height - at floor		465			465			465		465		465			4	465						
Width of rear opening		1328		1	328			1328		1328		1328			1	328						
RIDE AND HANDLING																						
Fully independent double wishbone front suspension	S	S	S	S	S	S	S	S	S	S	S	S	S	S	S	S	S					
Dual rate semi-elliptic leaf spring rear suspension	S	S	S	S	S	S	S	S	S	S	S	S	S	S	S	S	S					
Front ventilated disc brakes	S	S	S	S	S	S	S	S	S	S	S	S	S	S	S	S	S					
Power steering (RPM sensitive)	S	S	S	S	S	S	S	S	S	S	S	S	S	S	S	S	S					
Turning circle - kerb-to-kerb (m)	12.0	12.6	12.0	12.6	12.6	12.6	12.0	12.6	12.6	12.6	12.6	12.6	12.6	12.6	12.6	12.6	13.0					
15" x 6.5" steel wheel with 215/70R15 tyres <sup>14.</sup>	S	-	S	-	-	-	S	-	-	-	-	- 1	-	-	-	-	-					
15" x 6.5" styled steel wheel with 235/75R15 tyres <sup>15.</sup>	-	S	-	S	S	S	-	S		S	S	S	<u> </u>	S	S	-	-					
16" x 7.0" alloy wheel with 245/70R16 tyres <sup>15.</sup>	-	-	- 1	-	-	-	-	-	S	-	-	-	S	-	-	S	-					
18" x 7.5" alloy wheel with 255/60R18 tyres <sup>14.</sup>	-	-	-	-	-	-	-	-	-	-	-	-	-	-	-	-	S					
Limited Slip Differential (LSD)	-	S	-	S	S	S	-	S	S	S	S	S	S	S	S	S	S					
4X4 Shift on the fly	-	-	-	-	-	-	-	-	-	S	S	S	S	S	S	S	S					
Electronic remote front wheel hub lock	-	-	-	-	-	-	-	-	-	S	S	S	S	S	S	S	S					

HR - High Rider. C/C - Cab Chassis, P/U - Pick-up. S - Standard. O - Options that can be ordered before a vehicle is manufactured. A - Accessory that can be added at any time. NCO - No cost option.

5. Automatic transmission available on 4x2 XL Single Cab Pick-Up from May 2010 production. 6. Air conditioning is mandatory with optional bucket seats and/or optional automatic transmission (where available). 7. Gross Vehicle Mass (GVM) is defined as the sum of the kerb mass and the payload is defined as the maximum combined value of occupants/cargo/added options/added structures/ towball download (when towing). 9. Payload is reduced by 82kg when bucket seats are fitted. 10. Includes braked trailer. 11. Cab Chassis dimensions with optional automatic transmission.

CABSTYLE		SINGLE		4X2 SUPER CREW		SINGLE SUPER					4X4 CREW						
SERIES SERIES		XL			ren (I	XL		XLT	XL	>		XLT	XL XLT WILDT				
BODYSTYLE	C/C	C/C HR	P/U	C/C HR	P/U HR	C/C HR	P/U	P/U HR	P/U HR	C/C	C/C	P/U	P/U	C/C ^	P/U	P/U	P/U
EXTERIOR		90	.,,,	90	1,01	90	.,,	1701	1,01			.,,	.,,		.,,	., 0	
Body colour rear step bumper	-	=	S	-	S	-	S	S	=	-	=	S	=	-	S	-	-
Stainless steel rear step bumper	-	-	-	-	-	-	-	-	S	-	-	-	S	-	-	S	S
Painted wheel arch flares with integrated mud flaps	-	-	-	-	-	-	-	-	S	-	-	-	S	-	-	S	S
Black moulded wheel arch flares with integrated mud flaps	-	S <sup>17.</sup>	-	S <sup>17.</sup>	S	S <sup>17.</sup>	-	S	-	S <sup>17.</sup>	S <sup>17.</sup>	S	-	S <sup>17.</sup>	S	-	-
Mud flaps	S <sup>17.</sup>	=	S	-	-	-	S	-	-	-	-	-	-	-	=	-	-
4-door Dual Rear Access System	-	-	-	S	S	-	-	-	-	-	S	S	S	-	-	-	-
Front fog lamps	-	-	-	-	-	-	-	-	S	-	-	-	S	-	-	S	S
Power exterior mirrors	S	S	S	S	S	S	S	S	S	S	S	S	S	S	S	S	S
Chrome exterior mirrors, door and tailgate handles	-	-	-	-	-	-	-	-	S	-	-	-	S	-	-	S	S
Exterior mirrors with integrated LED turn indicator and puddle lamps	-	-	-	-	-	-	-	-	-	-	-	-	-	-	-	-	S
Aluminium side steps	-	-	-	-	-	-	-	-	S	-	-	-	S	-	-	S	S
Roof rails	-	-	-	-	-	-		-	-	-	-		-	-	-		S
Chrome sports bar with high mounted stop lamp	-	-	-	-	Α	-	Α	A	S	-	-	Α	S	-	A	S	-
Aerodynamic sports bar	-	-	-	-	-	-	-	-	-	-	-	-	-	-	-	-	5
Roller shutter	-	-	-	-	-	-	-	-	-	-	-	-	-	-	-	-	NCO <sup>18.</sup>
Bedliner with 12 volt power socket	-	-	-	-	A <sup>19.</sup>	-	A <sup>19.</sup>	A <sup>19.</sup>	S	-	-	A <sup>19.</sup>	S	-	A <sup>19.</sup>	S	S
External rope rail	-	-	S	-	S	-	S	S	-	-	-	S	-	-	S	-	-
Inner rope hooks	-	-	-	-	-	-	-	-	S	-	-	-	S	-	-	S	S
Aluminium tray	0	0		0		-	-		-	0	0			-			-
SAFETY AND SECURITY	-		- C	- E	-	ć.	-	-		-	-	-	-	C.	-	-	
Driver and front passenger airbags 4-wheel Anti-lock Braking System (ABS) with Electronic Brakeforce	S O	S 	S O	<u>S</u>	S	S	S 	<u>S</u>	S S	S O	<u>S</u>	<u> </u>	<u> </u>	S -	<u> </u>	<u>S</u> S	<u>S</u> S
Distribution (EBD)				-		3		-	3	0	-	-		-	-		5
Safety pack featuring 4-wheel ABS with EBD, front side head/thorax airbags and sports weave trim	-	-	-	0	0	-	0	0	-	-	0	0	-	O <sup>20.</sup>	0	-	-
Front side head/thorax airbags	-	-	-	-	-	S	-	-	S	-	-	-	S	-	-	S	S
Anti-theft alarm system	-	-	-	-	-	-	-	-	S	-	-	-	S	-	-	S	S
Engine immobiliser & central locking	S	S	S	S	S	S	S	S	S	S	S	S	S	S	S	S	S
Remote fuel lid opener	-	-	S	-	S	-	S	S	S	-	-	S	S	-	S	S	S
Remote keyless entry with 2 key fobs	S	S	S	S	S	S	S	S	S	S	S	S	S	S	S	S	S
INTERIOR																	
Multi-meter The description of the second se	-	-	-	-	-	-	-	-	-	-	-	-	-	-	-	-	S
Tilt adjustable steering column	5	S	S	S	S	S	S	S	S	S	S	S	<u> </u>	S	S	S	S
Air-conditioning	NCO <sup>6.</sup> /A	S	S	S	S	S	S	S	S	NCO <sup>6.</sup> /A	S	S	S	S	S	S	S
Leather steering wheel and gear knobs <sup>21</sup> .	-	-	-	- Ç22.	- ς22.	-	-	-	<u>S</u>	-	-	ς22.	S 522.	-	-	S	S
Power windows <sup>22.</sup>	S	S	S	S22.	<u>S</u> 22.	S	S	S	S	S	S <sup>22.</sup>	522.		S	S	S	S
Inner chrome door handles	-	-	-	-	-	5	-	-	<u>S</u>	-	- S	-	S	-	-	S	S
Fan boosted ventilation/heater/demister	S -	S	<u>S</u>	<u>S</u>	<u>S</u>	5	S	S	<u>S</u>	S -	5	<u>S</u>	<u>S</u>	S	<u> </u>	<u>S</u>	S
Heated rear window INTERIOR STORAGE	-	-	-	3	3	3	S	S	3	-	3	3	3	S	5	5	S
	S	S	S	S	c	c	c		c	c	c	S		c	c	c	
Passenger side sliding lunch tray Double lid centre console with arm rest	-		-	S	<u>S</u>	S	S S	S S	<u>S</u> S	<u>S</u>	<u>S</u>	S	S	S	<u>S</u>	S S	S S
Under floor storage in rear compartment		<del>-</del>		5	s	3	3	3		-	ς ς	S	ς ς	3	3		3
SEATING AND TRIMS	_	-	-	٥			-	_	_	-	٥	٦	٥	_	-	_	
Dark Grey Cloth trim	S	S	S	S	S		S	S	_	S	S	S	_	S	S	_	_
Sports Weave trim				O <sup>23.</sup>	O <sup>23.</sup>	S	O <sup>23.</sup>	O <sup>23.</sup>	S	-	O <sup>23.</sup>	O <sup>23.</sup>	S	O <sup>23.</sup>	O <sup>23.</sup>	S	
Alcantara leather trim (with Wildtrak logo)	-		-	-	-	<u> </u>	-	-	-	-	-	-	-	-	-		
Front bench seat	S .			_		-				5		-		_			-
Front bucket seats	O <sup>6.</sup>	S	S	S	S	S	S	S	S	O <sup>6.</sup>	S	S	S	S	S	S	S
Rear jump seats	-	-	-	S		-	-	-		-	S	S	S	-	-	-	-
Rear bench seat with head rests	-	-	-	-	-	S	S	S	S	-	-	-	-	S	S	S	S
Vinyl floor covering	S	S	S	-		-	-	-	-	S	_			-	-	-	-
Cloth floor covering	-	-	-	ς	5	S	5	S	5	-	5	5	5	S	5	S	S
AUDIO & COMMUNICATION					5			7					<i>J</i>			-	
iPod/MP3 connectivity <sup>24.</sup>	S	S	S	S	S	S	S	S	S	S	S	S	S	S	S	S	S
Single slot CD player with MP3 compatibility	S	S	S	S	S	S	S	S	-	S	S	S	-	S	S	-	-
6-disc in-dash CD player with MP3 compatibility				-		-	-		S	-	-	-	S	-	-	S	S



### Making your ownership experience even more rewarding.

A great car is just the beginning. We support you with a wide range of services that aim to make you one of the most satisfied vehicle owners in Australia. Speak to your Ford Dealer today about how we can help you make the most out of your vehicle ownership experience.

### 3 year/100,000km new car warranty.#

For three years or 100,000km, whichever comes first, your Ford is covered against any defects in factory materials or workmanship. This also applies to Genuine Ford Accessories you may have had fitted before you took delivery.

### 5 year warranty against perforation corrosion.#

It's reassuring to know that the original body of your gleaming new Ford is guaranteed against perforation corrosion for the first five years of its life. If perforation corrosion occurs, we'll fix it for free.

### myFord Warranties & Insurance.

When you first turn the key of your brand new Ranger you want to do so without a care in the world. Our range of myFord products gives you that extra peace of mind. For more information about myFord Warranties, Insurance and Roadside Assistance visit your participating Ford Dealer for further details on the plans that best suit your needs. Terms, conditions and eligibility criteria apply.

### Want to contact us?

For answers to your questions, or help with any concern, contact our Customer Relationship Centre on 13 FORD (13 3673).

### Running a fleet?

Our Ford Business Centre is available to assist fleet customers with information on Ford products and services. Call 1300 13 13 30.

### Visit us on the web.

If you want more information on Ford or our entire product range, visit us on the Internet at ford.com.au

#Conditions and exclusions apply. See your authorised Ford Dealer for details.

This brochure is designed to provide you with a general introduction to the Ford Products (including available optional equipment) referred to, and should be read in conjunction with the latest specification sheet. Because of changes in conditions and circumstances Ford\* reserves the right, subject to all applicable laws, at any time, at its discretion, and without notice, to discontinue or change the features, designs, materials, colours and other specifications and the prices of its products, and to either permanently or temporarily withdraw any such products from the market without incurring any liability to any prospective purchasers. The latest specification sheet should be referred to for information on the availability, ordering and use of optional equipment. Always consult an authorised Ford Dealer for the latest information with respect to features, specifications, prices, optional equipment and availability before deciding to place an order. \*FORD MOTOR COMPANY OF AUSTRALIA LIMITED. (A.B.N. 30 004 116 223) Registered Office: 1735 Sydney Road, Campbellfield, Victoria 3061, Australia.



### **CLICK TO REQUEST**









ford.com.au