







Trim levels and optional equipment may vary according to specific market or legal requirements. All data contained in this publication are purely indicative. Fiat may change the models described in this publication at any time for reasons of a technical or commercial nature. Fiat Marketing 04.2.1450.52 – S – 02/2013 – Printed in Italy – Printer Tipolitografica CS (PD) – Printed on chlorine-free paper.

GROWING UP IS COOL.



THAT'S WHY THE FIAT 500 HAS BECOME AN "L".







DOING SOMETHING GREAT IS EVERYONE'S AMBITION.



FIAT 500



SIMPLY CLIMB INTO A FIAT 500L AND THE IDEA OF HOSPITALITY IMMEDIATELY EXPANDS. THERE'S ROOM FOR EVERYTHING AND EVERYONE INSIDE, BECAUSE THE FIAT 500L LOVES TO TRAVEL IN GOOD COMPANY AND IN COMFORT.

THE FIAT 500L CAN CARRY 5 PEOPLE AND UP TO 5 TROLLEY BAGS THANKS TO ITS 400 LITRE BOOT. WHAT'S MORE, THE LOAD COMPARTMENT FEATURES A HOST OF POCKETS AND HOOKS TO TAKE ANYTHING YOU NEED WITH YOU IN COMPLETE SAFETY. THANKS TO THE CARGO MAGIC SPACE SYSTEM, YOU CAN ADJUST THE BOOT PLATFORM TO THREE DIFFERENT HEIGHTS AND ORGANISE YOUR BOOT AS YOU SEE FIT.





"OUR ASPIRATIONS ARE OUR POSSIBILITIES."

Samuel Johnson

ONLY THE FIAT 500L MULTIPLIES THESE ASPIRATIONS BY **1500**, IDENTICAL TO THE NUMBER OF INTERNAL CONFIGURATIONS. **INCREDIBLE**, ISN'T IT?

To enhance comfort and interior space further, the Fiat 500L offers you a **host** of seat adjustments. The front passenger seat with folding table backrest or the split rear seats can be longitudinally adjusted. Thanks to the **Fold&Tumble** function, it allows them to fold down onto themselves in one simple action. This provides a flat load platform that utilises the entire length of the car.































WITH THE FIAT 500L, **YOU DON'T HAVE** TO GIVE ANYTHING UP. NOT EVEN YOUR COFFEE BREAK.

The Fiat 500L enhances the flavour of every journey, in every sense. Because only the Fiat 500L features a genuine **espresso coffee machine inside the passenger compartment, including the Lavazza "A Modo Mio" capsule system**. For the first time ever, you won't need to stop at a café for a coffee break, since you can enjoy the aroma and taste of an authentic espresso coffee while remaining in the comfort of your car.









On the Fiat 500L, safety is guaranteed at the highest level. The car is fitted with headlights with "Day Running Light" function, optional fog lights with "self-adaptive cornering" and City Break Control (CBC). The Fiat 500L has as standard 6 Airbags, EBD, ABS and BAS (Brake Assist System) and the sophisticated ESC (Electronic Stability Control) which incorporates the ASR/MSR acceleration and deceleration anti-slipping function with Hill Holder to facilitate hill starts. Also supplied as standard is DST active steering which improves driving safety and handling performance, as well as electronic rollover mitigation (ERM). The Fiat 500L comes with a 5 Star Euro NCAP rating.









1.4 16v 95hp FIRE

Displacement (cm³) Environmental classification Number of gears Max power output EC hp (kW) at rpm Max torque (Nm) at rpm Top speed mph (km/h) Acceleration (sec): 0 - 62 mph Fuel consumption* (1/100 km) urban cycle extra-urban cycle combined cycle CO₂ emissions* (q/km)

1368 Euro 6 95 (70) @ 6,000 127 @ 4,500 111 (178) 12.8

34.0 (8.3) 56.5 (5.0) 45.6 (6.2)

0.9 TWINAIR TURBO 105hp

Displacement (cm³) Environmental classification Number of gears Max power output EC hp (kW) at rpm Max torque (Nm) at rpm Top speed mph (km/h) Acceleration (sec): 0 - 62 mph Fuel consumption* (I/100 km) urban cycle extra-urban cycle combined cycle CO_a emissions* (q/km)



49.6 (5.7) 65.7 (4.3) 58.9 (4.8)

1.3 16v 85hp MULTIJET II

Displacement (cm³) Environmental classification Number of gears Max power output EC hp (kW) at rpm Max torque (Nm) at rpm Top speed mph (km/h) Acceleration (sec): 0 - 62 mph Fuel consumption* (1/100 km) urban cycle extra-urban cycle combined cycle CO₂ emissions* (g/km)

Euro 5+ 85 (62) @ 3,500 200 @ 1,500 102 (164) 14.9 56.5 (5.0) 76.3 (3.7) 67.3 (4.2)

1.3 16v 85hp MULTIJET II MTA


Displacement (cm³) Environmental classification Number of gears Max power output EC hp (kW) at rpm Max torque (Nm) at rpm Top speed mph (km/h) Acceleration (sec): 0 - 62 mph Fuel consumption* (I/100 km) urban cycle extra-urban cycle combined cycle CO₂ emissions* (g/km)

Euro 5+ 85 (62) @ 3,500 200 @ 1,500 102 (164) 15.1

62.8 (4.5) 76.3 (3.7)

1.6 16v 105hp MULTIJET II

Displacement (cm³) Environmental classification Number of gears Max power output EC hp (kW) at rpm Max torque (Nm) at rpm Top speed mph (km/h) Acceleration (sec): 0 - 62 mph Fuel consumption* (I/100 km) urban cycle extra-urban cycle combined cycle CO₂ emissions* (g/km)



Euro 5+

112 (181)

105 (77) @ 3,750

320 @ 1,750





The Start&Stop device automatically stops the engine each time the vehicle is stationary and starts it again when driving resumes.

Factors such as driving style, weather and road conditions may also have a significant effect on fuel consumption.



^{*}Fuel consumption and CO_a figures are obtained for comparative purposes in accordance with EC directives/regulations and may not be representative of real-life driving conditions.



Seneca









With the Fiat 500L, you can stay in touch with everyone, thanks to the innovative **Uconnect device**, which comes as standard. The Uconnect device is equipped with a **5" colour touchscreen**, so you can access the radio and your multimedia devices, which can be connected via USB and Aux-in socket. Thanks to Bluetooth®, you can handle calls, read any text messages and, in addition, with the innovative **Audio Streaming** system, you can stream music files and web radio stations directly from your smartphone without wires (where compatible).

For travelling in a more eco-friendly and cost-efficient manner, the Fiat 500L is equipped with **eco:Drive Live**, the system that monitors your driving style and gives you useful advice on fuel consumption as well as reducing pollution by **up to 16%**. The eco:Drive Live is effectively a virtual personal trainer, helping you to achieve more intelligent and economical behaviour behind the wheel.









"STYLE IS THE IMAGE OF CHARACTER"

Edward Gibbon





"WHAT WE SEE DEPENDS MAINLY ON WHAT WE LOOK FOR."

John Lubbock










17" ALLOY WHEELS WITH BLACK DIAMOND FINISH



17" ALLOY WHEELS WITH BLACK DIAMOND FINISH



17" ALLOY WHEELS WITH WHITE DIAMOND FINISH



406 16" Steel Wheels With Silver Covers

6XN 16" Steel Wheels With Black Covers



4XE 16" STEEL WHEELS WITH WHITE COVERS



433 16" SILVER ALLOY WHEELS

5A6 16" ALLOY WHEELS WITH BLACK DIAMOND FINISH



4WQ 16" ALLOY WHEELS WITH WHITE DIAMOND FINISH



439 16" SILVER ALLOY WHEELS

56J 16" ALLOY WHEELS WITH BLACK DIAMOND FINISH



55E 16" ALLOY WHEELS WITH WHITE DIAMOND FINISH



435 17" DARK GREY ALLOY WHEELS

68P 17" ALLOY WHEELS WITH BLACK DIAMOND FINISH



5FB 17" ALLOY WHEELS WITH WHITE DIAMOND FINISH







CERAMIC EFFECT BLACK MIRROR COVER



TECHNICS EFFECT WHITE MIRROR COVER



TECHNICS OUTLINE EFFECT ALUMINIUM MIRROR COVER



TECHNICS SILVER EFFECT ALUMINIUM MIRROR COVER



13 COLOURS TO CHOOSE FROM TO HAVE A TRULY UNIQUE KEY COVER



Customise your Fiat 500L with the dedicated badge and stickers, available in a variety of colours and motifs.



STRIPE WHITE SILVER

STRIPE DARK GREY/SILVER

STRIPE WHITE SILVER

FLASH DARK GREY/SILVER



FLASH WHITE/SILVER



ITALIAN FLAG





EASY TRIM LEVEL (SOFT TOUCH DASHBOARD)

LOUNGE TRIM LEVEL (SUEDE DASHBOARD)





white roof black roof







612 Minimal Grey (metallic)

black roof



390 Beatbox green (metallic)
white roof



366 Vocal Green

☐ white roof ■ black roof



268 Bossa Nova White black roof



231 New Age Cream

white roof black roof




483 Bashment Blue white roof




111 Pasodoble Red nite roof black roof white roof



white roof



169 Dark Grey Painted Dashboard – Grey Ambience – Grey / Black Fabric 158 Dark Grey Painted Dashboard – Red Ambience – Grey / Black Fabric



352 Suede Grey Dashboard – Grey Ambience – Two tone Grey Fabric Two-tone Black / Grey Steering Wheel



Main standard equipment and options

		POP STAR	EASY	LOUNGE
STYLE				
Body coloured bumpers	876			
Body coloured door mirrors*	976			
Leather gear knob	4VU			
Leather steering wheel with audio controls	318			
16" steel wheels with silver covers	406	_		_
16" steel wheels with white covers	4XE	_	0	_
16" stseel wheels with black covers	6XN	_	0	_
16" silver alloy wheels	433		_	_
16" alloy wheels with white diamond finish	4WQ	0	_	-
16" alloy wheels with black diamond finish	5A6	0	_	_
16" silver alloy wheels	439	_	0	
16" alloy wheels with white diamond finish	55E	- 1	0	0
16" alloy wheels with black diamond finish	56J	_	0	0
17" dark grey alloy wheels	435	0	0	0
17" alloy wheels with white diamond finish	5FB	0	0	0
17" alloy wheels with black diamond finish	68P	0	0	0
Pastel paint				
Bicolour: pastel paint/white roof	4DL	0	0	0
Bicolour: pastel paint/black roof	4DT	0	0	0
Special pastel paint	5CF	0	0	0
Bicolour: special pastel paint/white roof	6Y0	0	0	0
Bicolour: special pastel paint/black roof	6Y2	0	0	0
Metallic paint	210	0	0	0
Bicolour: metallic paint/white roof	6Y1	0	0	0
Bicolour: metallic paint/black roof	6Y3	0	0	0
Dark tinted windows	070	0	0	0
Specific side mouldings with chrome inserts	61R		0	

^{*} for bicolour versions, door mirror covers will match roof colour

		POP STAR	EASY	LOUNGE
COMFORT				
Remote central locking	008			
Height adjustable steering wheel	011			
Front electric windows	028			
Thermic windscreen	029			
Electrically adjustable door mirrors	041			
Heated rear window with wash/wiper	101			
Dualdrive power steering	112			
Central locking	228			
Cargo magic space: height-adjustable load platform	256			
Height adjustable driver's seat	450			
12v point	823			
Space saver spare wheel**	803			
Start&Stop	5DE	- /■*	- /■*	- /■*
Rear electric windows	023	0		
Rear parking sensors	508	0		
Air conditioning	025			_
Automatic dual zone climate control	140	0	0	
Rear armrest	275	0	0	
3^ rear head restraint	511	0	0	
Electrochromatic dipping rearview mirror	410	0	0	
Floor mats	396	0	0	
Front seats with foldable table and seat pocket on the back	5ZJ	0	0	
Fixed glass roof	59E	0	0	
Electric sunroof	400	0	0	0
Driver's seat with armrest	6NV	0	0	0
Driver seat with electric lumbar adjustment	623	0	0	0
Passenger seat lumbar adjustment	456	0	0	0
Height adjustable passenger seat	454	0	0	0
Heated front seats	452	0	0	0
LAVAZZA coffee machine	6WX	0	0	0
Smoking kit	989	0	0	0
Heated front windscreen	253	0	0	0

^{*} not available on 1.4 petrol engine

MTA version includes Dualogic controls on leather steering wheels (5BH).

		POP STAR	EASY	LOUNGE
SAFETY				
ESC (Electronic Stability Control) including ASR/MSR, Hill Holder, ABS+EBD, ERM, DST and BAS	392			
Cruise control	416	•		
6 Airbags				
Fog lights	097	0	0	
Automatic light with rain sensors	347	0	0	
Rear view child view mirror	68F	0	0	-
Tire pressure monitoring system	365	0	0	0
City brake control	6DC	0	0	0
AUDIO				
5" touchscreen radio with Bluetooth	6Q2			
5" touchscreen radio with Bluetooth & DAB	6Q3	0	0	0
5" touchscreen satnav with Bluetooth & DAB	6Q9	0	0	0
HiFi by Beats (incompatible with spare wheel - car will be equipped with Fix&Go)	4JF	0	0	0
PACK				
Comfort Pack (456+623+6NV)	6YM	0	0	0
Comfort Pack for LAVAZZA (456+623)	5FD	0	0	0

^{**} incompatible with Hifi by Beats

Technical specifications

	1.4 16v FIRE 95hp Pop Star Easy – Lounge	0.9 TwinAir Turbo 105hp Pop Star Easy – Lounge	1.3 16v MultiJet II 85hp Pop Star Easy – Lounge	1.3 16v MultiJet II MTA 85hp Pop Star Easy – Lounge	1.6 16v MultiJet II 105hp Pop Star Easy – Lounge
ENGINE					
No. of cylinders, layout	in line 4	in line 2	in line 4	in line 4	in line 4
Bore × stroke (mm)	72 × 84	80.5 × 86	69.6 × 82	69.6 x 82.0	79.5 x 80.5
Displacement (cm³)	1368	875	1248	1248	1598
Compression ratio	11.0:01	10.0:01	16.8:1	16.8:1	16.5:1
Max. power output EC hp (kW) at rpm	95(70) @ 6000	105(77) @ 5500	85(62) @ 3500	85 (62) @3500	105 (77) @3750
Max. power output EC hp (kW) at rpm in ECO mode	-	98(72)@ 5750	_	_	_
Max. torque (Nm) at rpm	127 @ 4500	145 @ 2000	200 @ 1500	200 @ 1500	320 @ 1 <i>75</i> 0
Max. torque (Nm) at rpm in ECO mode	_	120 @ 1750	_	-	_
Fuel system	petrol, electronic multipoint injection	petrol, electronic multipoint injection, turbo charger with intercooler	diesel, Common Rail, direct injection with MultiJet II system, turbo charger with intercooler	diesel, Common Rail, direct injection with MultiJet II system, turbo charger with intercooler	diesel, Common Rail, direct injection with MultiJet II system, turbo charger with intercooler
Timing	2 overhead camshafts, 16 valves (toothed belt)	single overhead camshaft with MultiAir system, 8 valves (toothed belt)	2 overhead camshafts, 16 valves (chain belt)	2 overhead camshafts, 16 valves (chain belt)	2 overhead camshafts, 16 valves (chain belt)
Start&Stop system	NO	YES	YES	YES	YES
DIMENSIONS					
Seats	5	5	5	5	5
Doors	5	5	5	5	5
Length - Width (mm)	4147 – 1784	4147 – 1784	4147 – 1784	4147-1784	4147-1784
Height (mm)	1665	1665	1665	1665	1665
Wheelbase (mm)	2612	2612	2612	2612	2612
Front - rear track (mm)	1522 – 1519	1522 – 1519	1522 – 1519	1522 – 1519	1522 – 1519
Luggage compartment capacity (litres) Rear seats: all back - all forward - folded	343 – 400 – 1310	343 – 400 – 1310	343 – 400 – 1310	343 - 400 – 1310	343 - 400 – 1310
ELECTRICAL EQUIPMENT					
Battery capacity (Ah)	50	63	63	63	72
Transmission					
Drive	front	front	front	front	front
Gearbox	6 speed manual	6 speed manual	5 speed manual	5 speed semi-automatic	6 speed manual
WHEELS					
16" tyre size	205/55 R16	205/55 R16	205/55 R16	205/55 R16	205/55 R16
16" rim size	16" × 6.5J	16" × 6.5J	16" × 6.5J	16" x 6.5J	16" x 6.5J
17" tyre size	225/45 R17	225/45 R17	225/45 R17	225/45 R17	225/45 R17
17" rim size	17" × 7J	17" × 7J	17" × 7J	17" × 7J	17" × 7J

	1.4 16v FIRE 95hp Pop Star Easy – Lounge	0.9 TwinAir Turbo 105hp Pop Star Easy – Lounge	1.3 16v MultiJet II 85hp Pop Star Easy – Lounge	1.3 16v MultiJet II MTA 85hp Pop Star Easy – Lounge	1.6 16v MultiJet II 105hp Pop Star Easy – Lounge
STEERING					
Steering box	Rack-and-pinion with electric power Dualdrive™ with city mode				
Kerb-to-kerb turning circle (m)	11.1	11.1	11.1	11.1	11.1
SUSPENSION					
Front	independent, MacPherson strut type				
Rear	semi independent torsion beam				
BRAKES					
Self-ventilating disc brakes at front Ø (mm)	284	284	284	284	284
Solid disc brakes at rear Ø (mm)	251	251	251	251	251
CAPACITIES – WEIGHTS					
Fuel tank (I)	50	50	50	50	50
Kerb weight (kg) without driver	1245	1260	1315	1320	1365
Max. towing weight (kg) non-braked	400	400	400	400	400
Max. towing weight (kg) braked	1000	1000	1000	1000	1100
PERFORMANCE					
Top speed mph (km/h)	111 (178)	112 (180)	102 (165)	102 (164)	112 (181)
Acceleration (sec): 0 - 62 mph	12.8	12.3	14.9	15.1	11.3
FUEL CONSUMPTION – EMISSIONS* (directive 2004/3/EC)					
Urban cycle fuel consumption mpg (I/100 km)	34.0 (8.3)	49.6 (5.7)	56.5 (5.0)	62.8 (4.5)	52.3 (5.4)
Extra-urban cycle fuel consumption mpg (I/100 km)	56.5 (5.0)	65.7 (4.3)	76.3 (3.7)	76.3 (3.7)	72.4 (3.9)
Combined cycle fuel consumption mpg (I/100 km)	45.6 (6.2)	58.9 (4.8)	67.3 (4.2)	70.6 (4.0)	62.8 (4.5)
CO ₂ emissions (g/km)	145	112	110	105	117
Environmental classification	EURO 6	EURO 6	EURO 5+	EURO 5+	EURO 5+

^{*}Fuel consumption and CO₂ figures are obtained for comparative purposes in accordance with EC directives/regulations and may not be representative of real-life driving conditions.

Factors such as driving style, weather and road conditions may also have a significant effect on fuel consumption.

64 _ 65





