



Your way is our way.


Whatever your dreams. Wherever you're going. Whoever you want to be. The discoveries, the adventures, the challenges await. It's your journey and we'll take you there.

Hyundai. Drive your way.

It's your turn behind the wheel. Live your life and shape your future as you see fit. Our promise is to deliver first-class value through innovative technology, advanced safety features and a determination to build the highest quality cars. Our guarantee to you is your satisfaction with cars that perfectly fit your needs and lifestyle. An extensive dealer network and full warranty support means your confidence in your Hyundai need never be compromised.



Energy and good looks — the Tucson range offers you the freedom to go where you want, how you want. Choose the Tucson City's poise and economical driving for city life or the Tucson V6 AWD's power to go hard in the hills. Your choice, your Tucson.











Looking good

Designed for ever-changing lifestyles, there's a Tucson to suit you. Whether it's the adventurous V6 AWD or the sexy City, Tucson has an exciting look and feel distinctly its own. The detailed interiors are dressed in high quality fabrics and trims (including leather wrapped steering wheel and gear knob) that make every trip supremely comfortable.

There are additional features to further enhance your driving experience such as:

- Polished 5-spoke 16" alloy wheels (V6 AWD)
- Dual 5-Spoke 16" alloy wheels (City)
- Air conditioning with pollen filter
- Sturdy Roof Rails
- Auto Dusk Sensing Headlights automatically switch on/off according to ambient light level
- Trip computer measuring average fuel consumption, distance to empty, average speed and time taken.

Listen to your music, your way...

Tuscon's Bluetooth® enabled audio system allows you to play your favourite MP3 music through the convenience of a USB port. You can even connect your phone wirelessly and use the unit as a hands free device through the system's speakers.



* Only suitable for Bluetooth® compatible phones. The Bluetooth® word mark and logos are owned by Bluetooth SIG, Inc. and used by Hyundai under license.

V6: Goes the distance

The V6 AWD combines exhilarating performance and superior safety with stylish individuality. Compact and manoeuvrable around town, tough and determined off-road — with features that complement the adventurous driver. Body-coloured cladding enhances the muscular appearance, while twin chrome oval tailpipes and 5-spoke 16 inch alloy wheels add a dynamic sporty dimension. Whichever way you look at it, once you're behind the wheel, the visible promise of performance is fulfilled by a 2.7L V6 quad cam engine and All Wheel Drive.

This is the power you need... in a vehicle you'll want to show off.

City: Extra sensory perfection

We've designed the Tucson City to accommodate for your ever-changing lifestyle. The Tucson City easily transforms the powerful good looks of a SUV into a lively city car. The spacious interior has been designed for the fashion-conscious and includes contoured seating, a leather wrapped steering wheel rim and transmission gear knob adding a tactile dimension to the journey. While the Bluetooth® MP3/WMA/CD player with AM/FM tuner keeps you entertained wherever you're headed. The City Elite also features leather seats and an electric tilt or slide glass sunroof to let the fresh outside air in.









Room to move

Tucson's spacious, ergonomically-designed interiors are as practical as they are supremely comfortable. We've put everything in place so that you have space for all your items. Packing your Tucson is made easy, because our unique seat folding system enables each seat to be folded in a variety of ways, creating room for the most awkward of loads.

The clever use of space has created generous storage areas to accommodate just about anything you could possibly need on your journey. The flat cargo floor makes loading and unloading the boot easy. Other useful features include four cup holders, four bottle holders and a storage shelf under the steering column ideal for CDs and your mobile phone. The small details make a big difference such as the sunglass holder and shopping bag hooks.

Tucson's interior provides maximum convenience for your daily lifestyle needs.









^{*}Hyundai Tucson City SX in New Mid Silver is accessorised with Genuine Hyundai Roof Racks (2 Bar Set), Surfboard Carrier, Style Visors, Side Steps, Rear Spoiler, Reverse Park Assist, Towbar, Towball, Trailer Wiring Harness, Fridge and Cargo Liner (sold separately). Luggage, surfboard and bike not included.

All sold separately at additional cost.

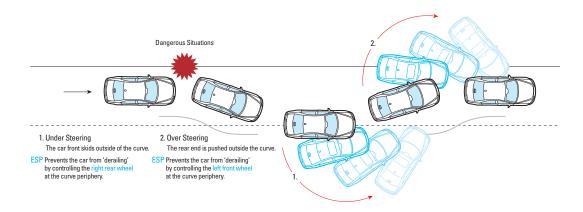
Engineered for your safety

Your safety is our priority. We've applied advanced technology to create a vehicle that provides you and your passengers with maximum protection whatever the driving conditions.

The Tucson range comes with active safety features including ESP Stability Control and Traction Control System (TCS) standard on all models, delivering the ultimate in vehicle control and road handling.

Occupant protection is assured with passive safety features throughout the cabin including side impact bars, driver and front passenger SRS airbags, front seatbelt pretensioners with force limiters and height adjustable upper mounts, along with front and rear fog lamps for improved visibility in adverse weather conditions. Tucson City Elite goes further with six airbags, including front side thorax SRS airbags and cabin length side curtain SRS airbags for front and rear passenger impact protection.

For even more protection, the Tucson SX City and SX V6 are available with an optional Protectz Pack which includes front side (thorax) and curtain airbags.



Airbags

The six airbag system standard on Tucson City Elite shields the cabin in the event of an impact, minimising any possible damage. It consists of driver and front SRS passenger airbags, front side (thorax) SRS airbags, and front and rear passenger side curtain SRS airbags.

Anti-skid Braking System (ABS)

Anti-Skid brakes (ABS) prevent the front wheels 'locking up' under heavy brake loads. This enables the driver to maintain steering control and avoid potentially dangerous situations while also minimising the total braking distance.



Brakes applied

Driver only (normal brakeforce distribution to front and rear)

Driver with passengers (with EBD) (increased brakeforce to rear only)



Driver with passengers (without EBD) (normal brakeforce distribution to front and rear

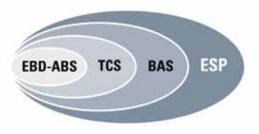


ESP Stability Control


ESP Stability Control works together with Traction Control System (TCS) to maintain vehicle control via computer electronics that use sensors to detect whether the car is travelling on its intended course. The moment it detects sliding or movement against the intended steering course, ESP automatically intervenes by reducing engine output, applies the brakes to individual wheels and even changes gear to bring the vehicle back on course.

Traction Control System (TCS)

Traction Control System (TCS) enables the driving wheels to maintain their grip on slippery or loose surfaces to provide driving force (acceleration) and steering control.











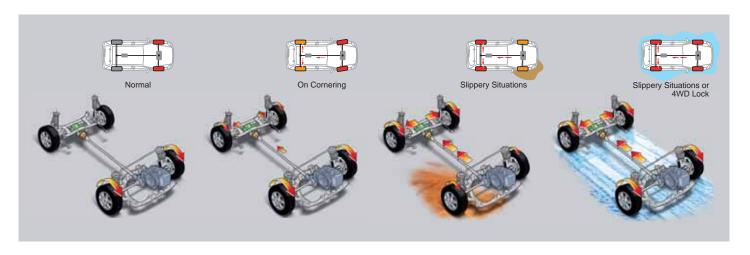


Born to perform



V6 AWD

Tucson V6 AWD is the all wheel drive that's tough when it counts. The all alloy 2.7L V6 quad cam engine boasts a maximum power output of 129kW and maximum torque of 241Nm. This power-pack has been matched to Hyundai's automatic transmission with Selectronic manual mode allowing you to change from automatic to manual with ease and precision. This transmission also features HiVec (Hyundai Intelligent Vehicle Electronic Control) which adapts to your driving style. Tucson V6 AWD delivers a braked towing capacity of 1500kg with fuel economy of 10.9 litres per 100kms¹.



All-Wheel Drive (AWD) V6 Model

Test drive Tucson's interactive torque management All-Wheel Drive system and you'll be impressed by the level of control it delivers as road conditions or torque demand changes. Tucson senses the differences and directs the power according to the best combination for all four wheels. Future focused, smart thinking.



2.0L City

The spirited City makes city driving a breeze. Choose from the 5-speed manual or the 4-speed automatic transmission with Selectronic manual mode and HiVec. The 2.0 litre Continuously Variable Valve Timed (CVVT) twin cam engine delivers 104kW of power and 184Nm of torque to enable easy manoeuvring and economic cruising. An athletic power to weight ratio delivers an excellent fuel economy of just 8.0 litres per 100kms².

¹ Source: Australian Design Rule 81/02. Tucson SX V6 Automatic; Combined 10.9L/100km, Urban 14.6L/100km; Extra 8.7L/100km. Fuel consumption will vary depending on a combination of driving habits, road conditions and the condition of the vehicle.

² Source: Australian Design Rule 81/02. Tucson City SX Manual; Combined 8.0L/100 km, Urban 10.4L/100 km; Extra 6.6L/100 km. Fuel consumption will vary depending on a combination of driving habits, road conditions and the condition of the vehicle.



Fully Featured



Dual 5-spoke, 16" alloy wheels (City)

The elegant 5-spoke, 16 inch alloy wheels with 215 section tyres are standard on the Tucson City range.



Flip up rear window

Forgotten to load something or need to access the luggage compartment without opening the whole tailgate? With Tucson's flip-up rear window nothing's a problem.



Air conditioning with pollen filter

With easy-to-use dials and buttons, the air conditioning features pollen filtration which allows you to breathe easily.



Centre console

Completely convenient, just where you need it, the front armrest opens to reveal organised space for your CDs and mobile phone.



5-spoke, 16" alloy wheels (SX V6)

The distinctive design of the 5-spoke, 16 inch alloy wheels with 235 series tyres provides better traction for on and off road conditions.



Bluetooth® Audio System

Listen to your favourite MP3 CDs with amazing clarity or talk on the phone using Bluetooth[®] wireless connectivity through the vehicle's audio system.



Cruise control

It's easy to maintain any speed limit and be fuel efficient thanks to cruise control.



Shopping bag hooks

Set exactly where you need them in the rear seat back, the shopping bag hooks keep your purchases upright and stop them from moving around.



2.0L engine (City)

Tucson City's 2.0 litre engine features Continuously Variable Valve Timing (CVVT) and the twin overhead cam has 104kW of power and 184Nm of torque to easily manoeuvre you in and out of the traffic.



Electric tilt or slide sunroof (City Elite)

Sunny days or navigation by the stars? The sunroof adds more sunlight and fresh air at the touch of a button.



Auto dusk sensing headlights

The Auto light "on/off" system senses when to turn the headlights on and off according to outside light levels, so you don't have to.



Luggage net and shelf

Securing awkwardly shaped or mobile loads isn't a problem. The luggage net keeps them simply and safely in place.

The full-width removable luggage shelf cover keeps outside eyes off your belongings.



2.7L V6 engine (SX V6)

The transverse mounted all alloy 2.7 litre quad cam V6 gives 129kW of power and 241Nm of torque in the Tucson V6 AWD models.



Trip computer

The trip computer provides drivers with information, including average litres per 100km, distance to empty, trip km, average speed and time taken.



Front seat and rear centre console cup holders

You and your rear seat passengers are never far away from your favourite beverage thanks to the conveniently located cup holders.



Luggage side tray

Clever side pockets hold your smaller items where you can see them.

Genuine Hyundai Accessories



All Genuine Hyundai Accessories are covered by Hyundai's Australian First 5 Year/Unlimited Kilometre Accessories Warranty*

Personalise your new Tucson with an exciting range of Genuine Hyundai Accessories designed and tested in accordance with Hyundai's strict safety standards to perfectly complement the vehicle's style and sophistication.

There is a range of Genuine Hyundai Accessories to suit everyone's needs, either to assist in the protection of the vehicle, enhance the look or personalise it to suit your lifestyle.

Personalise it, protect it and stylise it with Genuine Hyundai Accessories. Whoever you are, make it yours!



Hyundai Tucson City SX in New Mid Silver featured above is accessorised with Genuine Hyundai Roof Racks (2 bar set), Surfboard Carrier, Style Visors (Front pair only), Side Steps, Rear Spoiler, Reverse Park Assist, Towbar, Towbar, Towball, Trailer Wiring Harness, Fridge and Cargo Liner. All sold separately at additional cost. Luggage, surfboard and bike not included.



Headlight Protectors (Set of 2) & Bonnet Protector (Sold separately)



Style Visors (Front pair only)



Rear Spoiler



Towbar, Towball & Trailer Wiring Harness¹ (Sold separately)



Reverse Park Assist² (4 head)



Ski & Snowboard Carrier



Side Steps

Other Genuine Hyundai Accessories available include:

Dash Mat

Roof Mounted Bike Rack

Surfboard Carrier

Carpet Floor Mats (Set of 4)

Fabric Rear Bumper Protector

Fridge – 12 volt 15 litre (Only suitable for use with retractable seatbelt) Roof Racks³

Fold Down Cargo Box

Cargo Liner


^{*} All Accessories are subject to warranty conditions. Warranty only applies to purchases from 1 September 2008. See your nearest Hyundai Dealer or visit our website at hyundai.com.au for full warranty terms and usage recommendations. Accessories pictured are all sold separately at additional cost.

Maximum ball download 120kg (2.0L) or 150kg (2.7L). Towbar 500kg braked & 500kg unbraked (2.0L Manual)600kg braked & 600kg unbraked (2.0L Auto), 1500kg braked & 750kg unbraked (2.7L V6, Auto). Towbar capacity subject to regulatory requirements, Towbar design, vehicle design and towing equipment limitations.
 Park Assist Sensors are designed as driver assist function only and should not be used as a substitute for skilled driving and safe parking practices.

Park Assist Sensors are designed as driver assist function only and should not be used as a substitute for skilled driving and safe parking practices.
The area into which the vehicle is heading must be visually monitored by the driver while parking.

³ Roof Rack load capacity = 75 kg evenly distributed over 2 bars.

Stylish Finishes



Car colours are indicative only and may vary due to the printing process.

Tucson confidence



Hyundai builds each and every vehicle using state-of-the-art technology to meet the world's highest quality standards. This confidence is supported by the fact that the company now offers Australia's First 5 Year/ Unlimited Kilometre Factory Warranty¹ on all new Tucson vehicles as a standard promise of excellence. It is only because of our belief in the research and development behind every vehicle's design, the exceptional quality of materials and workmanship used in manufacturing, pre-delivery testing and an outstanding dealer network that Hyundai can back its product without any qualms, offering you complete confidence and peace of mind.

Hyundai's Australian First 5 Year Accessory Warranty



All Genuine Hyundai Accessories are covered by Hyundai's Australian First 5 Year/Unlimited Kilometre Accessories Warranty. All accessories are subject to warranty conditions. Warranty only applies to purchases from 1 September 2008. See your nearest Hyundai Dealer or visit our website at hyundai.com.au for full warranty terms and usage recommendations..

¹ The warranty extension to Unlimited Kilometres is only applicable to vehicles used for private and domestic uses and is not applicable to vehicles used for certain high mileage commercial purposes, i.e. courier, security and rental cars.

City SX City Elite SX V6

Engine	City	V6AWD	Suspension	City SX City Elite SXV6	Soun
Configuration	Cast iron block and aluminium head	Aluminium alloy block and heads	Independent McPherson struts with coil	•	MP3/
Cylinder capacity	2.0 litres (1975 cc)	2.7 litres (2656 cc)	springs and anti-roll stabiliser bar)	tuner
Namber of cylinders	Twin overhead cam, 4 valves per	Twin overhead cam shaft per bank. 4	lelescopic, gas, double acting shock absorbers (front and rear)	•	4 spe
	cylinder (Twin cam, 16 Valves)	valves per cylinder (Quad cam, 24 Valves)	Wheels & Tyres	City SX City Elite SXV6	eds 9
Maximum power	104 kW @ 6000 rpm	129 kW @ 6000 rpm	Dual 5-spoke 16" x 6.5J alloy wheels	•	Auxili
Filel System	Multi-point electronic firel injection:	Multi-point electronic fuel injection:	215/65 R16 tyres	•	OSB
	tuned for 91-92 RON ULP	tuned for 91-92 RON ULP	5-spoke 16" x 6.5J alloy wheels	1	Bluet
Bore x stroke	82.0 mm × 93.5 mm	86.7 mm × 75.0 mm	235/60 R16 tyres	• 	Bluete
Transmission	City	V6AWD	Spare full size tyre on standard alloy	•	capak
Drive train arrangement	Tranverse front mounted driving front	Tranverse front mounted driving	wheelrim		Secui
	wheels	front and rear wheels. Electronically	Active Safety	City SX City Elite SXV6	Centr
		controlled on-demand All-wheel	Anti-skid Braking System (ABS	•	tailga
		centre differential lock for 50/50	4 channel		Keyle
	ı	front/rear drive	Electronic Brakeforce Distribution	•	Engin
Manual	5 speed		O V O)		Occu
Automatic	4 speed selectronic automatic with HIVec (Hyundai intelligent Vehicle electronic		Brake Assist System (BAS) ESP Stability Control	• •	Powe
	control) – adaptive to driver style, with overdrive lockout and lock up torque converter		Traction Control System (TCS)		down Tilt-ac
Gear ratio	Manual/Automatic	Automatic	Front tog lamps	•	With
1st	3.636/2.842	2.842	Rear fog lamps	•	Slide
2nd	2.056/1.529	1.529	Rear high mount centre stop lamp	•	Sunvi
3rd	1.296/1.000	1.000	Warning lights (seatbelt, door ajar,	•	Cruise
4th - :	0.943/0.712	0.712	check engine)	•	Batte
5th	-/869.0	((Day/night rear view mirror	•	when
Heverse Circuit and Articles	3.455/2.480	2.480	Auto dusk-sensing with override	•	Front
Stocking	4.333/4.028	4.042 V6 AMD	switch		sungl
Type	Power assisted rack and pinion with steering wheel tilt adjustment	Bering wheel tilt adjustment	Passive Safety	City SX City Elite SXV6	Soft a
Column	Energy absorbing dual collapsible steering column	ring column	Airbags		and t-
Minimum turning circle diameter between kerbs	10.8 metres		Driver and front passenger	•	Leath
Number of steering wheel turns lock to lock	3.06		SRS airbags		Leath
Brakes	City	V6AWD	Uriver and front passenger side (thorax) SBS airbads		and tr
General Front	200 mm vonted diege	Duardiagonal, spiri circuit, power assisted with Electronic Brakerorce Distribution (EBD).	Front and rear passenger side curtain		Cabin
Rear	262 mm solid discs (284 mm solid disc on V6 AWD)	c on V6 AWD)	SRS airbags		Elega Spe
Dimensions	City	V6 AWD	Body		stage
Exterior			Side impact intrusion bars in all doors	•	rearv
Length/Width/Height	4325/1795/1730 mm	4325/1830/1730 mm	Impact absorbing bumpers	•	3 root
Wheelbase/Wheel tread - front/rear	263U/1540 mm	263U/155Umm	Child safety rear door locks	•	hange
Nilnimum ground clearance (based on kerb weight) Approach/departure/ramp break over angle	186 mm 28.2/31.9/19 degrees	186 mm 28.2/31.9/19 degrees	Anti-submarining front seat pans	•	5-stag
Interior			Seatbelts		3×12
Head room front/rear	102	1023/986 mm	Pretensioners, load limiters and		and re
Leg room front/rear	107	1070/945 mm	height-adjustable upper mounts on	•	III
Shoulder room front/rear	143.	143//1430 mm	front seatbelts		Trip o
Cargo overall length/height	132	1320/918 mm	s point retractable seatbelts for all occupants	•	km, d
Cargo overall width (between wheel arches)		1000 mm	Seating		avera
Cargo volume: seats up/down	644/1856 SAE litres;	644/1856 SAE litres; 325/805 litres (VDA 213/214)	3 child seat anchor point brackets in rear	•	Dual
Weight	City	V6 AWD	Height-adjustable head restraints		
Kerb/GVM Manual	1559/2200 kg 1554/2200 kg		Exterior Styling	City SX City Elite SXV6	and c
Towing Capacity	City	V6AWD	Body-colour door mirror shells/door		500/4L
Unbraked trailer	500 kg (Manual)/600 kg (Automatic)	750 kg	handles	•	n-dol
Braked trailer	500 kg (Manual)/600 kg (Automatic)	1500 kg	Electric tilt or slide glass sunroof (with	•	sebal
Maximum towball weight	120 kg	150 kg	interior sliding blind)		V. C.
Roof cross bars load limit	75 kg	75 kg	Twin chrome oval exhaust outlets	• 	
ruel rigures ADR8 1/02	Manual Automatic	Vocavo	Body coloured protective cladding on	•	неат
Combined (L/100km)	H	10.9	lower door and wheel arches matching front and rear bumper	l 	Interi
Urban (L/100km)		14.6	Roof rails	•	Delay
Extra (L/ 100km) CO_ (Combined) (g/km)	190 220	8.7	Front and rear mud flaps	•	Indivi
Fuel tank capacity (L)		65	Rear roof mounted 'bee-sting' aerial	•	map

	100	Circle Civ.	STATE OF THE STATE	20 20 20	
	City	V6 AWD	on City SX City Elite	Ti	Storage Solutions CIT
uration	Cast Iron block and aluminium head	Aluminium alloy block and heads	Independent McPherson struts with coil	MP3/WMA/CD player with AM/FM	Front seat back pocket
er of cylinders	4 in-line DOHC	6 in "V"	shock	4 speakers	Centre floor console with twin storage bins and height-adjustable padded
system	Twin overhead cam, 4 valves per	Twin overhead cam shaft per bank, 4	•	6 Sopeakers including tweeters	arm rest
JOYNOU COLL	cylinder (Iwin cam, 16 Valves)	valves per cylinder (Quad cam, 24 Valves)	Wheels & Tyres City SX City Elite SXV6	Acei triodi visiti in	2 cup holders in front centre floor console
num torque	184 Nm @ 4500 rpm	241 Nm @ 4000 rpm	Dual 5-spoke 16" x 6.5J alloy wheels — —	USB audio input	Fold down rear armrest with twin
ystem	Multi-point electronic fuel injection:	Multi-point electronic fuel injection:	215/65 R16 tyres —	Bluetooth® media connectivity	Cup noiders Man pockete with bottle bulges in all
stroke e	tuned for 91-92 RON ULF 82.0 mm × 93.5 mm	tuned for 91-92 ROIN OLF 86.7 mm x 75.0 mm	5-spoke 16" x 6.5J alloy wheels — — — —	Bluetooth® handsfree mobile	door trims
ession ratio	10.1:1	10.0:1	235/60 R16 tyres — — —	connectivity with phonebook	3 shopping bag hang hooks (front
nission	City	V6AWD	Spare full size tyre on standard alloy wheel rim	capabilities capabilities	passenger console, 2 on rear seat backs)
rain arrangement	Iranverse front mounted driving front wheels	Iranverse front mounted driving front and rear wheels. Electronically	Active Safety City SX City Elite SXV6	cking including	divider
		controlled on-demand All-wheel	ng System (ABS	tailgate	Centre fascia ticket holder/card slot
		centre differential lock for 50/50	4 channel Flaveronin Brakaforca Dietrihution	Keyless entry with alarm	Storage compartments under door pull
The state of the s	55	front/rear drive	(EBD)	•	nandles and in centre dash Retractable cardo area security blind
atic	4 speed selectronic automatic with HiVec		Brake Assist System (BAS)	Occupant Comfort City SX City Elite SX V6	with forward flaps
	(Hyundai intelligent Vehicle electronic control) – adaptive to driver style, with	HiVec (Hyundai intelligent Vehicle electronic control) – adaptive to driver	ESP Stability Control	Power windows with one-touch auto down function	Rear elasticised storage net with flat or
	overdrive lockout and lock up torque	style, with overdrive lockout and lock up	Traction Control System (TCS)	Tilt-adjustable driver's seat cushion	Storage compartments with elastic net
ratio	Manual/Automatic	Automatic	Front fog lamps	with lumbar support	in side wall of cargo area
	3.636/2.842	2.842	Rear fog lamps	Slide out sun extension covers on	Storage shelf under steering column
	2.056/1.529	1.529	Rear high mount centre stop lamp	Cruise control, steering wheel stalk	Storage compartments under cargo
	1.296/1.000 0.943/0.712	1,000	Warning lights (seatbelt, door ajar, eheck engine)	mounted	area floor cover
	-/869.0		Day/night rear view mirror	Battery saving automatic headlights off	
99	3.455/2.480	2.480	Auto dusk-sensina with override	when ignition key removed	Universal Carnot Floor Mate
frive ratio	4.333/4.626	4.042	switch	Front overhead console with sunalasses holder	(Set of 4)
bu	V6 AVVI. Power assisted rack and ninion with steering wheel tilt adjustment	V6 AWD	Passive Safety City SX City Elite SXV6	Soft alloy look centre fascia surround	Tailored Carpet Floor Mats (Set of 4)
g	Energy absorbing dual collapsible steering column	on column	Airbags	and t-bar console insert	Rubber Floor Mats (Set of 4)
um turning circle diameter between kerbs	10.8 metres)	Driver and front passenger	Leather seats — — — —	Dash Mat
er of steering wheel turns lock to lock	3.06	Greek Co.		Leather wrapped steering wheel rim	Cargo Liner
S	City Dual-diagonal colit circuit power accieted	City V6 AWD Distribution Release City (Rep.)	Uriver and mont passenger side (thorax) SRS airbags	and transmission shift knob	Fabric Rear Bumper Protector
ō	280 mm vented discs	Will Election of analysis of the Control of the Con	Front and rear passenger side curtain	Cabin Hoof-mounted fuel filler flap	Fold Down Cargo Box
	262 mm solid discs (284 mm solid disc on V6 AWD)		rbags	5 speed intermittent on front, three	Fridge = 12 V 15 L (Only suitable for use
sions	City	V6AWD	Body	stage wipe modes on front wipers and	with retractable seatbelly
Or NAVE ALL VILLE STATE	000000000000000000000000000000000000000	COTE (COOK) TOOK	Side impact intrusion bars in all doors	rear wipers	Hoadlight Drottortors (Cat of 2)
n/Width/Height hase/Wheeltread = front/rear	4325/1/95/1/30 mm 2630/1540 mm	4325/1830/1/30 mm 2630/1550 mm	Impact absorbing bumpers	3 roof assist grips, rear with coat	Regardent Protectors (set of Z)
um ground clearance (based on kerb weight)	186 mm	186 mm	Child safety rear door locks	nanger mooks 5-stade adjustable rear	Style Visors (Front pair only)
ach/departure/ramp break over angle	28.2/31.9/19 degrees	28.2/31.9/19 degrees	Anti-submarining front seat pans	seat backs	Side Steps
or .), CCC+		Seatbelts	3 x 12 volt power outlets: front, centre	Towbara
foom front/rear	1023/2	1023/986 mm 1070/945 mm	Pretensioners, load limiters and	and rear	Towball – 50 mm chrome
der room front/rear	1437/1	1437/1430 mm	neignredjustable upper mounts on front seatbelts	Illuminated ignition keyhole surround	Trailer Wiring Harness (Includes
om front/rear	1330/1	1330/1300 mm	3 point retractable seatbelts for all	Irip computer with average litres/ 100 km, distance to empty, trip km,	flat pin)
overall width (between wheel arches)	1000	1320/918 mm 1000 mm	occupants	average speed and time taken	7 Pin Large Round Adaptor
volume: seats up/down	644/1856 SAE litres; 32E	litres (VDA 2	3 child ceat anchor point brankets in rear	Dual tone horn	Chrome Wheel Nitts
it	City	V6 AWD		Illuminated vanity mirrors with covers	However I not Ninte (Set of 4)
SVM Manual	1539/2200 kg 1554/2200 kg	1666/2220 kg	City SX City Elite S:	and card slots in both sun visors	Styling
g Capacity	City	V6 AWD	mirror shells/door	Ton-hippad selected frein shalted with	Rear Spoiler
<ed td="" trailer<=""><td>500 kg (Manual)/600 kg (Automatic)</td><td>750 kg</td><td>handles</td><td>separately openable rear glass</td><td>Roof Racks and Lifestyle</td></ed>	500 kg (Manual)/600 kg (Automatic)	750 kg	handles	separately openable rear glass	Roof Racks and Lifestyle
d trailer	500 kg (Manual)/600 kg (Automatic) 120 kg	1500 kg	Electric tilt or slide glass sunroof (with — — — — — — — — — — — — — — — — — — —	Interior Ventilation City SX City Elite SX V6	Roof Racks4 (2 bar set)
ross bars load limit	75 kg	75 kg	Twin chrome oval exhaust outlets — — —	Air conditioning with pollen filter	Roof Rack Locks (Set of 4)
igures ADR81/02¹	City	V6AWD	Body coloured protective cladding on	o rear seat floor	Roof Mounted Bike Rack
ned (I /100km)	Manual Automatic	Automatic 10.9	lower door and wheel arches matching — — —	Interior Lighting City SX City Elite SX V6	Snow Pro Ski Carrier
(L/100km)	Ì	14.6	front and rear bumper Roof rails	Delayed fade-out interior lights	Surfboard Carrier
[L/100km)		8.7	Front and rear mud flaps	Interior door open lights	First Aid Kit (4 Pocket)
Combined) (g/km) ank capacity (L)	190 220 58 58	259	Rear roof mounted 'bee-sting' aerial	Individual driver and front passenger map lights in overhead console	Reverse Park Assist ⁵ (4 head)

SX V6

City SX City Elite

0

0000000

0000000

000000

000000 0 0000

00000000000

00000000000

0

0

0

00000

00000

00000

0 0

0 0

0 0

* Source: Australian Design Rule 81/02 static laboratory combined average city. & highway cycle test. Fuel consumption will vary depending on a combination of driving habits and the condition of the vehicle. * All Genuine Hyundai Accessories are subject to warranty Accessories are subject to warranty terms and the condition of the vehicle. * All Genuine Hyundai Comman Told Company Com

