



#### **OUR PROMISE**

When you buy a Mitsubishi Outlander, or any vehicle from our range, you're buying a vehicle that's backed by world-class research, technical innovation, and leading performance. In every area of our business, we're continually focussed on four key values. By following these values, we never fail to create superior vehicles that people love.



#### STREET PRESENCE

We design attention grabbing vehicles with real street presence. We're focussed on delivering vehicle design that not only defines the best in innovation but embodies the essence of genuine performance, handling dynamics and absolute driving pleasure.



### ADVANCED TECHNOLOGY

We'll continue to develop ground-breaking technology that focuses on better control, performance and lifestyle. This includes innovations such as our MIVEC engine technology, our INVECS Smart Logic transmission system and our leading Mitsubishi Multi Communication System.



### DRIVER CONFIDENCE

We're committed to raising the bar in terms of safety. Outlander delivers with the Mitsubishi All Terrain Technology (MATT™) package and Super All Wheel Control (S-AWC) on V6 models providing advanced control, traction and stability systems for the peace of mind of all occupants.



We'll constantly strive to deliver the ultimate customer experience at all times. This is reflected by the Mitsubishi Diamond Advantage, Australia's best new car warranty, capped price servicing and customer care, by our feature-packed vehicles, and our ongoing commitment to making our vehicles more cost effective and fuel efficient.







Whether you're zipping around town, or heading away with friends for the weekend, Outlander will always deliver the ultimate in interior comfort and style.

The seats have been designed with ergonomics in mind, so you and your passengers can stay comfortable how ever long the journey. The leather front seats are even heated, which is ideal for those cold winter early morning starts. Add to this the availability of a leather look dash and door trim to give you a premium interior feel.

Inside, there is plenty of room for you and all of your passengers and luggage.

As the driver, you also benefit from innovation at your finger tips including the Mitsubishi Multi Communication System (MMCS) which controls a raft of features including GPS as well as displaying useful vehicle information. Cruise control will help you relax on the open road, and audio controls mounted on the leather steering-wheel mean setting the track to your active life couldn't be easier.

ENJOY TAKING ON LIFE
WITH THE HELP OF THE OUTLANDER'S
STYLISH INTERIOR
AND ADVANCED TECHNOLOGY.



# EQUIPPED WITH SUPERIOR ENGINE TECHNOLOGY HELPING YOU STAY IN CONTROL

NO MATTER WHAT THE CONDITIONS OUTSIDE.

WITH THE CHOICE OF TWO POWERFUL AND
EXTREMELY FUEL-EFFICIENT MIVEC ENGINES
YOU CAN ENJOY EXCELLENT

FUEL EFFICIENCY, LOW EMISSIONS, WITHOUT COMPROMISING ON

DRIVABILITY OR POWER.

#### **MIVEC ENGINES**

With Mitsubishi's MIVEC Engine technology (Mitsubishi Innovative Valve timing Electronic Control) Outlander has a lighter engine with intelligent valve timing technology. This delivers fuel efficiency and lower emissions, yet still provides excellent driveability and towing power. It minimises fuel consumption at lower revs while increasing airflow at high revs for greater power and performance.



#### 2.4L MIVEC ENGINE

Choose the 2.4 litre 4 cylinder MIVEC engine for economical performance.

- 125kW of power
- 226Nm of torque
- 5 speed manual or CVT automatic

#### CONTINUOUSLY VARIABLE TRANSMISSION (CVT)

CVT offers infinitely variable gear ratios that allow the engine to always operate at optimum RPM, irrespective of the vehicle's speed. This maximises power and economy helping to ensure a smooth, stable ride with seamless gear changes.



#### 3.0L V6 MIVEC ENGINE

Choose the powerful 3.0 litre V6 MIVEC engine for superior performance.

- 169kW of power
- 291Nm of torque
- 6 speed automatic with Smart Logic

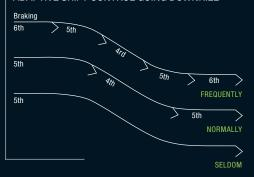
#### SMART LOGIC

The Smart Logic transmission system learns and adapts to each driver's preferences by recording engine and foot brake data. The control logic then adapts the gearshift timing to suit your style. This means it adapts to your driving style.

#### ADAPTIVE SHIFT CONTROL DURING ACCELERATION



#### ADAPTIVE SHIFT CONTROL GOING DOWNHILL







#### SPORTS MODE AUTOMATIC TRANSMISSION

Available across both engines, Sports Mode means you can switch between the ease of an automatic and CVT auto or enjoy the control of a manual without a clutch. The clutch free operation reduces the rev and torque loss usually associated with engaging gears, meaning you can maintain momentum in off-road situations.

#### COMPARISON OF SHIFT RESPONSE



Available on both engines

#### PADDLE GEAR SHIFTS

When the gear shift is in Sports Mode position, paddles on the Outlander steering wheel allow you to make lightening quick gear changes without your hands leaving the wheel.

#### CONTINUOUSLY VARIABLE TRANSMISSION



Drive Pulley

Steel Belt

Driven Pulley



LOW RANGE HIGH RANGE

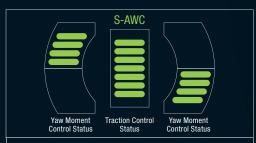


Mitsubishi constantly brings you the latest in superior safety and four wheel drive technology. Outlander boasts MATT<sup>™</sup> (Mitsubishi All Terrain Technology). A sophisticated combination of many four wheel drive and safety systems, designed to work together to deliver you the versatility and peace of mind to enjoy all an active life offers. Whether it's within the hustle and bustle of the city or enjoying the freedom of a weekend escape Outlander has the whole package.



### SUPER ALL WHEEL CONTROL (S-AWC)

The constant All Wheel Drive V6 comes with the S-AWC system, which provides greater cornering control, traction and improved stability. S-AWC integrates Active Front Differential, Yaw Rate Feedback Control, Active Stability Control and Anti-lock Braking System to provide optimal handling on all road surfaces. Switch instantly at speeds of up to 100km/h between 'Tarmac' for paved roads, 'Snow' for when roads can become slippery and 'Lock' for steady control on rougher roads.



#### S-AWC DISPLAY

This displays the selected control as well as the status of driving torque control to the right and left front wheels. This is according to left or right hand turning. The status of driving torque to the front and rear wheels is then displayed in the centre of the meter.



#### ACTIVE FRONT DIFFERENTIAL (AFD)

Using the electronically controlled clutch the AFD limits speed difference and controls driving force distribution between the right and left front wheels. This provides a higher level of cornering and stability performance and enables quicker automatic response for changes in road surfaces.

#### YAW RATE FEEDBACK CONTROL

Processing driving information this system has an enhanced calculating speed and accuracy to provide optimal control of the front differential and electronically controlled coupling. If unstable vehicle behaviour is detected the system adjusts driving force to four wheels, delivering better stability.



### ALL WHEEL CONTROL (AWC)

With the Outlander's 2.4 litre 4-cylinder comes AWC, which allows you to switch instantly at speeds of up to 100km/h between '2WD' for fuel efficiency, '4WD' for increased traction on sandy or gravel roads and 'Lock' for when roads can become unpredictable.

### ELECTRONICALLY CONTROLLED COUPLING (ECC)

The ECC within the rear differential distributes driving force to the rear wheels depending on the driving conditions. This automatically increases driving performance.

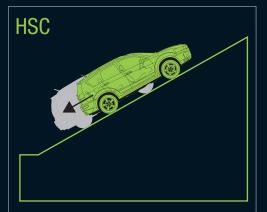
# PEACE OFMIND

EVERY TIME YOU SIT BEHIND THE WHEEL. THE OUTLANDER FEATURES SEVERAL IMPORTANT SAFETY INNOVATIONS

YOU AND YOUR PASSENGERS-IN ADDITION TO MITSUBISHI'S LEADING MATT™ SYSTEM. WHICH ENSURES A STEADY AND STABLE RIDE.

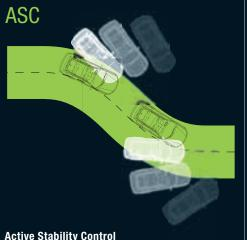


Mitsubishi's unique 4WD and safety technology.



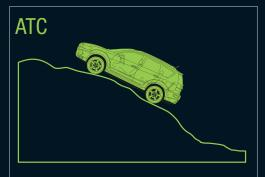
#### **Hill Start Control**

This technology makes it easier to start off a steep uphill slope by preventing the vehicle from rolling backwards. It maintains the braking force for two seconds while you move your foot from the brake to the accelerator.



#### **Active Stability Control**

Maintains stability and control when cornering, by automatically recognising under-steer and over-steer. It applies brakes to the appropriate wheels to keep you online through corners.



#### **Active Traction Control**

Helps you maintain traction on the most slippery or rugged of surfaces. This intelligent system automatically controls the engine output, so driving wheels are prevented from spinning. Sensing loss of traction in an independent wheel, it applies braking force to that wheel and sends extra power and torque to other wheels with traction to keep you moving.







#### Multi-mode Anti Lock Braking System


This allows you to manoeuvre around objects under heavy braking conditions. Outlander's intelligent 4-channel, 4-sensor braking system works in conjunction with the drive mode to monitor different wheel speeds and activate brakes to individual wheels when required to deliver superior control.





#### **Electronic Brakeforce Distribution**

This technology reduces stopping distances by detecting passengers or heavier loads and automatically increases rear-braking force.



# with Adaptive Front Lighting System

Clever self levelling HID headlamps offer brighter illumination for night time driving and AFS provides increased illumination of corners when the car is turning.



#### **SRS AIRBAGS**

To provide ultimate protection in the event of a frontal collision, the Outlander range is fitted with driver and front passenger Supplementary Restraint System (SRS) airbags, with side and curtain airbags available across the range.

#### RISE SAFETY

RISE, Mitsubishi's Reinforced Impact Safety
Evolution body design system with integrated
chassis, is a highly rigid one-piece shell. The
super strength cabin will cocoon your family and
provide outstanding protection in the event of an
accident. The RISE body integrates a rigid ladder
frame, side impact bars, and collision absorbing
joints to keep you safe. An aluminium roof reduces
weight and lowers the centre of gravity for greater
stability and better cornering, offering a sedanlike driving experience.



### REVERSING CAMERA & REVERSING SENSORS

The MMCS reversing camera supports the driver's rear field of view, automatically appearing on screen when the reverse gear is engaged. In conjunction with the reversing sensors, which alert you when you are getting close to objects, it makes parking in tight spots a breeze. It also offers safety and peace of mind when you are backing in and out of driveways.





Help you stay focused on the road at all times. A sensor on the windscreen automatically sends a signal to your lights and they will turn on when it gets dark or when you're travelling through a tunnel.









#### **AUTO RAIN SENSING WIPERS**

A sensor automatically detects moisture on the windscreen and according to the amount of rain present the system will activate the wipers at the appropriate speed.



## FITS WITH YOUR

# WAY OF LIFE

WHETHER CARRYING A CAR-FULL OF PEOPLE, CARGO OR BOTH.

IT'S AS BIG ON INNOVATION

AS IT IS ON SPACE.

SEATS MOVE AND FOLD AWAY EFFORTLESSLY. THE LARGE LUGGAGE SPACE MEANS BULKY ITEMS GO IN EASILY AND LOADING UP IS A BREEZE.



### FLEXIBLE, SMART STORAGE

Clever storage areas throughout the cabin ensure there's plenty of room for everything you could need. It includes a range of smart storage options, including front and rear cup holders, rear underfloor storage, and even a hot-cold thermo box — so you can keep drinks warm or cool.



### SMART KEY

Smart Key is Mitsubishi's advanced security transmitter, which means completely key-less operation. Thanks to Smart Key, Outlander can recognise the key within a 70cm radius. So, you can lock and unlock the doors, open the tailgate and even start the engine, all whilst the Smart Key is still tucked in your pocket or bag. The days of searching and fumbling for keys are no longer in your new Outlander.





### FIT UP TO SEVEN PEOPLE WITH EASE

Outlander offers the option of a third row seat – which means you can comfortably seat up to seven passengers.

### **EASY LOADING REAR TAILGATE**

Loading up just got a whole lot easier. A strong and convenient fold-down tailgate gives a lower load-in height so bulky items fit and slide in more easily.



# CREATE MORE SPACE WITH THE TOUCH OF A BUTTON

The Outlander features unique, electronic roll-and-tumble seats — which roll forward to create vast interior storage space. This makes it incredibly easy to throw in items like bikes, prams, surfboards, bulky packages, or luggage – all with the flick of a switch. In fact, once the seats are folded back, there's a massive 1691 litres of storage volume.

At the rear of the Outlander, there is a cargo blind which can add extra security and help you keep precious luggage hidden away when you need it.







# HANDLING IT WITH STYLE.

OUTLANDER HAS A RAFT OF NEXT GENERATION

TECHNOLOGY TO MAKE YOUR

# ACTIVE LIFESTYLE

MUCH EASIER

FROM HANDS FREE BLUETOOTH® 2.0 MOBILE PHONE OPERATION, SO YOU CAN TALK WITHOUT HAVING TO PULL OVER, USB AND IPOD CONNECTIVITY SO YOU CAN LISTEN TO YOUR FAVOURITE TRACKS AND THE STATE OF THE ART MITSUBISHI MULTI COMMUNICATION SYSTEM (MMCS) THAT ALLOWS YOU TO STAY IN GREATER CONTROL OF YOUR ACTIVE LIFE.

# MULTI INFORMATION DISPLAY

The LED Multi Information
Display provides handy
vehicle information such
as fuel consumption, a
trip computer and outside
temperature functions.
You can configure the
display to show you exactly
the information you want.







#### CONNECT YOUR OWN MUSIC

Incorporating the latest technology to make every drive a pleasure, the Outlander is iPod compatible – which means you can connect and charge your iPod/MP3 player. Got your favourite music stored on a USB? The Outlander is USB compatible – so you can connect and play MP3s wherever you like.

# MITSUBISHI MULTI COMMUNICATION SYSTEM (MMCS)

MMCS is an integrated communication and media system that provides satellite navigation, audio control, DVD function and a host of other features, controlled via the 7" full colour in dash touch screen. MMCS allows you to customise features such as dusk sensing headlamp sensitivity, wiper speed and room lamp shutdown delay.





# VOICE ACTIVATED BLUETOOTH® PHONE CONNECTIVITY

Outlander has the latest hands-free phone system technology, with voice activated Bluetooth® phone connectivity. This allows you to make calls with simple voice commands and receive them at the touch of a button. All this is integrated through the vehicle's audio system, allowing you to stay focused on the road. Bluetooth® 2.0 also allows you to stream songs straight from your compatible mobile.

#### ROCKFORD FOSGATE® STEREO SYSTEM

Delivering a massive 710 watts with 9-surround sound speakers and integrated 10-inch subwoofer, Outlander has the sound to match its looks.





#### REAR ENTERTAINMENT DVD SYSTEM

Outlander rear seat passengers can enjoy sophisticated in-car entertainment with their very own 9-inch full colour DVD screen. Games console compatible, it includes one set of infra red cordless headphones. As the passengers watch a DVD, the rest of the car can listen to the music, or simply tune out and take in the surrounding scenery.

MITSUBISHI DIAMOND ADVANTAGE

# AUSTRALIA'S BEST NEW CAR WARRANTY AND CUSTOMER CARE

WHEREVER YOUR ROAD TAKES YOU, WE'LL BE RIGHT THERE WITH YOU. IT'S PART OF OUR COMMITMENT TO ENSURING YOU ENJOY COMPLETE DRIVING PLEASURE WHENEVER YOU GET BEHIND THE WHEEL OF YOUR MITSUBISHI. NOTHING DEMONSTRATES THIS COMMITMENT BETTER THAN OUR

### UNIQUE DIAMOND ADVANTAGE

CUSTOMER CARE PACKAGE.



Mitsubishi Motors Australia Limited offers a 10 year/ offers a 10 year/ (whichever comes first) non-transferable Powertrain Warranty, a 5 year/130,000km (whichever comes (whichever comes first) non-transferable (whichever comes (whichever comes for the location of your  Mitsubishi Motors Australia Limited offers a 10 year/  160,000km (whichever comes first) non-transferable (whichever comes for the location of your  Mitsubishi offers one of Australia's best service intervals of 12 months/15,000 km (whichever comes first) Regular scheduled servicing ensures the long-term of Australia's best service intervals of 12 months/15,000 km (whichever comes first). Regular scheduled servicing ensures the long-term of Australia's best service intervals of 12 months/15,000 km (whichever comes first). Regular scheduled servicing ensures the long-term reliability and safety of Australia's best service intervals of 12 months/15,000 km (whichever comes first). Regular scheduled servicing ensures the long-term reliability and safety of Australia's best service intervals of 12 months/15,000 km (whichever comes first). Regular scheduled servicing ensures the long-term reliability and safety of Australia's best service intervals of 12 months/15,000 km (whichever comes first). Regular scheduled servicing ensures the long-term reliability and safety of Australia's best service intervals of 12 months/15,000 km (whichever comes first). Regular scheduled servicing ensures the long-term reliability and safety of Australia's best service intervals of 12 months/15,000 km (whichever comes first). Regular scheduled servicing ensures the long-term reliability and safety of Australia's best service intervals of 12 months/15,000 km (whichever comes first). Regular scheduled servicing ensures the long-term reliability and safety of Australia's best service intervals of 12 months/15,000 km (whichever comes first). Regular scheduled servicing of Australia's best service intervals of in Australia with our scheduled regularly by skilled Mitsubishi m	new backing of Swann
first) New Vehicle Warranty and a 5 year Perforation Corrosion Warranty on all Mitsubishi cars and light commercial vehicles. Service conditions apply. See your dealer for details.  Toadside service offers assistance, repairs, towing and storage. Our Premium Roadside Assist clients also enjoy the added benefits of accommodation, medical and transport facilities. Service conditions apply.  Toadside service offers assistance, repairs, towing and storage. Our Premium Roadside Assist clients also enjoy the added benefits of accommodation, medical and transport facilities. Service conditions apply.  Toadside service offers assistance, repairs, towing and storage. Our Premium Roadside Assist clients also enjoy the added benefits of accommodation, medical and transport facilities. Service conditions apply.  Toadside service offers assistance, repairs, towing and storage. Our Premium Roadside Assist clients also enjoy the added benefits of accommodation, medical and transport facilities. Service conditions apply.  Toadside service offers assistance, repairs, towing and storage. Our Premium Roadside Assist clients also enjoy the added benefits of accommodation, medical and transport facilities. Service conditions apply.  Toadside service Toadside Service Program also helps protect your car's resale value.  Finance Limited.  Toadside Service Program also helps protect your car's resale value.  Founds:  Conditions apply.  Finance Limited.  Toadside Service and meet Mitsubishi and our Scheduled Service Program also helps protect your car's resale value.  Finance Limited.	tive Mitsubishi Motors Australia Limited, Mitsubishi owners tors can choose between vehicle and personal

Conditions apply. See your Dealer for full details.



### mitsubishi-motors.com.au

Specifications and features may vary by model. Please refer to the Specifications Booklet enclosed or mitsubishi-motors.com.au for full information.

As features can change without notice, confirm the equipment level of your vehicle with your Mitsubishi dealer.



# MITSUBISHI OUTLANDER - KEY FEATURES BY MODEL



### LS

#### Mechanical

2.4L 4cyl DOHC 16 valve MIVEC Engine 5 speed manual transmission Optional Continuously Variable Transmission (CVT auto) with INVECS III Smart Logic and 6 step Sports Mode All Wheel Control 4WD system (AWC) Centre differential with viscous coupling unit Power steering

#### **Exterior**

16" Alloy wheels Body colour door mirrors Body colour bumper Rear roof spoiler with high mount stop lamp Rear mudflaps Silver roof rails

#### Interior

Leather bound steering wheel Leather bound gearshift Door trim cloth inserts Scuff plates Carpet floor covering

#### Comfort

Air conditioning
Pollen filter
Tilt adjustable steering column
Side and rear window demisters
Driver's foot rest
Passenger assist grips

#### Convenience

Cruise control
Keyless entry
Power windows front and rear (driver auto down)
Power door mirrors
Variable intermittent windscreen wipers
Intermittent rear wiper and washer

Steering wheel audio controls Accessory power socket (3-cargo, console and

instrument panel) Front map lamps

Cargo area lamp

Interior lamp with time delay lanition key cylinder illumination

Door courtesy lamps

Ashtray

Digital clock

Driver and passenger sunvisor with ticket holder

and illuminated vanity mirror

High contrast instrument meter

Tachometer

Headlamps on warning

#### Storage

Glovebox – illuminated and lockable Upper and lower glovebox Floor console with storage box and lid Door pockets – front and rear Cup holders Bottle holders in front doors Coat hook Seat back pocket – passenger Rear underfloor storage Cargo tie down hooks (4) Split tail gate

#### Seating

Cloth seat trim

Front seats

**Bucket seats** 

Slide and recline adjustment

Driver height adjustment

Height adjustable headrests

Second row seats

60:40 split folding function

Slide and recline adjustment

One touch roll away seats Centre armrest with cupholders

Height adjustable headrests (3)

#### Audio & Media

Electronic tune AM/FM radio/CD/MP3 player 6 speakers (includes 2 tweeters) Audio input jack

USB audio input² (available from October

09 production)

Multi information display – includes trip computer, outside temperature, average fuel consumption

#### Safety

Driver & front passenger SRS airbags Anti-lock Braking System (ABS)

Electronic Brakeforce Distribution (EBD)

Active Stability Control (ASC)

Active Traction Control (ATC)

Hill Start Control (HSC – auto models only)

Reinforced Impact Safety Evolution (RISE) body

Side door impact beams

3 point Emergency Locking Retractor (ELR) seatbelts (all seating positions)

Auto Locking Retractor (ALR) seatbelts on outbound rear seats

Front seatbelt pretensioners & force limiters

Front seatbelt height adjustable shoulder anchorages Seatbelt warning lamp – driver & front passenger

Child proof rear door locks

Child restraint anchorage points (3)

Power brake booster with emergency brake assist system

#### Security

Anti-theft encrypted engine immobiliser

Theft protection alarm

Steering lock

Diamond Advantage roadside assistance – 5 years

#### **Options**

Side SRS airbags (driver & front passenger) & curtain SRS airbags

Third row seats – CVT only

(includes side & curtain airbags)

Front facing reclining bench

Stows under floor

Increase seating capacity to 7







### XLS (Features Additional to LS)

#### Mechanical

Continuously Variable Transmission (CVT) INVECS III Smart Logic with 6 step Sports Mode Paddle gearshifts

#### **Exterior**

18" 7 spoke alloy wheels Chrome grille Front fog lamps Chrome exhaust tip Privacy glass Headlamp washers Silver door handles

#### Interior

Alloy sports pedals Chrome interior door handles Leather look dash trim panel and door trim inserts Dark silver accent panel

#### **Comfort & Convenience**

Climate control air conditioning Smart key Warm and cool box

#### Seating

Sports cloth seat trim

#### Audio & Media

In dash 6 CD changer Bluetooth® hands free phone operation¹ Bluetooth® 2.0 wireless data transfer²

#### Safety & Security

Side SRS airbags (driver & front passenger) & curtain SRS airbags Reverse parking sensors Door mirrors with integrated turn indicator Adaptive Front lighting System (AFS) High Intensity Discharge (HID) headlamps Cargo blind Diamond Advantage premium roadside assistance – 5 years

#### **Luxury Option Pack**

Premium 18" 7 spoke alloy wheels Chrome: door handles, side sill garnish, side window garnish, rear garnish Electric sunroof with slide and tilt Rockford Fosgate® premium 710 watt audio with 9 speakers and 10-inch subwoofer Rear seat entertainment system with remote control and headphones (1 set)
Mitsubishi Multi Communication

Mitsubishi Multi Communication
System (MMCS)<sup>2</sup> – includes satellite
navigation

Leather seat facings

Power driver seat Heated front seats

Seat back pocket – driver

Automatic dusk sensing headlamps

Automatic rain sensing wipers Reverse camera

Cargo blind

### VR (Features Additional to LS)

#### Mechanical

3.0L V6 SOHC 24 valve MIVEC Engine 6 speed automatic transmission INVECS II Smart Logic with Sports Mode Paddle gearshifts Super All Wheel Control (S-AWC) Constant 4WD system Active centre differential Front limited slip differential

#### **Exterior**

18" alloy wheels Front fog lamps Chrome dual exhaust tip Privacy glass Silver door handles

#### Interior

Chrome interior door handles Alloy sports pedals

#### Comfort

Climate control air conditioning

#### Seating

Sports cloth seat trim

#### Safety

Side SRS airbags (driver & front passenger) & curtain SRS airbags Reverse parking sensors Door mirrors with integrated turn indicator

#### Security

nd

### **VRX** (Features Additional to VR)

#### Exterior

Chrome: door handles, side sill garnish, side window garnish, rear garnish, grille Headlamp washers Premium 18" 7 spoke alloy wheels

#### Interior

Sports steering wheel Leather look dash trim panel and door trim inserts Dark silver accent panel

#### Comfort & Convenience

Electric sunroof with slide and tilt Smart key Automatic dusk sensing headlamps Automatic rain sensing wipers

#### Storage

Warm and cool box Seat back pocket – driver

#### Seating

Leather seat facings Power driver seat Heated front seats

#### Audio & Media

Rockford Fosgate® premium 710 watt audio with 9 speakers and 10-inch subwoofer

Rear seat entertainment system with remote control and headphones (1 set)
Mitsubishi Multi Communication
System (MMCS)<sup>2</sup> – includes
satellite navigation
Bluetooth® hands free phone operation<sup>1</sup>

#### Safety & Security

High Intensity Discharge (HID) headlamps Adaptive Front lighting System (AFS) Reverse camera Diamond Advantage premium roadside assistance – 5 years

Bluetooth® phone connectivity depends on your phone compatibility.

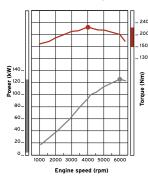
\*When MMCS is fitted, USB input, 6 CD changer, and Bluetooth® 2.0 wireless data transfer functionality is deleted. Navigation voice recognition commands replace Bluetooth® voice recognition commands.

# **OUTLANDER SPECIFICATIONS**

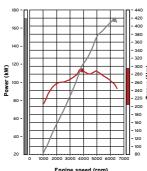


Engine	LS/XLS	VR/VRX
Туре	2.4L 4cyl DOHC 16 valve MIVEC Engine	3.0L V6 S0HC 24 valve MIVEC Engine
Bore x Stroke	88.0mm x 97.0mm	87.6mm x 82.9mm
Capacity	2,359cm³	2,998cm³
Compression Ratio	10.5:1	10.5:1
Maximum Power	125kW @ 6,000rpm	169kW @ 6,250rpm
Maximum Torque	226Nm @ 4,100rpm	291Nm@3,750rpm

#### 2.4L MIVEC Engine



#### 3.0L MIVEC V6 Engine





Models	Wheels	Tyres <sup>3</sup>
LS	16" x 6.5" JJ Alloy wheels	215/70R16 99H
XLS / VR / VRX	18" x 7" JJ Alloy wheels	225/55R18 97H
All models	Steel space saver spare wheel	Spare tyre – T155/90D16

<sup>3</sup>The tyres fitted to Outlander as standard equipment are designed primarily for use on sealed roads. If your Outlander is to be driven primarily on unsealed roads, please consult your Mitsubishi dealer for advice on suitable tyre choices.

Electrical System	
Battery	55D23L
Alternator	120 Amp

Four Wheel Power Assisted Brakes		
Front	Ventilated discs	
Rear	Solid discs	
Suspension		
Front	Independent MacPherson strut coil spring with stabiliser bar	
Rear	Independent multi-link coil spring with stabiliser bar	
Drive transfer system		
LS/XLS	All Wheel Control	
VR/VRX	Super All Wheel Control constant 4WD system (S-AWC)	

Transmission	2.4L 4 cyl	2.4L 4 cyl	3.0L V6	3.0L V6
	LS	XLS	VR	VRX
5-speed manual transmission	S	-	-	-
CVT with INVECS 'Smart Logic' and 6 step Sports Mode	0	S	-	-
6 speed automatic transmission with INVECS 'Smart Logic' and Sports Mode	-	-	S	S
Paddle gearshifts	-	S	S	S

Transmission Ratios	5 Speed Manual Transmission	Continuously Variable Automatic Transmission (CVT) with "Sports Mode" sequential style shift change & INVECS 'Smart Logic'	6 speed automatic transmission with "Sports Mode" sequential style shift
	LS	LS/XLS	VR/VRX
Ratio	-	2.349 - 0.394	-
first	3.538	2.349	4.199
second	1.913	1.517	2.405
third	1.333	1.105	1.583
fourth	1.028	0.857	1.161
fifth	0.820	0.680	0.855
sixth	-	0.394	0.685
reverse	3.583	1.750	3.457
Final Gear Ratio	4.562	6.466	3.571

Fuel System	2.4L Manual	2.4L CVT Auto	3.0L Auto
Fuel Consumption <sup>^</sup> (ADR 81/01) litres per 100km	9.5	9.3	10.4
Fuel Supply Equipment	Electronically controlled multi-point fuel injection		ction
Fuel Tank Capacity (L)	60L		

<sup>^</sup>These figures are obtained from controlled laboratory tests conducted by Mitsubishi Motors to Australian Design Rule ADR81/01 and are provided to assist you in comparing the fuel consumption of Outlander with other vehicles. The actual fuel consumption you achieve will depend, however, on many factors, including your driving habits, the prevailing conditions and your vehicle's equipment, condition and use.

# **OUTLANDER SPECIFICATIONS**


Capacities	LS MT	LS CVT	LS CVT (7 seat option)	XLS	VR	VRX
Gross vehicle mass (kg)	2,270	2,270	2,270	2,270	2,335	2,335
Kerb mass (kg)	1,545	1,575	1,610	1,593	1,640	1,727
Payload (kg)*	725	695	660	677	695	608
Gross combination mass (kg)	3,620	3,620	3,620	3,620	3,775	3,775
Maximum towing capacity with trailer brakes (kg)**	1,500	1,500	1,500	1,500	1,600	1,600
Maximum towing capacity without trailer brakes (kg)	750	750	750	750	750	750
Towball download (kg)	150	150	150	150	160	160
Maximum Front Axle Load (kg)	1,090	1,090	1,090	1,090	1,090	1,090
Maximum Rear Axle Load (kg)	1,280	1,280	1,280	1,280	1,280	1,280
Seating Capacity	5	5	7	5	5	5

Interior Dimensions (mm)	5 seats	7 seats		
Headroom				
Front row	1,023	1,023		
2nd row	973	973		
3rd row	-	899		
Legroom				
Front row	1,056	1,056		
2nd row	1,007	934		
3rd row	-	704		
Hiproom				
Front row	1,326	1,326		
2nd row	1,319	1,319		
3rd row	-	993		

Exterior Dimensions (mm)	All models
Approach angle [degrees]	22
Departure angle [degrees]	21
Ramp breakover angle [degrees]	19

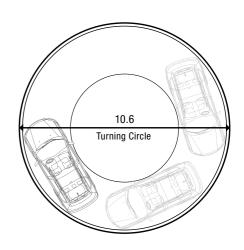
<sup>\*</sup> Payload includes occupants, fuel & fitted options (if any). The weight of these must be deducted from Payload to determine actual load carrying capacity. Front &/or Rear Axle loads must not be exceeded.

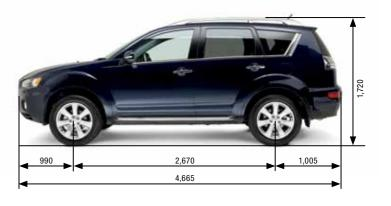
<sup>#</sup>Ground Clearance unladen





Cargo Area	All models
Cargo dimensions (mm)	
Length – 2nd row seats down	1,697
Length – 2nd row seats up	983
Height	1,017
Width	1,426
Cargo capacity (L)	
2nd row seats down	1,691
2nd row seats up	882
2nd row seats upright to seatback	589
Steering	
Туре	Power assisted rack and pinion steering





<sup>\*\*</sup>Subject to state regulations and towbar design.

### STYLE YOUR OUTLANDER

### Colours



SAPPHIRE (P)



IRONBARK (P)



COOL SILVER (M)



BLACK (P)



EFFECT GREY (P)



RED (M)



WHITE

METALLIC (M) AND PEARLESCENT (P) PAINTS ARE OPTIONAL EXTRAS

### **Interiors**



LS - CLOTH



XLS - SPORTS CLOTH



VR - SPORTS CLOTH



VRX - LEATHER



# NOW INCLUDING CAPPED PRICE SERVICING

WARRANTY 107/5" YEAR ♦ 5 YEAR ROADSIDE ASSIST" CUSTOMER ASSIST 24/7 ♦ 200+ DEALER NETWORK ♦ GENUINE SERVICE ♦ GENUINE PARTS ♦ INSURANCE ♦ FINANCE ♦ PRE-OWNED VEHICLES





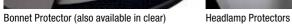
# PERSONALISE YOUR VEHICLE

From the bonnet protector to the luggage pod, Mitsubishi has the accessories to suit your individual needs. Ask your Mitsubishi dealer for the complete list of accessories available for your new Outlander.

Mitsubishi Genuine Accessories go through an extensive program of design, development and testing to ensure they meet all applicable government standards as well as Mitsubishi's own rigorous engineering specifications and performance targets. Using Mitsubishi Genuine Accessories will ensure you get the best quality accessories that are both as durable and reliable as you should expect.















Tow Bar, Tow Ball & Tow Ball Cover

Fog Lamps

18" Alloy Wheels







Front Mud Flap



**OUTLANDER** 

Rear Bumper Protection Plate

Rear Cargo Separation Net





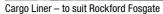


Rear Cargo Protection











Cargo Liner – High Style




Cargo Liner



# **EXTERIOR**









Luggage Carrier & Net

Ski Attachment

Water Craft & Bike Carrier



Luggage Pod

When Genuine Accessories are fitted to your new vehicle at the time of delivery, they are covered by the Mitsubishi 3 year/130,000km (whichever comes first) Accessory Warranty. When they are fitted after purchase of your new vehicle they are covered for the remainder of the Accessory Warranty or for 12 months/20,000km, whichever is the longer. In the case of Diamond Spectrum Accessories the warranty is 12 months/20,000km (whichever comes first). ^Diamond Spectrum Accessories. Pictures shown for illustration purposes and may not be product specific. Please check with your Mitsubishi dealer for specific model applications. MIT3656 AOUT1001

# **INTERIOR**



Bluetooth Hands Free Kit







Rear Seat Entertainment



Reversing Camera In Mirror









Carpet Mats (Rubber Also Available)

**Auxiliary Input Cable** Luggage Room Rack

Scuff Plates (Front and Rear)

**Neoprene Seat Covers**