



CHALLENGER



Challenger is available in 2WD and 4WD models with all featuring the latest in common rail turbo diesel technology with enhanced Variable Geometry turbocharger (VGT), which work to optimise the turbine flow rate in order to achieve high torque at low speeds and maximise power at high speeds.

The 2.5 litre turbocharged diesel engine yields next generation quietness, smoothness and fuel efficiency, taking you further for less without compromise, while delivering an impressive 131kW of power and 400Nm of torque for the manual and 350Nm for the automatic.

The Challenger features refined and luxurious styling and incredible seating versatility - so comfortably seating a family of seven. You can choose between two row (five-passenger) or three row (sevenpassenger) seating options, with the third row offering a 50/50 split fold function to increase seating and luggage configuration.

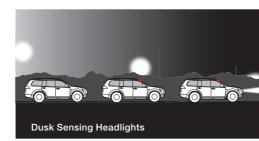
The stylish interior is distinguished by clean, sleek, unbroken surfaces. The soft touch upholstery, chrome interior accents and handles with elegant woodprint inlays add an extra element of style to the XLS. Leather seat trim, leather bound steering wheel, gearshift and transfer lever are also included in XLS.


To help you stay focused on the road at all times, a sensor automatically activates your lights when it gets dark or when your travelling through a tunnel.

The same sensor also automatically detects moisture on the windscreen and will activate the wipers at the appropriate speed. If you want a car you can rely on, feel confident and relaxed in, and be proud of when you sit behind the wheel then the versatile Mitsubishi Challenger is the right choice for you and your family.











Challenger gives you the confidence of a high driving position that provides you a commanding view of the traffic conditions ahead. Large electric rear view side mirrors and a reversing camera's view that appears in the electrochromatic rear view mirror provide excellent visibility. In addition, rear-parking sensors provide complete confidence and reassurance when reversing.

To provide essential protection for your family in the event of a collision. Challenger comes standard with six airbags. The side airbags inflate from the side of the seat to protect the torso while curtain airbags activate from the roof to protect the head. The front seatbelt systems also include pretensioners and force limiters that combine to minimise the potential for serious injury in the event of a collision.

Challenger's technology makes every drive easier, more enjoyable and safe. Steering wheel mounted hands free Bluetooth[®] 2.0 mobile phone operation

means you can talk without pulling over. USB, AUX and iPod connectivity means you can listen to all your favourite music tracks. The multi-function centre display gives you an enormous amount of information about your Challenger and its driving environment.

Mitsubishi's exclusive power sound system features 8 speakers including 4 tweeters. This combined with a 420 watt amp delivers a crisp balanced sound.

Super Select 4WD II

Let's you alternate between 2WD and 4WD modes - the choice of around town fuel efficiency and off-road traction. You can change between modes at speeds of up to 100 kilometres per hour on any surface.



2H (2WD High Range)



When the weather turns bad and the road gets rough, get added traction in 4H mode. The dynamic front/rear torque split adjusts between 33:67 and 50:50 for greater

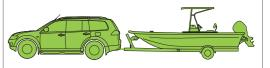


4HLC (4WD High Range with Locked Centre Differential)

Keeping you on track in rugged or slippery conditions. 4HLC distributes power equally to all four wheels to meet off-road challenges with a steady sense of control.

4LLC (4WD Low Range with Locked Centre Differential) Switch to 4LLC when you need all the

tractor-like crawling power your Mitsubishi 4WD is capable of. Maximised low-end torque pulls you through even the roughest terrain to get to that isolated spot that only a truly capable 4WD can take vou

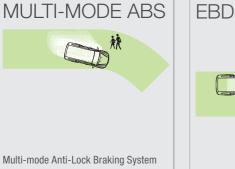


Challenger is equipped with a powerful 3,000kg towing capacity making towing a boat, caravan or trailer on your next family holiday a breeze.

RISE SAFETY

At the heart of any integrated safety system is outstanding design. The Mitsubishi Reinforced Impact Safety Evolution (RISE) design combines an energy absorbing front section with a strong, rigid occupant cell to provide outstanding family protection in the event of an accident. The RISE body is coupled with a rigid ladder frame, side impact bars, and collision absorbing joints.





This allows you to manoeuvre around objects under heavy braking conditions. Challenger's intelligent 4-channel, 4-sensor braking system works in conjunction with the drive mode to monitor different wheel speeds and activate brakes to individual wheels when required to deliver superior control.



Electronic Brakeforce Distribution This technology reduces stopping distances by detecting passengers or heavier loads and automatically increases rear-braking force.



Active Traction Control

Helps you maintain traction on the most slippery or rugged of surfaces. This intelligent system automatically controls the engine output, so driving wheels are prevented from spinning. Sensing loss of traction in an independent wheel, it applies braking force to that wheel and sends extra power and torque to other wheels with traction to keep you moving.



Maintains stability and prevents loss of control when cornering, automatically recognising under-steer and over-steer and applying braking force to the diagonal wheel to keep you online through corners.

Whether you're cruising down the highway or just going across town, 2H mode shifts vou into rear-wheel drive for smooth, quiet, uel-efficient performance. control in high-speed driving.



CHALLENGER 2WD (Key Features)

Mechanical

2.5L High Power Common Rail Direct Injection Turbo diesel engine 5 speed manual transmission 5 speed Sports Mode automatic transmission with INVECS II and Smart Logic (optional) Power steering Front & rear recovery points

Exterior

16" alloy wheels Steel spare wheel Roof rails Body coloured fender flares Front and rear mudflaps Front skid plates Side steps

Interior

Leather bound steering wheel, gear shift knob and park brake Inner scuff plates Door trim cloth inserts Carpet floor covering

Comfort

Air conditioning Pollen filter Tilt adjustable steering column Side and rear window demisters Driver's foot rest Passenger assist grips (4) Rear seat heater ducts

Convenience

Cruise control Central locking with remote keyless entry Power windows front and rear (driver auto up & down) Power door mirrors Variable intermittent windscreen wipers Intermittent rear wiper and washer Accessory power socket (2 -cargo & instrument panel) Front map lamps Cargo area lamp Rear passenger reading lamp Tailgate inside grip Interior lamp with time delay Ignition key cylinder illumination Digital clock display Driver sunvisor with ticket holder Tachometer Headlamps on warning buzzer Instrument panel with variable dimming control Low fuel warning lamp Remote fuel filler release

Storage

Glovebox - illuminated and lockable Floor console with upper and lower storage Door pockets - front and rear Cup holders (2) Bottle holders in front and rear doors Coat hooks (2) Seat back pocket - passenger Carao tie down hooks - 4¹

Seating Cloth seat trim Front seats - Bucket seats - Slide and recline adjustment - Driver height adjustment - Height adjustable headrests Second row seats - 60:40 split folding function - Recline and tumble fold up function adjustment

Centre armrest with cupholders
Height adjustable headrests (3)

Audio & Media

Anti theft AM/FM radio/CD/MP3 player - 4 speakers Multi function display includes trip computer, outside temperature and average fuel consumption USB and AUX input Bluetooth® 2.0 phone connectivity and audio streaming with steering wheel controls

Safety

Driver and front passenger SRS airbags Side and curtain SRS airbags Multi-mode Anti-lock Braking System (ABS) Electronic Brakeforce Distribution (EBD) Active Stability Control (ASC) Active Traction Control (ATC) Reinforced Impact Safety Evolution (RISE) body Side door impact beams 3 point Emergency Locking Retractor (ELR) seatbelts (all seating positions) Auto Locking Retractor (ALR) seatbelts on outbound second row seats Front seatbelt pretensioners & force limiters Front seatbelt height adjustable shoulder anchorages Emergency Brake Assist System Smart Brake Driver seatbelt warning lamp Child proof rear door locks Child restraint anchorage points (3)

Security

Anti-theft encrypted engine immobiliser Diamond Advantage Roadside Assistance

Options - Enhancement pack

17" alloy wheels Chrome park brake release switch 6 speakers Privacy glass Body coloured niiror with turn indicator Chrome radiator grille Fog lamps Climate control air conditioning Automatic rain sensing wipers Automatic dusk sensing headlamps Reverse camera in mirror

CHALLENGER 4WD (Features additional to 2WD)

Mechanical

Super Select 4WD 4WD indicator lamp Auto free wheeling hubs Centre differential with viscous coupling unit





LS 4WD (Features additional to Challenger 4WD)

Mechanical Paddle shifts (automatic only) Rear diff lock

Exterior

17" alloy wheels Alloy spare wheel Body coloured door mirrors with turn indicator Body coloured door handles

Interior

Chrome inner door handles Leather bound transfer lever

Comfort Climate control air conditioning

Options

Convenience

Audio & Media

Cargo blind (5 seat)

Rear cup holders (2)

Rear underfloor storage

Reverse parking sensors

Safety

Security

Options

Automatic rain sensing wipers

8 speakers (including 4 tweeters)

Increase seating capacity to 7

Rear manual control air conditioning

50:50 fold & tumble function

Automatic dusk sensing headlamps

Mitsubishi Power Sound System (MPSS)

Third row seats¹ – Automatic models only

Third row seats1 – Automatic models only Increase seating capacity to 7 50:50 fold & tumble function Rear manual control air conditioning Rear underfloor storage Rear underfloor storage





XLS 4WD (Features additional to LS 4WD)

Exterior

Privacy glass Chrome radiator grille Chrome door mirrors with turn indicators Chrome door handles Side protection moulding High Intensity Discharge (HID) headlamps Headlamp washers Fog lamps

Interior

Woodprint accent panel Door trim leather look insert

Seating

Leather seat facings Front seats Power adjust driver seat Power adjust passenger seat Large floor console with lid

¹Cargo tie down hooks are not available when seven-seat option is selected on LS and XLS.



To see our full range of Challenger accessories visit mitsubishi-motors.com.au 👡







Rear Park Assist Sensors



Weight Distribution Hitch



Towbar Package - with towball option

Cargo Liner - Plastic (5 seat)



Cargo Mat (7 seat)



As a genuine all rounder there aren't many places a Challenger won't go. And with our list of genuine accessories there's no reason why you can't. Talk to your Mitsubishi dealer today or visit www.mitsubishi-motors.com.au for the complete list available for your Challenger.

Mitsubishi Genuine Accessories go through an extensive program of design, development and stringent testing to ensuring they meet all applicable government standards as well as Mitsubishi's own rigorous engineering and specifications and performance targets. Using Mitsubishi's Genuine Accessories will ensure you get the best quality accessories that are both as durable and reliable as the Mitsubishi you drive.



Rear Air Dam



Driving Lights





Front Seat Covers -Neoprene

Acrylic



Rear Seat Covers -Neoprene Pictures shown for illustration purposes and may not be product specific. Please check with your Mitsubishi dealer for specific model applications.



Position only



Basket (Aluminium)



Cargo Barrier - Rear



THULE Luggage Carrier



Outer Scuff Plates - Stainless Steel



Bonnet Protector

Tail Light Garnish



Cargo Liner - Plastic (7 seat)









Front Protection Bar Front Protection Bar - Steel (Pedestrian Safe) - over bumper







Boot Flap Scuff Guard



Weathershields

Luggage Net



COLOUR YOUR CHALLENGER



CHARCOAL (M)



DARK BLUE (P)



IRONBARK (M)**#



BLACK (P)



COOL SILVER (M)*



WHITE*



TERRA ROSSA (M)

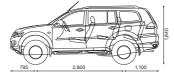
METALLIC (M) AND PEARLESCENT (P) PAINTS ARE OPTIONAL EXTRAS *NOT AVAILABLE WITH TAN LEATHER SEAT TRIM **Available on LS & XLS models only #AVAILABLE ON 2WD OPTION PACK





CLOTH SEAT TRIM (2WD, 4WD & LS)

Exterior Dimensions (mm)



Key Specifications



LEATHER SEAT TRIM (XLS)





TAN LEATHER SEAT TRIM (XLS)

Four Wheel Drive Clearance	es	
Ground clearance	220mm	
Fording depth	600mm	
Approach angle (°)	36.0°	
Ramp breakover angle (°)	23.0°	
Departure angle (°)	25.0°	
Climbing angle (°)	35.0°	

Key Specifications	2.5L CDI turbo diesel				
Engine	Manual		Automatic		
Maximum Power	131KW@4000RPM				
Maximum Torque	400Nm@2000rpm		350Nm@1800rpm		
Maximum Towing Capacity ¹					
With Trailer Brakes (Kg)	3,000				
Without Trailer Brakes (Kg)	750				
Maximum Towball Download (Kg)	300				
Fuel Consumption ²⁻ ADR81/02 (Litres per 100kms) combined	CHALLENGER 2WD	CHALLENGER 4WD	LS 4WD	XLS 4WD	
Manual Transmission	8.2	8.3	8.3	-	
Automatic Transmission	9.6	9.8	9.8	9.8	
Fuel Tank Capacity (L)	70	70	70	70	
Gross Vehicle Mass (kg)					
Manual Transmission	2,610	2,710	2,710	2,710	
Automatic Transmission	2,610	2,710	2,710	2,710	
Kerb Mass (kg)	5 SEAT	5 SEAT	5 SEAT/7 SEAT	5 SEAT/7 SEAT	
Manual Transmission	1,899	2,019	2,041 / -	-	
Automatic Transmission	1,910	2,029	2,051/2106	2,059/2,110	
Cargo Area	5 SEAT	5 SEAT	5 SEAT/7 SEAT	5 SEAT/7 SEAT	
Length (mm)	1,017	1,017	1,017	1,017	
Width (mm)	1,375	1,375	1,375	1,375	
Width between wheel arches (mm)	1,000	1,000	1,000	1,000	
Height (mm)	1,027	1,027	1,027/897	1,027/897	
Cargo floor height from ground (mm)	757	757	757/839	757/839	
Length with 2nd row seats folded down (mm)	1,572	1,572	1,572	1,572	
Length with 2nd & 3rd row seats folded (mm)	-	-	-/1,572	-/1,572	

1. Subject to state regulation and towbar designs. A Weight Distribution Hitch (WDH) is recommended for towball downloads exceeding 135kg. For further information, please refer to the Challenger owners manual. 2. These figures are obtained from controlled tests conducted by Mitsubishi Motors Australia to Australian Desion Rule ADR81/02 and are provided to assist you in comparing the fuel consumption of Challenger with other vehicles.





[†]5 YEAR NEW VEHICLE WARRANTY ^(*)5 YEAR ROADSIDE ASSIST *CAPPED PRICE SERVICING ^(*)CUSTOMER ASSIST ^(*)200+ DEALER NETWORK GENUINE SERVICE ^(*)GENUINE PARTS ^(*)INSURANCE ^(*)FINANCE ^(*)PRE-OWNED VEHICLES

+5 year or 130,000km New Vehicle Warranty (whichever comes first). Service conditions apply. *4 years or 60,000km Capped Price Servicing (whichever occurs first). Covers all items specified under the standard "Maintenance for normal operating conditions" scheduled detailed in the service and warranty booklet. Additional service/repair items (if required) are at additional cost. ^1 year Roadside Assist (Bervice conditions apply). For purchases of new Mitsubishi vehicles after 1st October 2012, your initial 12 month roadside assist. If extended in accordance with these items, is available for a maximum of up to 5 years. Conditions apply. These items (accordance with these items, is available for a maximum of up to 5 years. Conditions apply). For unchases of new Mitsubishi vehicles after 1st October 2012, your initial 12 month roadside assist, if extended in accordance with these items, is available for a maximum of up to 5 years. Conditions apply.

Always consult your authorised Mitsubishi Dealer for the latest details on specifications, options, prices, availability and conditions on New Vehicle warranty. All product illustrations ands specifications referred to herein are believed to be correct at the time of publication approval. Subject to any applicable Federal, State or Territory Laws or ordinances, which may apply from time to time, Mitsubishi Motors Australia Limited reserves the right, without notice, or obligation, to discontinue or make changes to designs, specifications, colours and materials of the options and products referred to herein at any time without incurring any liability to any purchaser thereof. Mitsubishi Motors Australia Limited. ABN 53 007 870 395 CHA0113 MIT4854 mitsubishi Motors.com.au 13MY November 2012