



**ASX is available in 2WD and 4WD** or the top of the line 2WD and 4WD Aspire, and with the option of a 2.0L MIVEC petrol or 2.2L turbo diesel engine.

The ASX interior envelopes you in comfort making it as striking on the inside as it looks on the outside. Our aim was to get the balance between style, comfort and practicality, just right.

For instance, the ergonomically designed seats are as comfortable as they look, and when combined with the telescopic steering wheel, offer the ideal driving position whatever your size. The instrument cluster has been designed to give the driver maximum visibility, while encased within ASX's gently rounded shape to blend seamlessly with the dash.

In the back ASX is surprisingly spacious with more leg room than you would expect in such a compact SUV. And throughout ASX, the clever storage space design means there's plenty of room for everything. ASX has the latest hands-free phone system technology with Bluetooth<sup>®</sup> phone connectivity, so you can make and receive calls at the touch of a button. **Smart Key** gives you complete keyless operation. ASX Aspire recognises the key within a 70cm radius, so you can lock and unlock the doors, open the tailgate and even start the engine with the touch of a button, all with the smart key safely tucked in your pocket or bag.


A **rain sensor** automatically detects moisture on the windscreen and, according to the amount of rain falling, will activate the wipers at the appropriate speed, while further sensors automatically switch on the headlamps when it gets dark or when travelling through a tunnel. That's fewer things to distract you from the road ahead. ASX is powered by a 2.0 litre petrol or 2.2 litre turbo charged common rail direct injection diesel engine. The 2.0 litre petrol engine uses the latest MIVEC engine technology to deliver uncompromised power with extremely efficient fuel consumption.

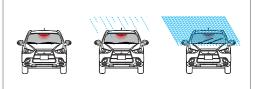
### Continuously Variable Transmission (CVT)

offers infinitely variable gear ratios that allow the engine to always operate at optimum RPM, irrespective of the vehicle's speed. This maximises power and economy helping to ensure a smooth, stable ride with seamless gear changes. Sports Mode allows you to switch between the ease of a CVT automatic and the control of a 6-step manual transmission without a clutch.









Rain Sensing Wipers

ASX has a long list of advanced safety features. But it's the way they all work together that makes ASX such a safe vehicle for the driver and occupants.

ASX has seven SRS airbags. Side airbags to protect occupants against thorax injuries, curtain airbags to give protection from side collisions, driver and front passenger airbags, and a driver knee airbag for protection in head-on collisions.

ASX 4WD Aspire comes with All Wheel Control (AWC). You can push button select instantly (at speeds of up to 100km/h) between '2WD' if you want greater efficiency and '4WD' if you need increased traction on slippery or loose roads. There's also a 'Lock' mode, which provides positive drive to both front and rear wheels for when roads become unpredictable.



Furthermore, standard across the ASX range - reverse park sensors and a reversing camera activate automatically whenever reverse gear is engaged, vision seen via the in-dash on-screen display audio system on 2WD and 4WD models, and the in-dash on-screen display Mitsubishi Multi Communication System on all Aspire models. All this makes parking your ASX in the tightest city parks easy.

Plus, staying connected in an ASX is easy with minimal interruption to the driver. The MMCS is an integrated system that provides you with complete control over audio, media and communications via a 7" full colour in-dash touch screen display. Not only can you control the satellite navigation and stereo system, but you can also make calls through the hands free Bluetooth<sup>®</sup> and control your iPod all via the touch screen.

And, with USB connectivity, you can easily access your music through the audio system – whether it's on an iPod, iPhone, MP3 player or USB stick.

### **RISE Body**

Mitsubishi's Reinforced Impact Safety Evolution body system (RISE) with integrated chassis is a highly rigid, one-piece shell. RISE integrates a rigid ladder frame, side impact bars with collision absorbing joints. This super strength cabin cocoons you and your passengers with outstanding protection in the event of an accident.

The side-frame door surrounds consist of a reinforced ring structure and the corners of openings such as rear door and tailgate are intensively reinforced to achieve a high degree of rigidity.



The frame comprises of pillars joined to the roof and a closed-section frame for the entire tailgate, with large cross members providing further reinforcements in the underbody.

Plastic Fenders – provide excellent shape recovery in the event of minor impacts.

For more information on the city-sized ASX range scan the QR code or visit **mitsubishi-motors.com.au** 













### **2WD** (KEY FEATURES)

#### Mechanical

2.0L 4cyl DOHC 16 valve MIVEC petrol engine 5 speed manual transmission Continuously Variable Transmission (CVT) with INVECS III Smart Logic and 6 step Sports Mode (optional) Electric power steering

### Exterior

17" Alloy wheels Body colour door handles Body colour door mirrors with turn indicator Rear spoiler with high-mount stop lamp Chrome grille surround

#### Interior

Leather bound steering wheel Leather bound gearshift Dark titanium centre console Door trim with cloth inserts Carpet floor covering Chrome inside door handles

### Comfort

Climate control air-conditioning 2nd row rear heater duct Tilt and telescopic steering column Rear window demister Retractable assist grips (4) Driver foot rest

#### Convenience

Cruise control with steering wheel controls Keyless entry with 2 transmitters Power windows front and rear (driver auto up and down) Electric tailgate opener Power door mirrors with electric fold control Variable intermittent windscreen wipers Rear window intermittent wiper and washer Room lamp Map lamp Sunvisor with illuminated vanity mirrors and ticket holder Cargo room lamp Welcome light Multi information display Trip computer Headlamps on warning Door and tailgate ajar warning Low fuel warning 2 Accessory power sockets (console and instrument panel)

### Storage

Floor console with upper and lower storage Front door pockets Passenger seat back pocket Luggage tie down hooks Front door bottle holders Oup holders

### Seating

Cloth seat trim Driver seat with slide, recline and height adjuster Passenger seat with slide and recline adjuster Height adjustable headrests 60/40 split fold rear bench seat Rear centre armrest with cup holders

### Audio & Media

4 speakers USB input with iPod control Bluetooth<sup>®</sup> 2.0 hands free phone with steering wheel mounted controls and voice control<sup>\*</sup> Touchscreen audio system with AM/FM Radio & CD/MP3 Player Steering wheel mounted audio controls

### Safety

Reverse camera Reverse park assist sensors Side and curtain SRS airbags Driver and front passenger SRS airbags Driver knee airbag Anti-lock Braking System (ABS) Electronic Brakeforce Distribution (EBD) Active Stability Control (ASC) Active Traction Control (ATC) Hill Start Control (HSC) Reinforced Impact Safety Evolution (RISE) body Power brake booster with emergency brake assist system 3-point Emergency Locking Retractor (ELR) seatbelts (all positions) Auto Locking Retractor (ALR) seatbelts on outbound rear seats Front seatbelt pretensioners & force limiters Front seatbelt height adjustable shoulder anchorages Seatbelt warning lamp-driver & front passenger ISO-FIX (x2) child seat mountings Tether anchor child restraint points (3)

**Security** Anti-theft encrypted engine immobiliser Theft protection alarm

\*See www.mitsubishilink.com.au for individual phone compatibility with Mitsubishi Bluetooth systems

### **4WD** (FEATURES ADDITIONAL TO 2WD)

#### Mechanical

All Wheel Control (AWC) 2.2L 4cyl DOHC 16 valve intercooled turbo common rail direct injection diesel engine with 6 speed automatic transmission with INVECS II

Interior Chrome Accented All Wheel Control Switch

### **2WD ASPIRE** (FEATURES ADDITIONAL TO 2WD)

### Mechanical

Continuously Variable Transmission (CVT) with INVECS III Smart Logic and 6 step Sports Mode Paddle shifts

### Exterior Privacy glass

Front fog lamps with chrome bezel Chrome exhaust tip Chrome belt line moulding

Interior Leather look door trim

Seating Leather seat facings with driver power seat Heated front seats

#### Convenience

Smart Key entry and One Touch Start Automatic rain sensing wipers Automatic dusk sensing headlamps Panoramic glass roof with electric sun shade and LED mood lighting

### Audio & Media

Mitsubishi Multi Communication System with 7" touch screen display with 3D navigation mapping with SD Card audio input

Safety Electro-chromatic rearview mirror





### 4WD ASPIRE (FEATURES ADDITIONAL TO 2WD ASPIRE)

### Mechanical

All Wheel Control (AWC) 2.0L 4 cyl DOHC 16 valve MIVEC petrol engine with Continuous Variable Transmission (CVT), INVECS III Smart Logic and 6 step Sports Mode

2.2L 4cyl DOHC 16 valve intercooled turbo common rail direct injection diesel engine with 6 speed automatic transmission with INVECS II To see our full range of ASX accessories visit mitsubishi-motors.com.au



# **ACCESSORISE THE CITY SIZED SUV.**

We may have city-sized the SUV, but our range of ASX accessories is bigger than ever. Ask your Mitsubishi dealer or visit www.mitsubishi-motors.com.au for the complete list available to help you survive the urban jungle.

Mitsubishi Genuine Accessories go through an extensive program of design, development and stringent testing to ensure they meet all applicable government standards as well as Mitsubishi's own rigorous engineering and specifications and performance targets. Using Mitsubishi Genuine Accessories will ensure you get the best quality accessories that are both as durable and reliable as the Mitsubishi you drive.



Alloy Fuel Lid





Chrome Belt Moulding





Chrome Door Handle Covers

Cargo Net

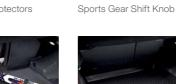




















ASX

Front Parking Assistance Sensors





Roof Rail Cross Bars

Neoprene Seat Covers

- Front



Rear Bumper Plate

Tailgate Protector

Sports Rear Spoiler









Neoprene Seat Covers – Rear

Outer Scuff Plates Stainless Steel



Full Size Spare Wheel & Accommodation Kit

Cargo Barrier

Pictures shown for illustration purposes and may not be product specific. Please check with your Mitsubishi dealer for specific model applications.



Daytime Running Lights

Rear Styling Element - Silver





Embroidered Carpet Mats

- Chrome

### **COLOUR YOUR ASX**



COOL SILVER (M)







METALLIC (M) AND PEARLESCENT (P) PAINTS ARE OPTIONAL EXTRAS

IRONBARK (M)



WHITE



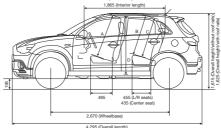


### Interiors



2WD/4WD Cloth

Exterior Dimensions (mm)





Ground Clearance Petrol - 195mm / Diesel - 180mm

Key Specifications	2WD	4WD	2WD Aspire	4WD Aspire
Engine				Petrol/Diesel
Maximum power (kW)	110@6000	110@3500	110@6000	110@6000/110@3500
Maximum torque (Nm)	197@4200	360@1500-2750	197@4200	197@4200/360@1500-275
Fuel Consumption <sup>2</sup> – ADR81/02 (Litres per 100kms) co	mbined	· · · · · ·		
Manual Transmission	7.6	-	-	-
CVT Automatic Transmission	7.7	-	7.7	7.9
Automatic Transmission	-	5.8	-	5.8
Maximum Towing Capacity <sup>1</sup>				
With trailer brakes (kg)	1300	1400	1300	1300/1400
Without trailer brakes (kg)	750	750	750	750
Maximum towball download (kg)	130	140	130	130/140
Gross Vehicle Mass (kg)				
Petrol	1970	-	1970	1970
Diesel	-	2060	-	2060
Kerb Mass (kg)				
2.0L Petrol Manual	1325	-	-	-
2.0L Petrol CVT Automatic	1355	-	1355	1420
2.2L Diesel Automatic	-	1530	-	1530
Cargo Area				
Width between wheel arches (mm)	995	995	995	995
Height (mm)	745	745	745	745
Length with 2nd & 3rd row seats folded (mm)	1510	1510	1510	1510
Capacity (L)	416	416	416	416
Capacity with 2nd & 3rd row seats folded (L)	1193	1158	1143	1109

Aspire Leather

1. Subject to state regulation and towbar designs

2. These figures are obtained from controlled tests conducted by Mitsubishi Motors Australia to Australian Design Rule ADR81/02 and are provided to assist you in comparing the fuel consumption of ASX with other vehicles.

### CUSTOMER ASSIST | 200+ DEALER NETWORK | GENUINE SERVICE | GENUINE PARTS | INSURANCE | FINANCE | PRE-OWNED VEHICLES

## LOVE THAT CAR

†5 year or 130,000km New Vehicle Warranty (whichever comes first). Service conditions apply. \*4 years or 60,000km Capped Price Servicing (whichever occurs first). Covers all items specified under the standard "Maintenance for normal operating conditions" scheduled detailed in the service and warranty booklet. Additional service/repair items (if required) are at additional cost. ^1 year Roadside Assist (Service conditions apply). For purchases of new Mitsubishi vehicles after 1st October 2012, your initial 12 month roadside assist will be extended for a period of 12 months from the date of the most recent eligible Capped Price Service for that vehicle performed at an authorised Mitsubishi dealer. Roadside assist, if extended in accordance with these items, is available for a maximum of up to 5 years. Conditions apply. Offer subject to change without notice. Excludes Government, Rental and National Fleet customers.

Always consult your authorised Mitsubishi Dealer for the latest details on specifications, options, prices, availability and conditions on New Vehicle warranty. All product illustrations and specifications referred to herein are believed to be correct at the time of publication approval. Subject to any applicable Federal, State or Territory Laws or ordinances, which may apply from time to time, Mitsubishi Motors Australia Limited reserves the right, without notice, or obligation, to discontinue or make changes to designs, specifications, colours and materials of the options and products referred to herein at any time without incurring any liability to any purchaser thereof. © Mitsubishi Motors Australia Limited. ABN 53 007 870 395 ASX0813 MIT0068





TITANIUM (M)

STARLIGHT (P)



RED (M)