



As soon as you sit in the new Mitsubishi Outlander you can see and feel the outstanding quality and comfort. But this SUV has also been designed to offer exceptional practical functionality. To maximise potential cargo space, both the second row seats and third row seats (in 7 seat models) can be flexibly arranged. In the 4WD LS and Aspire models, the second row seats can be easily moved forward for access to third row seating. Owners of the Aspire can also open and close the tailgate from the driver's seat simply by using a switch.





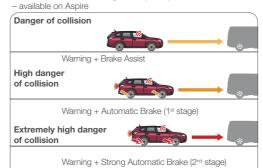
The new Outlander is equipped with a myriad of safety features to protect both the driver and passengers in a collision including seven airbags as standard:

- side airbags to protect occupants against thorax injuries
- curtain airbags for protection from side collision
- driver and front passenger SRS airbags and a driver knee airbag for protection in the event of head on collision. Furthermore. Outlander's protection of occupants has been dramatically heightened thanks to Forward Collision Mitigation (FCM), a technology that detects potential accidents and activates mitigation measures and Adaptive Cruise Control (ACC) which works to maintain specified speed and distance between you and the vehicle ahead. Available in Aspire.

### **RISE Body**

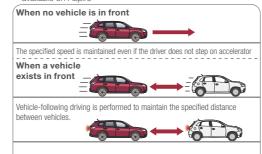
Mitsubishi's Reinforced Impact Safety Evolution (RISE) is a combination of a front body that absorbs impact and a high-rigidity cabin structure. This super strength cabin cocoons you and your passengers with outstanding protection in the event of an accident.

### Forward Collision Mitigation (FCM)



### Adaptive Cruise Control (ACC)

- available on Aspire



**ECO Drive Support System** 



### **ECO Mode Control**

ECO mode activates energy saving control for the engine, air conditioning and 4WD.



### **ECO Drive Assist**

Displays the ECO drive level in real

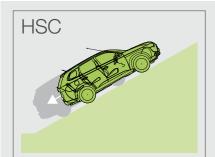


### ECO Score

The ECO driving score is displayed for a prescribed time period. (LS and Aspire only.)



For more information on the Outlander range scan the QR code or visit mitsubishi-motors.com.au



### Hill Start Control (HSC)

This technology makes it easier to start off up steep city streets by preventing the vehicle from rolling backwards. It maintains the braking force for two seconds giving you time to move your foot from the brake to the accelerator.



### Active Stability Control (ASC)

ASC maintains stability and control when cornering by automatically recognising understeer and oversteer. It applies brakes to the appropriate wheels to keep you online, and in control through corners.



### Active Traction Control (ATC)

ATC helps maintain traction on slipperv surfaces. When sensing loss of traction in an independent wheel, ATC applies braking force to that wheel and sends extra power and torque to other wheels that have traction to keep you moving and in control.



### Anti Lock Braking System (ABS)

Outlander is ready to perform if you're faced with the unexpected. ABS helps the driver maintain steering control and avoid hazards by adjusting the braking pressure to prevent the wheels from locking up under hard braking or during an emergency stop.



### Electronic Brakeforce Distribution (EBD)

This technology reduces stopping distances by detecting passengers or heavier loads and then automatically increasing the rear-braking force to deliver predictable and consistent stopping performance.



### There's an Outlander just for you:

- 2WD ES and LS with 2.0L MIVEC petrol engine
- 4WD ES, LS and Aspire with 2.4L MIVEC petrol engine
- 4WD LS and Aspire with 2.2L intercooled turbo diesel engine.

Mitsubishi's Innovative Valve timing Electronic Control (MIVEC) petrol engine achieves unprecedented fuel economy with low emissions. The ECO Drive Support System encourages economic driving through simple driver interaction. The driver selectable ECO Mode will provide energy saving control for the engine, the 4 wheel drive system and even the air conditioning.

Outlander offers so much technology at your fingertips – standard features include cruise control. climate control

air conditioning and Bluetooth® hands-free on your steering wheel controls, with the option of voice command.

**Smart Key** is just that – complete keyless operation. Outlander Aspire recognises the key within a 70cm radius, so you can lock and unlock the doors, open the tailgate and even start the engine with the touch of a button, all the while with the smart key safely tucked in your pocket or bag.

**Outlander LS and Aspire** feature rain-sensing wipers that automatically detect moisture on the windscreen, activating the wipers at a speed appropriate to the amount of rain falling. Sensors will automatically switch on the headlights in fading light or when travelling

through a tunnel. The less distraction on the road ahead, the better.

### **Electronic Control 4-Wheel Drive.**

The 4WD system of the new Outlander senses the driver's intentions and conveys that through all four wheels. It's like a nerve network that connects the vehicle body and other systems to maximize your control. Three driving modes allow you to balance fuel economy and driving performance.

### 4WD ECO - Fuel efficient mode

Driving in 2WD allocates torque to the front wheels. The car quickly detects when road conditions are slippery and helps recover stable driving conditions by automatically engaging 4WD and allocating torque to the rear wheels as well.

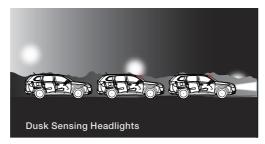
### 4WD AUTO - Normal mode

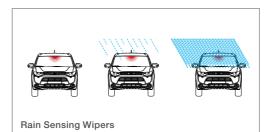
This delivers appropriate 4WD capability for a variety of road conditions like dry asphalt roads, wet roads and roads with snow cover. As well as heightening drive power in slippery conditions, the system makes turning easier.

### 4WD LOCK - High ground covering ability

This mode excels when driving on bad roads and in difficult situations when the vehicle becomes bogged. On normal roads it provides increased traction for all 4-wheels from low speeds to high speeds.















## 2WD ES (KEY FEATURES)

### Mechanical

2.0L 4cvl SOHC 16 valve MIVEC engine 5 speed manual transmission Continuously Variable Transmission (CVT) with INVECS III Smart Logic (optional) Electric power steering

### Exterior 18" alloy wheels

Full size spare wheel

Body colour door mirrors

Body colour door handles High mount stop lamp Chrome arille Black door sash Halogen headlamps Silver roof rails Rear bumper protector Chrome fog lamp bezel Front fog lamps Two tone colour bumper Black wheel arch garnish Silver skid plate on front bumper Silver highlight on rear bumper

### Interior

Leather bound steering wheel Leather bound gearshift Inner scuff plates Textured silver accent panel Chrome Accented HVAC Control Switches

### Comfort

Climate control air conditioning Rear seat heater ducts Rear air conditioning ducts Pollen filter Side and rear window demisters Driver and passenger assist grip

### Convenience

Cruise control Steering wheel cruise control switches Steering wheel audio controls Steering wheel phone controls Central door locking with keyless entry Power door mirrors Variable intermittent windscreen wipers Intermittent rear wiper and washer Accessory power socket Room lamp Front map lamps Cargo area lamp Interior lamp with time delay Ignition key cylinder illumination Welcome/coming home light

Door courtesy light Driver and passenger sunvisor with illuminated vanity mirror

Trip meter Headlamps on warning, door aiar and low fuel warning ECO Drive Support System

ECO Mode Control ECO Drive Assist Indicator Remote fuel filler release

Power windows front and rear (driver auto up & down) Day/night rear view mirror

### Storage

Floor console with storage box and lid Door pockets - front and rear Cup holders Bottle holders Seat back pocket - passenger Fully trimmed cargo area

### Seating

Cloth seat trim Front seats

- -Bucket seats
- -Slide and recline adjustment
- -Driver height adjustment - Height adjustable headrests
- Second row seats
- -Recline and tumble fold up function
- -Centre armrest with cup holders
- -Height adjustable headrests x 3

### Audio & Media

Touchscreen audio system with AM/FM radio and CD/ MP3 player

6 speakers (includes 2 tweeters) USB input

Multi information display - includes trip computer, outside temperature, average fuel consumption Bluetooth® 2.0 phone connectivity, audio streaming and voice control

### Safety

Reverse camera Reverse parking sensors Driver and front passenger SRS airbags Driver and front passenger side SRS airbags Curtain SRS airbags Driver knee airbag Anti-lock Braking System (ABS) Electronic Brakeforce Distribution (EBD) Emergency brake assist system

Active Stability Control (ASC) Active Traction Control (ATC) Hill Start Control (HSC)

Reinforced Impact Safety Evolution (RISE) body Intrusion minimising brake pedal

3 point Emergency Locking Retractors (ELR) seatbelts (all seating positions)

Auto Locking Retractor (ALR) seatbelts on outbound 2nd row seats

Front seatbelt pretensioners and force limiters Front seatbelt height adjustable shoulder anchorages Seatbelt warning lamp – driver and front passenger Child proof rear door locks

Child restraint anchorage points ISO-Fix child seat mountings Shift lock with key interlock (CVT) Start interlock (manual)

Emergency Stop Signal function (ESS)

### Security

Anti-theft encrypted engine immobiliser Theft protection alarm Diamond Advantage Roadside Assist

## 4WD ES

### (FEATURES **ADDITIONAL TO 2WD ES)**

### Mechanical

2.4L 4cyl SOHC 16 valve MIVEC engine Continuously Variable Transmission (CVT) with INVECS III Smart Logic All Wheel Control 4WD (AWC)

## **2WDLS**

### (KEY FEATURES ADDITIONAL TO 2WD ES)

### Mechanical

Continuously Variable Transmission (CVT) with INVECS III Smart Logic Paddle shift (CVT)

### Interior

Chrome inner door handles Door trim leather look insert

### Exterior

Door mirrors with integrated turn indicator Privacy glass

### Comfort

Dual zone climate control air conditioning

### Seating

Sports cloth seat trim with leather look bolsters

### Audio & Media

Mitsubishi Multi Communication System featuring 7" touch screen display with 3D navigation mapping and SD Card input

### Convenience

High contrast instrument meter with colour LCD display and ECO Score indicator Automatic rain sensing wipers Automatic dusk sensing headlamps

### Security

Cargo blind

## **4WD ASPIRE**

### (KEY FEATURES ADDITIONAL TO 4WD LS)

18" painted and machined face alloy wheels Chrome door handles Chrome side window garnish High Intensity Discharge (HID) headlamps Headlamp washers LED rear lamp

Interior
Decorative outer scuff plates

### Convenience

Smart Key with One Touch Start Electric sunroof with slide and tilt Power tailgate

Storage
Seat back pocket – driver and passenger

### Seating

Power driver seat Front heated seats

Safety Forward Collision Mitigation Adaptive Cruise Control

### (KEY FEATURES ADDITIONAL TO 2WD LS) **4WD LS**

### Mechanical

2.4L 4cvl SOHC 16 valve MIVEC petrol engine

2.2L 4cyl DOHC 16 valve intercooled turbo common rail direct injection diesel engine with 6 speed automatic transmission with INVECS II All Wheel Control 4WD (AWC)

Chrome Accented All Wheel Control Switch

### Seating

Second row seats

- 60: 40 split with slide, recline & tumble up function adjustment

Third row seats

- 50: 50 split with recline adjustment





Bonnet Protector - Clear



Door Edge Moulding



Front Parking Assist Sensors



Sports Rear Spoiler



Roof Rail Cross Bars



Towbar Package

# **PERSONALISE YOUR OUTLANDER**

How can you improve on such a stylish car as the Mitsubishi Outlander? The answer lies with our range of purpose-built accessories. We have accessories to protect your new car; gadgets to enhance your driving experience or a range of unique extras that say, "this Outlander is mine".

Mitsubishi Genuine Accessories go through an extensive program of design, development and stringent testing to ensure they meet all applicable government standards as well as Mitsubishi's own rigorous engineering and specifications and performance targets. Using Mitsubishi Genuine Accessories will ensure you get the best quality accessories that are both as durable and reliable as the Mitsubishi you drive.



Bumper Protector - Stainless Steel



Tailgate Protector - Chrome



Chrome Door Handle Covers



Chrome Mirror Cover



THULE Bike Carrier



THULE Ski Carrier



THULE Pacific Luggage Pods



Chrome Towball



Outer Scuff Plates
- Stainless Steel



Sports Gearshift Knob



Outer Scuff Plates
- Illuminated



Dashboard Accent Panel
– Silver (Black also available)



Floor Illumination - Blue



Cargo Barrier



Cargo Blind



Cargo Liner 5 Seat

– Hard Plastic



Carpet Mats



Mud Flaps

# **COLOUR YOUR OUTLANDER**









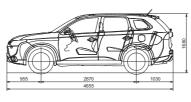


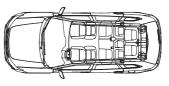
LS

**Exterior Dimensions (mm)** 













STARLIGHT (P)



COOL SILVER (M)



RED (M)

SAPPHIRE (P)

**Key Specifications** 

	2WD ES	4WD ES	2WD LS	4WD LS	4WD Aspire
Engine				Petrol/Diesel	Petrol/Diesel
Maximum power (kW)	110@6000	124@6000	110@6000	124@6000 / 110@3500	124@6000 / 110@3500
Maximum torque (Nm)	190@4200	220@4200	190@4200	220@4200 / 360@1500-2750	220@4200 / 360@1500-2750
Fuel Consumption <sup>2</sup> – ADR81/02 (Litres per 100	kms) combined				
Manual Transmission	7.1	-	-	-	-
CVT Automatic Transmission	6.9	7.5	6.9	7.5	7.5
Automatic Transmission	-	-	-	6.2	6.2
Maximum Towing Capacity <sup>1</sup>					
With trailer brakes (kg)	1600	1600	1600	1600/2000	1600/2000
Without trailer brakes (kg)	735/750	750	750	750	750
Maximum towball download (kg)	160	160	160	160/200	160/200
Gross Vehicle Mass (kg)					
Petrol	1985	2210	1985	2210	2210
Diesel	-	-	-	2260	2260
Kerb Mass (kg)					
2.0L Petrol Manual	1400	-	-	-	-
2.0L Petrol CVT Automatic	1430	-	1430	-	-
2.4L Petrol CVT Automatic	-	1500		1535	1535
2.2L Diesel Automatic	-	-	-	1610	1610
Cargo Area					
Width (mm)	1306	1306	1306	1306	1306
Width between wheel arches (mm)	974	974	974	974	974
Height (mm)	859	859	859	809	809
Length with rear seats folded (mm)	1741	1741	1741	1741	1741
Capacity with rear seats folded (L)	1608	1608	1608	1608	1608



TITANIUM (M)





## CUSTOMER ASSIST | 200+ DEALER NETWORK | GENUINE SERVICE | GENUINE PARTS | INSURANCE | FINANCE | PRE-OWNED VEHICLES

## LOVE THAT CAR

†5 year or 130,000km New Vehicle Warranty (whichever comes first). Service conditions apply. \*4 years or 60,000km Capped Price Servicing (whichever occurs first). Covers all items specified under the standard "Maintenance for normal operating conditions" scheduled detailed in the service and warranty booklet. Additional service/repair items (if required) are at additional cost. ^1 year Roadside Assist (Service conditions apply). For purchases of new Mitsubishi vehicles after 1st October 2012, your initial 12 month roadside assist will be extended for a period of 12 months from the date of the most recent eligible Capped Price Service for that vehicle performed at an authorised Mitsubishi dealer. Roadside assist, if extended in accordance with these items, is available for a maximum of up to 5 years. Conditions apply. Offer subject to change without notice. Excludes Government, Rental and National Fleet customers

<sup>1.</sup> Subject to state regulation and towbar designs

<sup>2.</sup> These figures are obtained from controlled tests conducted by Mitsubishi Motors Australia to Australian Design Rule ADR81/02 and are provided to assist you in comparing the fuel consumption of Outlander with other vehicles.