



LOVE THAT CAR

PAJERD



As soon as you are behind the wheel of the Exceed, relaxing in the soft, luxurious leather seating, high above everyone else on the road, you'll get an imposing and impressive view of the road ahead. Every single detail within its refined interior reflects Pajero's design quality, it's silver and leather gearshift knob, meter detailing and the leather and wood steering wheel prove irresistible to the touch. And just looking at the dashboard is enough to make your pulse quicken, too.

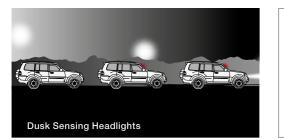
For each of Pajero's row of seats, you'll find yourself stretching out and relaxing in plenty of space. There's not only a surprising amount of cargo room but other storage space, too – in one quick move, you can easily transform from a 2 seat heavy load carrier to a 5-seat off-roader or a 7 seat luxury family transporter.

The Pajero's third row seats can be quickly stowed under the floor, leaving a flat loading base with generous cargo room height. The headrests can be stowed away under the seats to further maximise room. The third row can also be removed entirely to create an under floor storage compartment.

Pajero VRX and Exceed boasts dusk sensing headlamps and rain sensing wipers which help you stay focused on the road at all times. A sensor automatically sends a signal to your headlights that turn on when it gets dark or when you're travelling through a tunnel. The same sensor also detects moisture on the windscreen then activates the wipers at the appropriate speed and according to the amount of rain present.

Pajero demands an engine with enough strength and muscle to conquer all punishing terrains. Pajero can also pull an impressive 3 tonnes. An advanced 3.2 litre Common Rail Direct Injection Diesel (DiD) engine gives the Pajero the power to go anywhere, quickly, smoothly and quietly and is available in both manual and automatic transmissions. Standard in all models, while Exceed also offers a powerful 3.8 litre V6 MIVEC petrol engine. Pajero offers a choice of intelligent transmissions perfectly matched to your preferred driving style. A smooth-shifting 5 speed, all synchromesh manual gearbox is available on the turbo diesel and delivers ultimate hands-on driving experience.

Or, if you prefer automatic, the INVECS II 'Smart Logic' 5-speed automatic transmission with Sports Mode available with the 3.8 litre V6 or the turbo diesel will be sure to provide the control you need.









The Pajero doesn't just look ultra protective and tough - it is. Sitting high up in the Pajero's driving position provides you with a clearer view of obstacles on the road. Pajero's improved brake performance and Active Stability and Traction Control with Brake Assist system provide a reassuringly safe drive.

All seats are equipped with three-point seatbelts with ELR (Emergency Locking Retractor) and in the event of a collision Pajero not only has dualstage front driver and passenger SRS airbags but also side airbags and curtain airbags for ultimate protection.

Next-generation communications and entertainment technology have been incorporated inside the cabin to enhance your Pajero journey. Sit back and enjoy.

At the heart of Pajero's entertainment console lies a Rockford Fosgate® premium audio system featuring 12-surround sound speakers including integrated 10 inch subwoofer powered by a 860 watt amp.

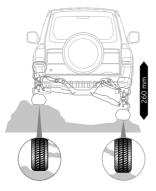
And with the help of satellite navigation in the impressive Mitsubishi Multi Communication System (MMCS) you can be guided by clear, turn-by-turn directions shown on the high definition 7" WVGA touch screen. And as soon as you engage reverse, the screen displays the images taken by the rear view camera, making tight-space parking effortless. VRX and Exceed only.

In models without MMCS, the camera's view will appear in the electrochromatic rear view mirror. Combined with reverse parking sensors that alert you when objects get a little close, parking your Pajero is easy.

Rear seat passengers in Exceed can also enjoy sophisticated in-car entertainment, with their very own DVD player and 9" full-colour screen. Game console compatible it includes two infrared cordless headphones allowing passengers to watch a DVD, while driver and front passenger can listen to music, or simply tune out and take in the surrounding scenery.

RISE Monocoque Body

Mitsubishi's RISE (Reinforced Impact Safety Evolution) monocogue body system with integrated chassis is a highly rigid one-piece shell. In the event of an accident, the super-strength cabin's impact-absorbing crushable zones minimise impact to passengers. Reinforced critical points increase stability for handling and the RISE body also provides strength for recovery and towing.



INDEPENDENT MULTI-LINK REAR SUSPENSION

Paiero boasts independent multi-link with coil springs combined with increased suspension travel and track. The result is maximum tread contact on rough terrain and a reduction in understeer.



For more information on the Paiero range scan the QR code or visit mitsubishi-motors.com.au 💦



HIGH RIGIDITY DECK

The highly rigid construction of the A-pillars and deck minimises backward movement of the steering column, reducing injury to the driver.

REAR STRAIGHT FRAMES

Rear straight frames absorb energy combined with the highly rigid tailgate area to protect passengers in the rear

LARGE BODY JOINT REINFORCEMENTS Large reinforcements to each body joint significantly increases rigidity of joints.

CRUSHABLE ZONES

Two crushable zones in front and behind the engine absorb and dissipate collision energy.

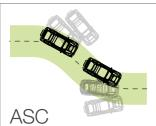
Keeping your family safe is paramount. That's why Pajero offers some of the most comprehensive and innovative safety features available. Active and passive safety features will make your journey all the more enjoyable, whether you're on the highway or in rugged terrain.



And the surety you'll feel in Pajero has also been recognized with a 5 star ANCAP Rating, ANCAP stands for Australasian New Car Assessment Program and Paiero has been awarded the highest rating possible.

ANCAP is supported by Australian and New Zealand automobile clubs, the state government road and transport authorities of NSW, Victoria, South Australia, Queensland, Tasmania, Western Australia, The New Zealand Government, The Victorian TAC, NRMA Insurance and The FIA Foundation.

Wherever you take Paiero you'll have the very best on vour side.



Active Stability Control (ASC) Maintains stability and control when cornering, by automatically recognising under-steer and over steer. It applies brakes to the appropriate wheels to keep you online through corners.



Multi-Mode Anti-Lock Braking System (ABS) Paiero's intelligent 4-channel, 4-sensor braking system monitors wheel speeds and activates brakes to individual wheels to allow superior manoeuvring around objects under heavy braking conditions.



Towing Capacity Paiero's impressive power and torque provides a 3.000kg towing capacity making towing a boat, caravan or trailer on your next holiday adventure a breeze.

SUPER SELECT 4WD II

Let's you alternate between 2WD and 4WD modes - the choice of around town fuel efficiency and off-road traction. You can change between modes at speeds of up to 100 kilometres per hour on any surface.

Centre Differential)



2H (2WD High Range)

Whether you're cruising down the highway or just going across town 2H mode shifts you into rear-wheel drive for smooth, quiet, fuel-efficient performance.



4H (Full-Time 4WD)

When the weather turns bad and the road gets rough, get added traction in 4H mode. The dynamic front/rear torque split adjusts between 33:67 and 50:50 for greater control in high-speed driving.





4LLC (4WD Low Range with Locked Centre Differential

Switch to 4LLC when you need all the Keeping you on track in rugged or sliptractor-like crawling power your Mitsubiperv conditions, 4HLC distributes power equally to all four wheels to meet off-road shi 4WD is canable of Maximised lowchallenges with a steady sense of control. end torque pulls you through even the roughest terrain to get to that isolated spot that only a truly capable 4WD can take vou.



PAJERO GLX (Key Features)

Mechanical

3.2L High Power Common Rail Direct Injection Diesel 5 speed manual transmission 5 speed Sports Mode automatic transmission with INVECS II Smart Logic – optional Super Select II 4WD (Full Time 4WD including selectable 2WD mode) All Wheel Control (AWC) Centre differential with viscous coupling unit Rear differential lock Synchronised auto front free wheeling differential Power steering Front & rear recovery points Front & rear recovery points Front skid plate Fuel tank protector

Exterior

17" 7 spoke alloy wheels Body coloured bumper Body coloured bodyside and tailgate cladding Body coloured wheel arch flares Rear fog lamp Mudflaps – rear Roof rails Secure sports spare wheel cover

Interior

Aluminium print accent panel Leather bound steering wheel Leather bound gearshift knob, transfer lever and park brake lever Chrome inner door handles Inner scuff plates Carpet floor covering

Comfort

Climate control air conditioning with digital display Rear seat heater ducts Pollen filter Tilt adjustable steering column Side and rear window demisters Driver foot rest Passenger assist grips

Convenience

Cruise control Steering wheel cruise, audio and phone controls Central door locking (including tailgate) with remote keyless entry Power windows - front and rear (driver auto up-down function) with safety system Power door mirrors with fold control Variable intermittent windscreen wipers Intermittent rear wiper and washer Accessory power sockets (3) Front map lights Cargo room lamp Rear passenger reading lamps High-rise front centre armrest with forward adjustable slide position Retractable passenger assist handles (4) Sunvisor with extensions and illuminated vanity mirrors with lid (driver side ticket holder) Remote fuel filler release

Storage

Glove box with shelf – illuminated and lockable Centre storage console with upper and lower compartments Door pockets – front and rear Cup holders (6) Sunglass pocket Luggage tie-down hooks (4) Seat back pocket – passenger Underfloor storage compartment

Seating

Fabric seat trim Front and rear seats fold flat Front seats – Slide, recline and dual height adjuster for driver's seat height

- and tilt adjustable headrests
- Access support grips (2)
 Second row seats
- 60:40 split folding function
- Centre armrest with cupholders
- Height adjustable headrests

Audio & Media

AM/FM radio/CD/MP3 player 6 speakers (including 2 tweeters) Bluetooth[®] 2.0 phone connectivity and audio streaming with voice control* Audio and USB input Multi-function display – trip computer, compass, altimeter, barometer, outside temperature, date and time.

Safetv

Driver and passenger SRS airbags Side and curtain SRS airbags Active Stability Control (ASC) Active Traction Control (ATC) Multi-mode Anti-lock Braking System (ABS) with Electronic Brakeforce Distribution (EBD) Smart Brake Engine Brake Assist Control (EBAC) Reinforced Impact Safety Evolution (RISE) body Side door impact beams Electrochromatic mirror with reverse camera Front seatbelt pretensioners & force limiters Child proof rear door locks Child restraint anchor points (3) High mount stop lamp on rear door Driver and front passenger seatbelt warning lamps Security

security

Theft protection alarm Anti-theft encrypted engine immobilisation Auto relock function for central door locking Cabin illumination on unlock and key removal Diamond Advantage Roadside Assistance

* Bluetooth[®] phone connectivity depends on your phone



PAJERO GLX-R

(Features additional to GLX)

Exterior

Body coloured door mirrors Body coloured door handles Rear roof spoiler Front fog lamps Side steps

Comfort

Front and rear zone air conditioning controls Rear air conditioning ducts

Seating

- Third row seats (removable) – Front facing reclining bench seat (3rd row seats) – Folding stow away function
- folds flat into underfloor compartment
 Height adjustable headrests
 - Retractable passenger assist grip (2)



PAJERO VRX

(Features additional to GLX-R)

Mechanical

5 speed Sports Mode automatic transmission with INVECS II Smart Logic

Exterior

Door mirrors with integrated turn indicator, demister and paddle lamp 18" alloy wheels Chrome grille Mudflaps – front and rear Privacy glass Headlamp washers

Convenience

Automatic rain sensing wipers Automatic dusk sensing headlamps

Seating

- Front seats
- Power drivers seat
 Power passenger seat
- Power passenger sea
 Heated seats

Audio & Media

Mitsubishi Multi Communication System featuring 7" WVGA touch screen display with 3D navigation mapping and SD Card input

Safety

Reversing camera Reverse parking sensors Turn light in exterior rear view mirror Exterior rear view mirror demister

Security

Cargo blind



(Features additional to VRX)

Exterior Chrome door mirrors Chrome door handles Chrome side protection mouldings High Intensity Discharge (HID) headlamps with auto levelling

Interior

Wood and leather steering wheel Alloy sports pedals Woodprint accent panel Leather seat trim

Audio & Media

Rockford Accoustic Design premium audio with 12 speakers (including subwoofer) Rear seat entertainment system with remote control and headphones (2 sets)

Security

Premium security alarm with sensor system



To see our full range of Pajero accessories visit mitsubishi-motors.com.au





Allov Front Protection Bar



Towbar Package with towball option



Weight Distribution Hitch



Carpet Mats



Cargo Liner - Hard Plastic

ACCESSORIES FOR ADVENTURE

Before you head off on your next trip, get down to your Mitsubishi dealer and spend some time exploring our comprehensive list of Pajero accessories or visit www.mitsubishi-motors.com.au for the complete list available to help you enjoy that great adventure.

Mitsubishi Genuine Accessories go through an extensive program of design, development and stringent testing to ensuring they meet all applicable government standards as well as Mitsubishi's own rigorous engineering and specifications and performance targets. Using Mitsubishi's Genuine Accessories will ensure you get the best quality accessories that are both as durable and reliable as the Mitsubishi you drive.







Headlamp Protector



Steel Front Protection Bar

Driving Lights - Lightforce

*Consult your dealer on availability of this accessory.



(Pedestrian safe)





Weathershields



THULE Luggage Carrier Basket (Aluminium)









Thule Ski Carrier



Chrome Door Handle

Protectors

Cargo Barrier



Chrome Door Mirror Covers





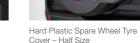
Rubber Mats

Sensors



Rear Parking Assistance





Pictures shown for illustration purposes and may not be product specific. Please check with your Mitsubishi dealer for specific model applications.

Outer Scuff Plates - Stainless Steel (Front only)













COLOUR YOUR PAJERO



COOL SILVER (M)



PITCH BLACK (P)



CHAMPAGNE (M)



WARM WHITE* (P)





WHITE



GRAPHITE (M)



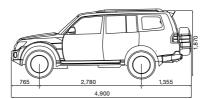
*WARM WHITE NOT AVAILABLE ON GLX, GLX-R OR VRX. ** IRONBARK NOT AVAILABLE ON GLX MF

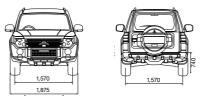
Four Wheel Drive Clearances			
Ground clearance	225mm		
Fording depth	700mm		
Approach angle (°)	36.6°		
Ramp breakover angle (°)	22.5°		
Departure angle (°)	25.0°		
Climbing angle (°)	35.0°		

Exterior Dimensions (mm)

Key Specifications

Capacity with 2nd & 3rd row seats folded (L)





Interiors





GLX/GLX-R - Fabric



3 21 Intercooled turbo diesel



EXCEED - Dakar Leather

EXCEED - Paris Leather Not available with Graphite or Cool Silver body colour

	3.2L Intercooled turbo diesel					
Engine						
Maximum power	147kW@3800rpm					
Maximum torque		441Nm@2000rpm				
Fuel Consumption ² – ADR81/02 (Litres per 100kms) combined						
Manual Transmission		8.4				
Automatic Transmission	9.0					
Fuel Tank Capacity (L)		88				
Maximum Towing Capacity ¹						
With trailer brakes (kg)	3,000					
Without trailer brakes (kg)	750					
Maximum towball download (kg) when towed weight is greater than 2,500kg	180					
Maximum towball download (kg) when towed weight is 2,500kg or less		250				
			1			
Gross Vehicle Mass (kg)	GLX	GLX-R	VRX	EXCEED		
3.2L DID M/T	3,030	3,030	-	-		
3.2L DID A/T	3,030	3,030	3,030	3,030		
Kerb Mass (kg)						
3.2L DID M/T	2,283	2,324	-	-		
3.2L DID A/T	2,273	2,314	2,325	2,347		
Cargo Area						
Width (mm)	1,395	1,395	1,395	1,395		
Width between wheel arches (mm)	1,030	1,030	1,030	1,030		
Height (mm)	1,110	1,110	1,110	1,110		
Cargo floor height from ground (mm)	740	740	740	740		
Length with 3rd row seats folded (mm)	850	850	850	850		
Capacity with 3rd row seats folded down (L)	1,081	1,081	1,081	1,050		
Length with 2nd & 3rd row seats folded (mm)	1,430	1,430	1,430	1,430		

1. Subject to state regulation and towbar designs. A Weight Distribution Hitch (WDH) is recommended for towball downlaods exceeding 135kg. For further information, please refer to the Pajero owners manual. 2. These figures are obtained from controlled tests conducted by Mitsubishi Motors Australia to Australian Design Rule ADR81/02 and are provided to assist you in comparing the fuel consumption of Pajero with other vehicles.

1 789





CUSTOMER ASSIST | 200+ DEALER NETWORK | GENUINE SERVICE | GENUINE PARTS | INSURANCE | FINANCE | PRE-OWNED VEHICLES

LOVE THAT CAR

1 789

1 789

†5 year or 130,000km New Vehicle Warranty (whichever comes first). Service conditions apply. *4 years or 60,000km Capped Price Servicing (whichever occurs first). Covers all items specified under the standard "Maintenance for normal operating conditions" scheduled detailed in the service and warranty booklet. Additional service/repair items (if required) are at additional cost. ^1 year Roadside Assist (Service conditions apply). For purchases of new Mitsubishi vehicles after 1st October 2012, your initial 12 month roadside assist will be extended for a period of 12 months from the date of the most recent eligible Capped Price Service for that vehicle performed at an authorised Mitsubishi dealer. Roadside assist, if extended in accordance with these items, is available for a maximum of up to 5 years. Conditions apply. Offer subject to change without notice. Excludes Government, Rental and National Fleet customers.

Always consult your authorised Mitsubishi Dealer for the latest details on specifications, options, prices, availability and conditions on New Vehicle warranty. All product illustrations and specifications referred to herein are believed to be correct at the time of publication approval. Subject to any applicable Federal, State or Territory Laws or ordinances, which may apply from time to time. Mitsubishi Motors Australia Limited reserves the right, without notice, or obligation, to discontinue or make changes to designs, specifications, colours and materials of the options and products referred to herein at any time without incurring any liability to any purchaser thereof. © Mitsubishi Motors Australia Limited. ABN 53 007 870 395 PAJ0913 MIT0207 mitsubishi-motors.com.au 14MY September 2013



IRONBARK** (M)

ETALLIC (M) AND PEARLESCENT (P) PAINTS ARE OPTIONAL EXTRAS				
our Wheel Drive Clearances				
Ground clearance	225mm			
Fording depth	700mm			
Approach angle (°)	36.6°		i	
			ĩ	