

## HYUNDAI. NEW THINKING. NEW POSSIBILITIES.

At Hyundai, we understand that life is about continual change. Our progress as a company isn't measured by our actions in the past but by how we respond to our environment and listen to our customers.

Our focus today is on producing cars that embody quality, variety, innovation and individuality – cars that are underpinned by 5–star quality in design, build, features, accessories and safety.

And as a testament to our worldwide commitment to quality, Hyundai is now one of the world's fastest growing automotive brands. Our aim is to challenge and question the way things are done to create bigger new ideas and better quality solutions to enrich our customers' life experiences. Only by re-imagining what tomorrow's world will bring, can we meet our customers' needs now and into the future. We invite you to join us on our journey.

## A NEW BENCHMARK IN SERVICE AND SUPPORT

Your Santa Fe ownership is supported by all the benefits of the Hyundai iCare program, which demonstrates our commitment to back every vehicle we build and to make Hyundai ownership an enjoyable, worry-free experience.

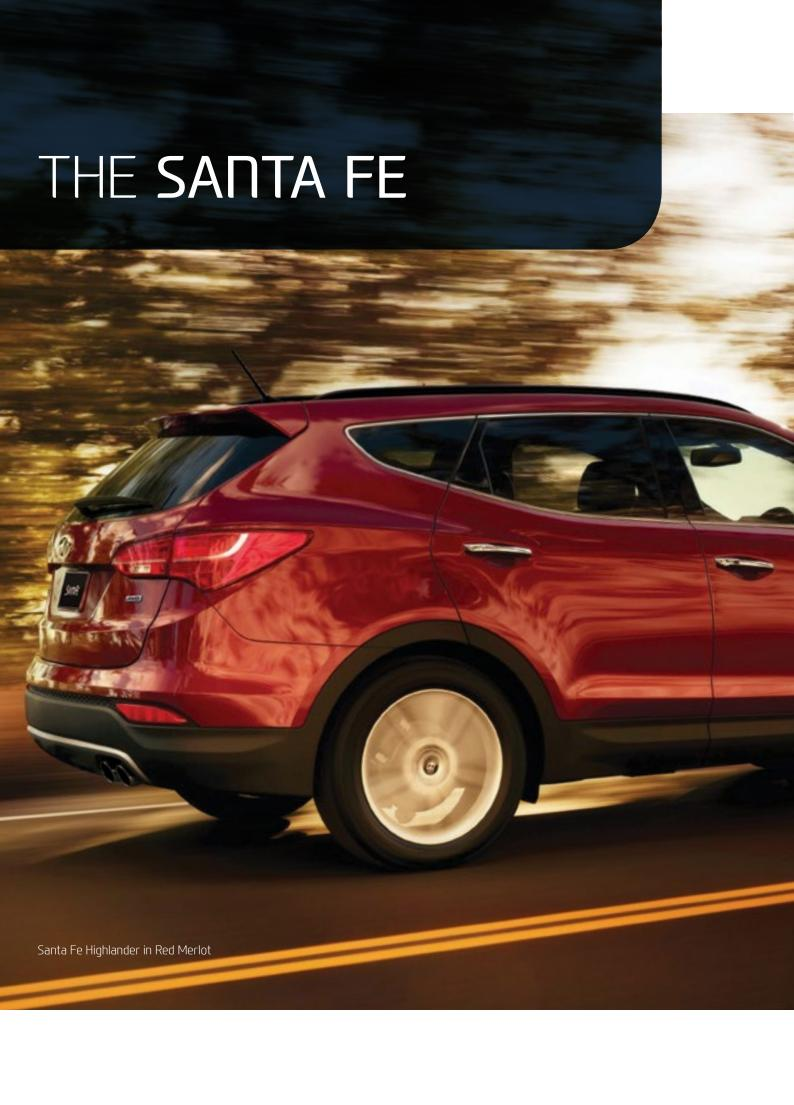
### iCare includes:

- The peace-of-mind of a 5 year unlimited kilometre warranty\*
- Hyundai iCare Lifetime Service Plan,\* to protect your car with genuine servicing
- The confidence of Hyundai Roadside Support Plan for up to 10 years^
- The convenience and exclusive benefits of myHyundai
- The support of our Customer Care Centre. Feel free to call 1800 186 306
- The assurance of a complimentary 1,500km vehicle inspection
- The satisfaction of having your vehicle serviced by qualified Hyundai factory–trained technicians using only Hyundai Genuine Parts
- The timeliness of updated mapping and content for factory installed satellite navigation through the 3 Year HERE® Satnav Update Plan†

Find out more about all Hyundai iCare plans and offers, including terms and conditions, by visiting www.hyundai.com.au/icareterms









From the ground up, the bold and modern Santa Fe is rugged yet elegant and incorporates the features and performance you'd expect from a premium All–Wheel–Drive SUV. Lighter, stronger, nimbler and more fuel efficient than ever, it represents the very latest in advancements for today's SUVs.

Inside and out, quality engineering and finishes back up every detail of the Santa Fe's stunning and sophisticated looks. With comfortable seating for seven, everyone can enjoy a luxurious experience with an abundance of technologies that deliver easy driving and total enjoyment.

As with every Hyundai, safety remains top priority. For the Santa Fe, tough high tensile steel and numerous advanced safety technologies are constantly at work to protect you and your family. Just as importantly the Santa Fe delivers power with economy, without sacrificing responsiveness or driving fun.

Awarded the Australia's Best Cars award for AWD SUVs \$45,000–\$65,000 by the independent motoring associations of Australia, the Santa Fe has been designed and built for the way you and your family live.





HYUNDAI Santa Fe Highlander



















The Santa Fe sets a new benchmark for styling in an SUV.

Developed at Hyundai's design centre in Southern California, the ready-foraction stance, sweeping bonnet line and aerodynamic silhouette built on Hyundai's signature Fluidic Sculpture design language create a sophisticated and contemporary family vehicle that combines great looks with high levels of comfort and versatility.

In addition, when you're heading off on an unforgettable adventure, you'll appreciate its dynamic character lines, low stance and athletic swept-back roof line that help cheat the wind and enhance its open road performance.





## COMFORT WITH ROOM FOR ALL

The refined and modern style of the Santa Fe exterior continues with the elegant and comfortable, yet highly functional, interior that's been designed and equipped to maximise your enjoyment of every journey.

Throughout the interior, special care and attention has been given to the finishes and trims, with a focus on premium soft-touch materials that also incorporate the durability and toughness required.

A great deal of thought has also gone into making sure that driving is easy and stress free. Its many smart touches include air vents in every row, a 'wrap door' that keeps the cabin entry clean, the convenience of steering wheel-mounted controls for audio - and much more. The Elite and Highlander offer a 12-way power driver seat with lumbar support, a second row window blind, rain sensing wipers and headlights that turn on at dusk or in darkened areas. And passengers in the third row will enjoy their very own air vents, allowing them to enjoy the temperaturecontrolled comfort of the cabin. Take it for a drive and you'll soon discover even more clever inclusions.

Similarly, Hyundai's interior engineers have crafted a flexible interior that offers exceptional versatility. There are numerous convenient storage compartments in really handy places, and with 40:20:40 split second row rear seats, plus a generous cargo area with under-floor storage, you can quickly configure the Santa Fe to meet the carrying needs of every trip.



**Brown Two Tone with Black** Leather appointed seats\* (Highlander only)

**Black One Tone** Leather appointed seats\* (Elite & Highlander only)


<sup>\*</sup>Leather appointed seats means parts of the seats have a combination of genuine and artificial leather, but are not wholly leather.





## Panorama glass roof

The twin-panel roof lets you fill the cabin with air and light. At the touch of a button, the front panel opens and a wind deflector activates for passenger comfort. When the car is turned off, the panel closes automatically. (Highlander only)



## Flexible second row seating

Second row seats offer the flexibility and convenience of sliding, reclining, one-touch folding from the rear, and being configured in numerous ways through their 40:20:40 split capabilities.







3 years of HERE® SatNav Update Plan<sup>^</sup> updates when you service with a Hyundai dealer.

This is paired with a premium audio system that features 10 speakers, including a sub-woofer, and is powered by an external amplifier to provide a better audio experience for all passengers.







## Flex Steer™

Hyundai's innovative Flex Steer™ system allows you to choose from three driving modes - Normal, Comfort and Sport – to match the level of steering assistance and feedback to your driving preferences.

## Automatic dusk sensing headlamps and rain sensing wipers

Leaving the headlights on auto setting will have them automatically turn on as daylight begins to fade, or when you are entering darkened spaces such as tunnels or poorly lit underground car parks. In Elite and Highlander, the rain sensing wipers give you one less thing to worry about by automatically activating the wipers when moisture is detected on the windscreen.

## Dual zone climate control

(Elite and Highlander) The fully-automatic climate control system offers a dual zone mechanism that provides optimal comfort by allowing the driver and front passenger to select separate temperature settings.









The Santa Fe looks stunning parked in your driveway or when travelling through the city, but as an AWD SUV, what it's really waiting for is to take you on your next adventure. That's why we've built it extra tough and included many innovative features that will help you make the most of driving beyond the city limits.

The Santa Fe utilises the latest in manufacturing technologies (such as hot stamping and roll forming) as well as four times more high tensile steel in its body structure than the previous Santa Fe.

These construction techniques improve both collision protection and overall durability.

Of course when you go off-road you'll notice all the other benefits of driving an SUV, such as tall ground clearance as well as 4WD lock and Downhill Brake Control, all of which let you go places you'd never dream of tackling in an ordinary family car.

Santa Fe Highlander in Ocean View







## The best ride and performance for all conditions

The Santa Fe's suspension and steering has undergone extensive local tuning to achieve a delicate balance between compliance and control, regardless of road conditions.



## Advanced Traction Cornering Control (ATCC)

ATCC (Advanced Traction Cornering Control) is a torque vectoring AWD system that pro–actively distributes the ideal amount of torque to any given wheel based on steering, throttle and vehicle speed inputs. In doing so, cornering agility and performance is greatly increased, allowing the vehicle to handle like a passenger car.







## Advanced 6 speed transmissions

Developed in house by Hyundai, both the slick six speed manual (available on Active) and the six speed automatic (optional on Active, standard on Elite and Highlander) achieve greater fuel economy and provide increased driving pleasure.

The six speed automatic transmission delivers smooth and seamless shifts, while the inclusion of an electronic manual mode enables a more involved driving experience.



## Theta-II 2.4 GDi Petrol

The Theta II GDi 2.4 litre four-cylinder engine (available only on Active) utilises the latest gasoline direct injection (GDi) technology to deliver a peak power output of 141kW and 242Nm of torque.

Dual Continuous Variable Valve timing and a Variable Induction System (VIS) enable better engine breathing and economy.



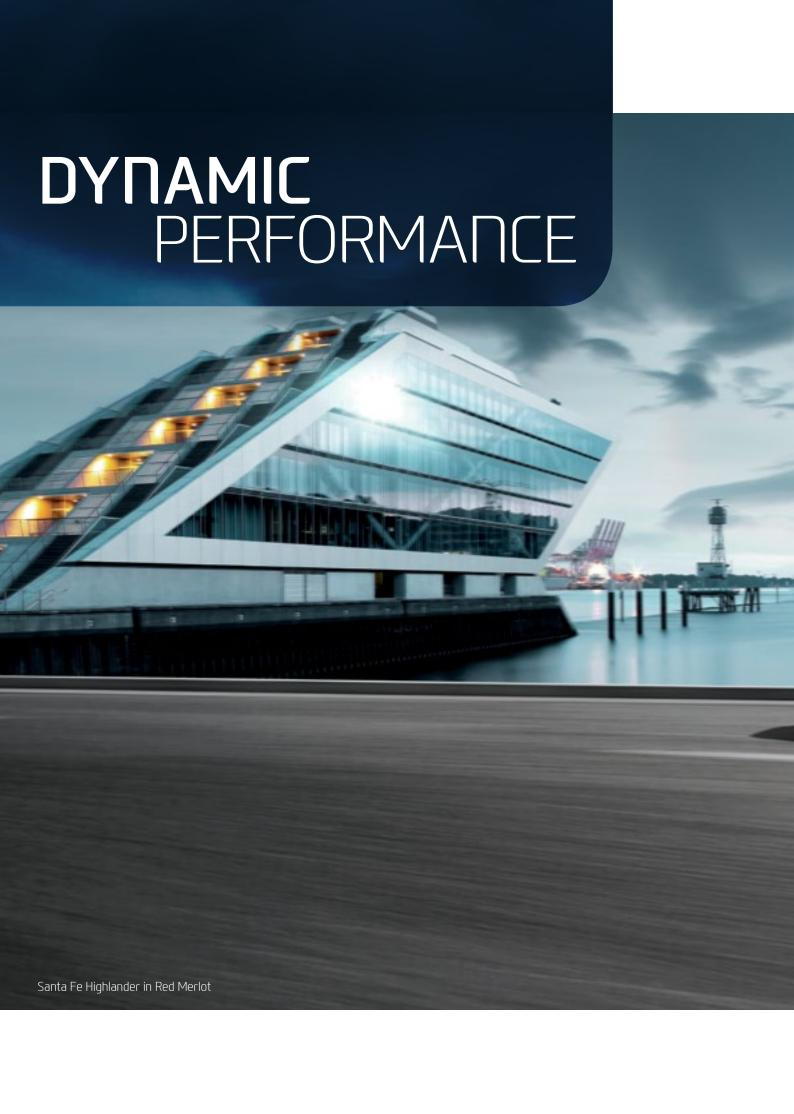
## R2.2 CRDi Diesel

Available across all variants, the outstanding R2.2 CRDi Diesel engine delivers great power of 145kW and exceptional torque.

This engine is equipped with a Variable Geometry Turbo (VGT), which compresses the engine's intake air to improve output and torque, and third–generation common–rail piezo injectors to deliver the fuel. It is also fitted with a highly efficient gas recirculation system that significantly reduces  $\mathrm{CO}_2$  emissions.

	Theta-II 2.4	1 GDi Petrol	R2.2 CRI	Di Diesel				
	6 Speed Manual	6 Speed Auto	6 Speed Manual	6 Speed Auto				
Max Power (kW)	141 kW @	6,300 rpm	145 kW @	3,800 грт				
Max Torque (Nm)	242 Nm @	4,250 rpm	421 (Man)–436 (Auto)	Пт @ 1,800-2,500 грт				
Fuel Consumption (L/100km)*	9.0	9.0	6.6	7.3				
CO₂ (g/km)	209	209	174	192				
Active	•	•	•	•				
Elite	-	-	-	•				
Highlander	-	-	-	•				

<sup>\*</sup>Source: Australian Design Rule 81/02 static laboratory combined average city and highway cycle test for manual. Fuel consumption will vary depending on a combination of driving habits and the condition of the vehicle. • = Available - = Unavailable





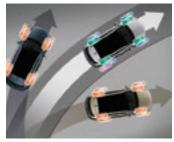






## Smart Parking Assist (SPAs)\* and Rear View Camera

Smart Parking Assist uses side–mounted ultrasonic sensors to provide the driver with a semi–automated reverse parallel parking function, offering guidance to manoeuvre the vehicle into tight or difficult parking spots. Once a parking position has been selected the system prompts the driver to engage reverse gear and commences operation. The Santa Fe's rear view camera will display an image of the area behind the vehicle on the in–dash monitor and while the driver operates the accelerator and brake functions, the Santa Fe applies steering inputs and will completely control the steering wheel. Should the space be too tight for a single motion movement, the system will prompt the driver to engage forward and reverse gears appropriately to complete the process.







## Electronic Stability Control (ESC) with Traction Control System (TCS)

ESC helps prevent dangerous skidding situations by employing a complex system of sensors to trigger variable braking control over the wheels, based on the vehicle's speed body yaw and engine output to each wheel. Specifically calculated by measuring the cars trajectory versus the steering position when cornering, ESC helps steer the vehicle in the direction the driver intends to go. Working in tandem with ESC, the TCS prevents the wheels from skidding when starting, accelerating or driving up a steep incline VSM intuitively applies steering assistance in appropriate circumstances in order to help guide the driver to the best steering angle.

## Anti-lock Braking System (ABS) with Electronic Brakeforce Distribution (EBD) and Brake Assist System (BAS)

In emergency braking situations, ABS ensures that the driver remains in control of the vehicle by preventing individual wheels from locking up. EBD distributes the appropriate braking force to each individual wheel to ensure that maximum braking efficiency is achieved. BAS automatically senses an emergency application of the brakes and applies the maximum braking force to ensure that the vehicle comes to a stop in the shortest possible distance.

## Hill–start Assist Control (HAC) and Downhill Brake Control (DBC)

Hill–start Assist Control minimises backward roll on steep hills, allowing you a comfortable transition from the brake to the accelerator. On steep descents, the Downhill Brake Control helps control the brakes so you can keep your feet off the pedals and concentrate on steering.

### Lane Departure Warning (LDW)\*

Activated above 60km/hr, LDW uses a camera to scan the road ahead and will alert the driver if it senses the vehicle is unintentionally veering from its current lane.

\*Highlander variant only.







# FEATURES THAT MEET THE HIGHEST EXPECTATIONS

Each variant of the Santa Fe is packed with an exceptional level of features that add extra comfort, convenience and enjoyment to every family journey. On the outside, features such as the panorama glass roof, sports front bar and rear spoiler, dial-up the style and create an anticipation of excitement and adventure. Similarly, interior inclusions such as quality soft-touch finishing materials, multiple storage compartments and high-tech appointments, meet and exceed what you'd expect to find in a premium SUV.



Santa Fe **Active** in Creamu White



Santa Fe **Elite** in Sleek Silver



Santa Fe **Highlander** in Titanium Silver







## Flex Stee<u>r™</u>

Hyundai's innovative Flex Steer™ allows each driver to select their preferred steering weight setting Comfort. Normal or Sport.



## Daytime Running Lamps (DRL)

The distinctive Daytime Running Lights serve as a highly visible safety feature.



### Premium audio

With 10 speakers including a sub woofer, and an external amplifier, you and all of your passengers will have a premium audio experience. (**E,H**)



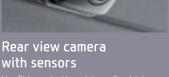
## Front & rear parking sensors

Ideal for parking in tight spots, the front and rear sensors give audible and visual warnings to help you avoid objects outside your field of vision.

**(E,H)** = Elite & Highlander only **(H)** = Highlander only



## with sensors







## Bluetooth®# & iPod®\* connectivity



## Steering wheel controls



### Dusk sensing headlamps



### Wrap door



## Full size spare alloy



## Touch screen satellite navigation

The 7" Sat Nav has 3 years HERE® SatNav Update Plan^ and live SUNA™ traffic updates to reroute you if an alternative option is more efficient. (E,H)



## Dual Zone climate control

The fully automatic unit allows driver and passenger to select separate heat settings depending on their preferences. (E.H)



## Proximity Key technology

After being greeted by the electric mirrors and welcome lights, you can also key still in your pocket or bag. (E,H)



## Electronic park brake

Easy to initiate and release the hold function. (E,H)



## Rain sensing wipers

The automatic wipers come on when they sense moisture and speed accordingly. (E,H)



## Power tailgate

Offering handsfree convenience, the power tailgate automatically opens when the proximity smart key is placed within 50-100cm of the car boot, for 3 seconds or more. (E,H)



### Rear door sunshade

Hidden away in the second row doors is this useful retractable window blind that provides extra protection from the sun's rays. (E, H)



## HID Xenon headlamps

High Intensity Discharge (HID) Xenon headlamps cast a significantly brighter and longer light beam without causing glare that can distract oncoming drivers. (H)



### Heated & ventilated seats

Heated front and 2nd row seats add a sense of luxury and comfort to your journey on cold and wintery days. (H)



## Panorama glass roof

At the touch of a button, the glass roof's front panel opens and a wind deflector activates for passenger comfort. When the car is turned off, the panel closes automatically. (H)

Bluetooth® is a registered trademark of Bluetooth SIG, Inc. "Please check your Bluetooth® device's capabilities to ensure compatibility. iPod® is a registered trademark of Apple Inc., registered in the US and other countries. \*iPod® and connection lead not included. ^Sat∏av Update Plan: Only applies to new vehicles with factory–fitted satellite navigation. HERE® is a registered trademark of Nokia Corporation. Maximum number of 2 updates, delivered on an annual cycle within 3 years of the vehicle's initial purchase. Free map updates only apply if the vehicle is serviced at a participating authorised Hyundai dealer. †SUNA™ Traffic channel coverage is available in the following metropolitan areas: Adelaide, Brisbane, Canberra, Gold Coast, Melbourne, Perth and Sydney and the following regional areas: Geelong, Bendigo, Ballarat, Hobart, Darwin, Newcastle, Central Coast, Wollongong, Sunshine Coast and Ipswich.

## **COLOURS**



Phantom Black (Metallic) - NKA



**Titanium Silver** (Metallic) – T6S



Sleek Silver (Metallic) – N3S



Creamy White (Solid) - NCW



Red Merlot (Pearl) - VR6



Ocean View (Metallic) - W8U



Colours are indicative only and may vary due to the printing process.

## **INTERIOR**

## **Active**Cloth Interior Trim

Black (One Tone) - RYN

## **Elite**Leather appointed seats\*

Black (One Tone) - RYN

## **Highlander** Leather appointed seats\*

Black (One Tone) - RYN

Not available with Beach Sand or Arabian Mocha

Beige (Two Tone w/ Chocolate) - VYN

Available in Arabian Mocha and Phantom Black only **Brown** (Two Tone w/ Black) – RYN

Available in Titanium Silver only

\*Leather appointed seats means parts of the seats have a combination of genuine and artificial leather, but are not wholly leather.

## HYUNDAI GENUINE ACCESSORIES

Hyundai Genuine Accessories can enhance your driving pleasure and ownership pride by adding extra ease and enjoyment to your lifestyle pursuits.

All Hyundai Genuine Accessories are backed by a 5 year warranty if purchased at the time of a new Hyundai vehicle and fitted by an authorised Hyundai dealer.†

Santa Fe			
Hyundai Genuine Accessories	Active	Elite	Highlander
Technology			
Auxiliary Cable	•	•	•
iPad <sup>®1</sup> Holder	•	•	•
Interior			
Cargo Barrier	•	•	•
Tailored Carpet Floor Mats Black (set of 4)	•	•	•
Tailored Carpet Floor Mats Black (3rd Row)	•	•	•
Tailored Carpet Floor Mats Brown (set of 4)	-	-	•
Tailored Carpet Floor Mat Brown (3rd Row)	-	-	•
Tailored Rubber Floor Mats (set of 4)	•	•	•
Dash Mat	•	•	•
Cargo Liner	•	•	•
Cargo Organiser	•	•	•
Fabric Rear Bumper Protector	•	•	•
Portable Cooler² – 12V, 15L	•	•	•
Water Resistant Seat Covers (sold singularly)	•	•	•
Rear Bumper Protector (stainless steel)	•	•	•
Scuff Plates (set of 4)	•	-	-
Exterior			
Headlight Protectors (set of 2)	•	•	-
Bonnet Protector (clear)	•	•	•
Bonnet Protector (smoked)	•	•	•
Tinted Stylevisors (set of 4)	•	•	•
Integrated Side Steps	•	•	•
Slimline Side Steps	•	•	•
Alloy Nudge Bar (with Bash Plate)	•	•	-
Side Door Mouldings (black)	•	•	•
Driving Light Harness Kit <sup>3</sup>	•	•	•
Towbar, Towball & Trailer Wiring Harness⁴	•	•	•
Load Assist Kit	•	•	•
Styling			
Interior Lighting	•	•	•
Roof Racks & Lifestyle			
Whispbar Quiet™ Roof Racks⁵	•	•	•
Roof Mounted Bike Carrier	•	•	•
Thule Bike Rack (Wheel on) <sup>6</sup>	•	•	•
Roof Mounted Kayak Holder	•	•	•
Ski & Snowboard Carrier	•	•	•
Surfboard Carrier	•	•	•
Safety			
First Aid Kit (4 Pocket)	•	•	•
Front Park Assist (4 head) <sup>7</sup>	•	•	-




Thule Bike Rack<sup>6</sup>



Cargo Liner

Protects your boot
 High quality material



Slimline Side Steps

- Adds safetu and accessibilitu
- Smooth lines and integrated design



Tailored Carpet Floor Mats (set of 4)

- Contoured and Colourfast
- Driver's side locating clip



Bonnet Protector (smoked)

- LIV-resistant
- Durable



Tinted Stylevisors (set of 4)

- · Reduces fogging without you getting wet
- Slimline and UV-resistant



Towbar, Towball & Trailer Wiring Harness4

- Trouble-free towing



Alloy Nudge Bar

- Polished aluminium

1. iPad® is a registered trade mark of Apple Inc. The iPad® holder has been designed to hold an iPad® 1,2 or 3 securely. To ensure occupants are protected in the event of a collision, the screen protector must be fitted to the iPad® when in use. iPad® not included. 2. Only suitable for use with a retractable seatbelt. 3. Lights not included. 4. Maximum ball download 100kg (150kg with Hyundai Genuine Load Assist Kit, at additional cost. See your nearest Hyundai dealer for prices). Towing capacity Diesel and Petrol Auto = 2000kg, Towing capacity Diesel and Petrol Auto = 2

iCare Terms (from inside cover)
\*5 year/unlimited km warranty: Applies to new passenger vehicles used for private/domestic purposes. Excludes vehicles used at any time for "commercial application" as defined in the vehicle warranty policy, for which a 5 year/130,000km (whichever occurs first) warranty applies. Refer to full warranty terms & conditions for details and exclusions. "Lifetime Service Plan: For the benefit of Hyundai owners, Hyundai provides online quotes, which specify the maximum price applicable for a vehicle's next scheduled maintenance service at a participating authorised Hyundai dealer and using genuine Hyundai parts (where required). Online quotes are available at www.hyundai.com.au, apply for a stated effective period only and may change after that effective period without notice. Standard scheduled maintenance services are of limited scope. The benefit of online quotes is available for all Hyundai's, for their lifetime. "Roadside Support Plan: Complimentary 12 months Roadside Support when you purchase a new Hyundai passenger vehicle (excluding rental buyers). Further Roadside Support extensions are available, each for 12 months from the date of a scheduled maintenance service at a present the part of a scheduled maintenance service at a present and the part of the part of

†All Hyundai Genuine Accessories are subject to warranty conditions. See your nearest Hyundai Dealer or visit our website at www.hyundai.com.au for full warranty terms and usage recommendations. Accessories pictured are all sold separately at an additional cost.





The Santa Fe Elite model featured above in Phantom Black is accessorised with Hyundai Genuine Whispbar Quiet Roof Racks<sup>5</sup>, Surfboard Carrier, Front Park Assist<sup>6</sup>, Bonnet Protector, Headlight Protectors (set of 2), Tinted Stylevisors (set of 4), Side Steps, Alloy Nudge Bar, Towbar, Towball and Trailer Wiring Harness<sup>4</sup>. All sold separately at additional cost. Surfboard not included.





C. O'-dan ennadity	J A II tope (	, 750	trac (2 350 cc) 2 18cac (2 100	7 100
Number of cylinders	C# lides (6,555 cc)		4 in-line	C'133 CC)
Valve system Maximum power	Twin overhea	n overhead cam sha ann RPM	Twin overhead cam shafts, 4 valves per cylinder @ 6.300 RPM	er MAN RPM
Maximum torque	242 Nm @ 4,250 RPM	DEU BAN	421 Nm (M/T) / 436 Nm (A/T)	436 Nm (A/T)
Fuel sustem	Gasoline Direct in jection (GDi)	niaction (filli)	© 1,800-2,500RPM	2,500RPM
Bore x stroke	88.0 mm x 97.0 mm	97.0 mm	85.4 mm × 96.0 mm	96.0 mm
Compression ratio	11.3:1		16:	
AWD (All-Wheel Drive) system	2:4 ODI (FE(IO))		Active On-Demand 4WD	(Diesel)
Manual		6 Speed Manu	6 Speed Manual Transmission	
Automatic	6 Speed Automatic Tran	itic Transmission wii	6 Speed Automatic Transmission with electronic sequential manual mode	l manual mode
Gear ratio	Manual	Automatic	Manual	Automatic
lst	3.769	4.639	3.538	4,651
2nd	1.931	2.826	1.909	2.831
4th	1.276	1.386	0.814	1.385.1
Sth	1.027	1.000	0.737	1.000
6th	0.897	0.772	0.628	0.772
Reverse	3.588	3.385	3.910	3.393
Final drive ratio	5.071 (1st, 2nd, Reverse) / 3.737	3648	4.750 (1st, 2nd, Reverse / 4.071	3 195
0.000	(3rd, 4th, 5th, 6th)	0	(3rd, 4th 5th, 6th)	91.00
Steering	2.4 GDi (Petrol)	P <b>etrol)</b> Matar Driven Paw	er Steering (MDPS)	i (Diesel)
Column		Manual Tilt & Telescopic	& Telescopic	
Minimum turning circle diameter		10.9	10.9 metres	
Detween kerbs / walls				
lock to lock		2	2.95	
Suspension	2.4 GDi (Petrol)	Petrol)	R 2.2 CRDi (Diesel)	i (Diesel)
Front		MacPherson	MacPherson Strut system	
Brakes	2.4 GDi (Petrol)		R 2.2 CRDi (Diesel)	i (Diesel)
General	Dual diagonal, Sp	Split Circuit, Power-Assisted Braking	ssisted Braking System	System with Electronic
Front		Ventilated	Ventilated Disc Brakes	
Rear		Solid Di	Solid Disc Brakes	
ABS	4-Wheel Electronic	, 4 Sensor 4 Channe (EBD) Brake Torque	4-Wheel Electronic, 4 Sensor 4 Channel with Electronic Brakeforce Distribution (EBD) Brake Torque Distribution Sustem	force Distribution
Dimensions				
Exterior		4.00		ı
width		1 86	1 890 mm	
Height with roof rails		1,69	1,690 mm	
Wheelbase		2,70		
Wheel tread – front / rear	1,633 (AC	,633 (AC) 1,628 (ET & HLD)	HLD) / 1,644 (AC) 1,639 (ET & HLD)	& HLD)
(based on kerb weight)		185	185 mm	
Approach / departure / ramp		16.9 / 21.5 /	16.9 / 21.5 / 17.1 degrees	
break over angle		1007	in action	ı
Head room front / centre / rear	1	006 / 992 / 875 mm	1,006 / 992 / 875 mm (971 / 951 / 875 mm)	
Leg room front / centre / rear		1.048 / 1.0	1.048 / 1.000 / 765 mm	
Shoulder room front / centre / rear		1,508 / 1,48	1,508 / 1,480 / 1,349 mm	
Hip room front / centre / rear		1,439 / 1,40	1,439 / 1,406 / 1,120 mm	
Cargo volume (VDA): Min / Max			516 litres / 1,615 litres	
Weight (Kerb / 6VM)	1.697 = 1.83/ / 2.5	2510 Petrol)	1 790 - 1 927 / 2 600	77 / 2600
Auto	1,727 - 1,86	1,864 / 2,510	1,831 - 1,968	68 / 2,600
Towing Capacity		770 1-074	2000 (350) - (4.4	
Braked / Unbraked  Roof rail hars load limit	2,5	2,500 / 750 kg (Manual)	ual) 2,000 / 750 kg (Auto) 100 kg	
Maximum towball weight		10	100 kg	
Fuel Consumption*	2.4 GDi (	GDi (Petrol)	R 2.2 CRDi (Diesel)	i (Diesel)
	Manual	Automatic	Manual	Automatic
Combined (L/100km)	9.0	9.0	6.6	7.3
Urban (L/100km)	12.2	122	8.7	9.6
Extra (L/100km)	7.1	7.1	5.4	5.9
LU) (Lombined a/km)	209	209	174	192

the condition of the vehicle.	†Source: Australian Design Rule 81/(	Fuel tank capacity
	81/02. Fuel consumption will vary depending on a combination of driving habits and	64 litres

(EBD) & Brake Assist SC) & Traction Control Exelling Exelling  Don front seat belts  of and sub-woofer all  r and sub-woofer all	•		•	Height adjustable taver's seat.  Height adjustable head restraints (forward tilt function on front seats)
36 R18 types				Height adjustable driver's seat
283/65 R19 types		•		
see 8. 2 25/25 RIB tyres	•	•		Leather appointed seats*
eek 8. 25/50/8 / RB Juyes			·	Cloth seats
sk 8 235/55 R19 tyres  sk 8 235/55 R19 tyres	·	·	·	Rear root mounted aerial Occupant Comfort
sk 8 235/55 F19 types  sk 8 235/55 F19 types  wheel  spement (ABS) with Electronic Broileforce Distribution (EBD) & Braice Assist  log (DRL)  specialized Specialized Control (DBC)  c)  specialized SpAS, with Electronic Stability Control (ESC) & Traction Control  c)  specialized SpAS, with Electronic Stability Control (ESC) & Traction Control  c)  specialized SpAS, with Electronic Stability Control (ESC) & Traction Control  c)  specialized SpAS, with Electronic Stability Control (ESC) & Traction Control  c)  specialized SpAS, with Electronic Stability Control (ESC) & Traction Control  c)  specialized SpAS, with Electronic Stability Control (ESC) & Traction Control  c)  specialized SpAS, with Electronic Stability Control (ESC) & Traction Control  c)  specialized SpAS, with Electronic Stability Control  space of Spassing Spassing SpAS, with Front Parking sensors  specialized SpAS, with Front Parking sensors  specialized SpAS (SpAS), with Front Parking Spassing SpAS, with Front Spassing SpAS, with Front Parking Spassing SpAS, with Front Parking Spassing SpAS, with Front Parking Spassing SpAS, with Front Spassing SpAS, with Front Parking Spassing SpAS, with Front Parking Spassing SpAS, with Front Parking Spassing SpAS, with Front Spassing SpAS, with Front SpAS, with Front Parking SpAS,				Steering wheel-mounted audio & phone controls
bls & 235/55 R19 types  wheel  in the ABS with Electronic Brakeforce Distribution (EBC) & Brake Assist  againment (ABS) with Electronic Stability Control (ESC) & Traction Control  in the ABS with Electronic Stability Control (ESC) & Traction Control  in the ABS with Electronic Stability Control (ESC) & Traction Control  in the ABS with escort function  in the A			•	Bluetooth® connectivity (Handsfree phone operation & audio streaming)^
bis & 235/55 ft 9 types  wheel  spannent (ABS) with Electronic Braileforce Distribution (EBD) & Braile Assist  log (PHID) headamps with spanner system & auto-levelling  spannent (NSM) with Electronic Stability Control (ESC) & Traction Control  ic)  log (PHID) headamps with washer system & auto-levelling  spanners  system (SPAS) with frort parking sensors  system (SPAS) with frort parking sensors  system (SPAS) with frort parking sensors  stegrated into dishboard centre display)  respect of all occupants  frort passenger seatbelt, door ajar, check engine)  say 8 front passenger seatbelt, door ajar, check engine)  stegrated into Electronic Park Brake  ros 8 pesper airbags  senger airbags  senger airbags  senger airbags  senger airbags  senger seatbelt, door ajar, check engine)  say 3rd row)  1				AUX / USB audio input with digital iPod® compatibility
bis & 235/55 R19 types		•	•	MP3 CD player with AM/FM tuner
bs & 235/55 R19 types  wheel  is & 235/55 R19 types  wheel  is blue 235/55 R19 types  wheel  is blue 235/55 R19 types  is	•		-	Premium audio system featuring 6 speakers, 2 tweeters, centre speaker and sub-woofer all powered by an external amplifier
bb & 225/56 R19 types			•	Audio system with 6 speakers including front tweeters
bls & 225/56 R19 types         -				
bls & 225/56 R18 lighes	-	1	·	4.3" Touch screen audio system
	ŀ			Multimedia Suetem Multimedia Suetem
				Master central locking switch on driver door trim
				Keyless entry with burglar alarm
				unlock when ignition key removed and inside door unlock function
Bitypes				Engine immobiliser Hi undaj Artivo I ockina Operation (HALO) includina speed sensina auto door lockina auto door
Bigues				Central locking
Bigges				Security
ic Brake force Distribution (EBD) & Brake Assist  tronic Stability Control (ESC) & Traction Control  le Control (IDBC)  vasher system & auto-levelling   t function  f parking sensors  centre display)  le upper mounts (4 stage) on front seat belts  seats   le upper mounts (4 stage) on front seat belts   seats				ISOFIX (outboard seats – 2nd row)
ic Brake force Distribution (EBD) & Brake Assist  tronic Stability Control (ESC) & Traction Control  le Control (IDBC)  1 t function  1 t function  1 t function  2 centre display)  2 centre display)  3 le upper mounts (4 stage) on front seat belts  5 le upper mounts (4 stage) on front seat belts  5 le upper mounts (4 stage) on front seat belts		•	•	3 child restraint anchors in second row rear seats
ic Brake force Distribution (EBD) & Brake Assist  tronic Stability Control (ESC) & Traction Control  le Control (IDBC)  1 Masher system & auto-leveling				Seating One tourh flat folding 2nd row seats
ic Brakeforce Distribution (EBD) & Brake Assist  tronic Stability Control (ESC) & Traction Control  le Control (IDBC)  washer system & auto-levelling	ŀ	ŀ	ŀ	t holder (2nd &
Brakeforce Distribution (EBD) & Brake Assist  ronic Stability Control (ESC) & Traction Control  e Control (IDBC)  washer system & auto-levelling  parking sensors  entre display)  c Park Brake  c Park Brake  et L door ajar, check engine)  eupper mounts (4 stage) on front seat belts				Seat belt reminder (driver & front passenger)
				3 point retractable seat belts for all occupants
es s		•	•	retensioners, load limiters & height adjustable upper mounts (4 stage) on front seat belts
es s	١	٠	٠	Driver's knee airbag Soat helts
es s				Side curtain airbags (front & second row)
Bistribution (EBD) & Brake Assist  Control (ESC) & Traction Control  I I I I I I I I I I I I I I I I I I I		•	•	Dual side front (thorax & pelvis) airbags
Bitribution (EBD) & Brake Assist  Control (ESC) & Traction Control  D  m & auto-levelling			·	Driver and front passenger airbags
Bistribution (EBD) & Brake Assist  Control (ESC) & Traction Control  D)  m & auto-levelling   -				Passive Safety Airbans
heek & 255/50 R19 tyres				driver & front passenger seatbelt, door ajar,
heels & 255/50R 18 Jujes			•	Rear fog lamps
heels & 235/50 R18 Jujes			•	Auto Hola Turction incorporated into Electronic Park Blake Front foo lamps
heek & 255/50 R19 types				Front park assist
Signification (EBD) & Brake Assist  Control (ESC) & Traction Control  n & auto-levelling			•	Rear park assist
buton (EBD) & Brake Assist  ntrol (ESC) & Traction Control  auto-levelling	•	•	•	Rear view camera (integrated into dashboard centre display)
### S/55 R19 Types				Electrochromatic (auto-dimming) rear view mirror with compass
85/55 R19 types				Day / night rear view mirror
SS(40 RIB lighes				Lane Departure Warning (LDW) Sustem
ASS/SR R19 tyres				LED rear combination lamp
ABS) with Electronic Brakeforce Distribution (EBD) & Brake Assist				Automatic dusk sensing headlamps with escort function
SS R19 tyres				Projector beam headlamps
SS R19 tyres		•	•	Cornering lights (static)
8 Brake Assist	•	•	•	Daytime running lamps (DRL.)
stribution (EBD) & Brake Assist Control (ESC) & Traction Control				ioh Intensitu Discharge (HID) headlamps with washer sustem & auto-levelling
stribution (EBD) & Brake Assist Control (ESC) & Traction Control	·	ŀ	Ŀ	Hill-start Assist Control (HAC) & Downhill Brake Control (DBC)
35/55 R19 tyres				System (TCS)
55/55 R19 tyres				ystem (BAS)
35/95 R19 tyres				Systems Auth-skid Braking System (ABS) with Electronic Brake force Distribution (EBD) & Brake Assist
35/90 R18 tyres	ŀ	ŀ	·	ruil-size spare alioy wieei
•				19" x 7.5J alloy wheels & 235/55 R19 tyres
	1			18" x 7.5J alloy wheels & 235/60 R18 tyres
				1. Vivo aind Milespio Cooker all Alies

"Safflav Update Plan: Only applies to new vehicles with factory-fitted satellite navigation. HERE" is a registered tradenak of Nobia Corporation. Maximum number of 2. updates, delivered on an annual cycle within 3 years of the vehicle's initial purchase. Free map updates only apply if the vehicle completes a scheduled service at a participating Hyundia dealer. Bluebooth® is a registered tradenark of Bluebooth Sls. Inc." Please check your Bluebooth® device is capabilities to ensure compatibility.

\*Leather appointed seats means parts of the seats have a combination of genuine and artificial leather, but are not wholly leather. Flor® and Fad® are registered tradenarks of Apple Inc., registered in the U.S. and other countries.

Air contribining with outlets for second row (third row separate a/c on) Heat ducting to rear seat floor (up to third row) Heat ducting to rear seat floor (up to third row)  Storage Solutions Storage Solutions Storage Solutions Storage Solutions Storage Solutions Storage Solutions Storage The Compartment with cooling	Air contribining with cutter for second row (third row separate a/c on)  Air contribining to rear seat floor (up to third row)  Rear heated glass  Smart Tailgate (rear power tailgate with hands-free operation)  Smart Tailgate (rear power tailgate with hands-free operation)  Smort Tailgate (rear power tailgate with hands-free operation)  Smort Tailgate (rear power tailgate with hands-free operation)  40 / 20 / 40 galt, forward folding and row seats  50 / 50 third row seats forward folding (flat cargo floor)  Front seat back pockets  Front seat back pockets  Map pockets with bottle burges in all door trins  Dashtop storage compartment with push open lid  Bashtop storage compartment lid noof mounted console	conditioning with outles for second row (third row separate a/c cn)  t ducting to rear seat floor (up to third row)  - theated glass  top-Soutions  In Taligate frear power taligate with hands-free operation)  - w box compartment with cooling - va box compartment with push open lid  - van tal back pockets - van taligate with push bugges in all door trims - van door groups of the push open lid - van door groups of the push open lid - van door groups of the push open lid - van door groups of the push open lid - van door groups of the push open lid - van door groups of the push open lid	conditioning with outless for second row (third row separate a/c cm)  I ducting to rear seat floor (up to third row)  I heated glass  Guesoputions  The largate (rear power taligate with hands-free operation)  I a box compartment with cooling  I a box compartment with provided with cooling  I a box compartment with provided wit	onditioning with outles for second row (third row separate a/c cn)  I ducting to rear seat floor (up to third row)  I heated glass  Operations  It Taligate frear power taligate with hands-free operation)  I a box comparment with cooling  I a box control with cooling  I a box contro	onditioning with outless for second rows (third row separate a/c on)  d outling to rear seat floor (up to third row)  releated glass  corpositions  expectations  expectations  releated glass  corpositions  expectations  expect	onditioning with outles for second row (third row separate a/c on)  d outling for rear seat floor (up to third row)  heated glass  supersolutions  provides a supersolutions  by compartment with rordin  by compartment with rordin  - by compartment with rordin  - by compartment with rordin  - compartment with rordin co	onditioning with outles for second row (third row separate a/c on) d ducting for rear seat floor (up to third row) hearta class see Solutions	conditioning with outlets for second row (third row separate a/c on)  t ducting to rear seat floor (up to third row)  r heated class  •	conditioning with outlets for second row (third row separate a/c on)  • duriting to rear seaf floor (or in third row)	and a source contracts of their contracts	Full auto, dual zone climate control with duster ionizer –	Manual air conditioning	Lenve consule ambient lighting & mood lamp Interior Ventilation	Illuminated vanity mirrors with flap covers & ticket holder on sunvisors  •	Illuminated, lockable, glove box with opening dampener	an lamps for 2nd row passengers - in tailp in 2nd row passengers -	p lamps for	Fade-out interior lights	Supervision cluster with colour TFT LCD centre display  - Taythesi Jamps on front choose - Taythesi Jamps on front choose	Interior Lighting	Carbon fibre effect finish on dash surround -	Matte paint finish on centre fascia, transmission surround & inserts in steering wheel  whold drain effect finish on dash surround  •	Aluminium effect finish on door handles, air vent & transmission gear knob	Premium wrapped steering wheel rim & transmission gear knob  Premium seat arm rest with matte chrome door emblems  •	Interior Styling	Roof rails	Front and rear mud flaps		Rear spoiler with integrated LED high mount stop lamp	Puddle lamps in side mirrors with courtesy lamps in front door handles	Chrome exterior door handles -	Body colour coated front radiator grille with chrome coating  - Thomas front radiator ordinates and the control of the coating	Exterior Styling	Scurr piates  Stamped "Santa Fe" stainless steel scuff plates -	12V power outlets: 2 front, 1 rear of centre floor console & 1 rear cargo area	Electric petrol flap release switch on driver door trim	Sear shift indicator	Front & rear power windows  Poor door curtain (Manual tung)	Driver one-touch auto up/down incorporating anti-pinching safety feature	Active ECO mode for efficient driving (Auto only)	Trip computer with instant & average fuel consumption, distance to empty, trip distance, average screen is a barcer time readout.	se control with steering wheel mounted controls	Auto dipping side mirrors -	Electric heated side mirrors -	ic fol	g wipers	Panorama glass roof -	Heated rear seats (2 step)	Air ventilated front seats (3 step) - Heated front seats (3 step) -	Integrated Memory System (IMS) on driver's seat  - Air worklished front coats (2 stop)	Electrically adjusted front passenger seat -	driver's seat (8 way)	Occupant Comfort AC
			$\forall$	_		$\Box$	+		$\pm$	+		Н	▋	$^{+}$	Н	$^{+}$				٢	$^{\dagger}$		Н					Н	$^{+}$				ı	+	+		$^{\dagger}$	$^{\dagger}$	+	П		$^{+}$	$^{+}$	Н	+			Н			$^{\dagger}$	Н	Ξ.

