





# WELCOME TO HYUNDAI

As a testament to our worldwide commitment to quality, Hyundai is now one of the world's fastest growing automotive brands. The success we have achieved over the past decade has come about by producing cars that embody quality, innovation and individuality... cars that are underpinned by 5–star quality in design, build, features and safety.

If these are the qualities you're looking for in your next vehicle, we warmly welcome you to Hyundai's vast global family of astute and highly satisfied drivers.

# NEW THINKING. NEW POSSIBILITIES.

Each new Hyundai vehicle is the product of new thinking – of looking afresh and questioning the way things have been done in the past. And from new thinking comes new possibilities.

To realise the transformative power of this approach, we have invested in world-class manufacturing and recruited some of the world's best automotive engineers and designers. At every opportunity we have also looked at how to use world-leading automotive technologies to make your driving experience more comfortable, more enjoyable and much safer than ever before.

In every way, and from every angle, each new Hyundai vehicle embodies this philosophy and our total commitment to the concept of new thinking and new possibilities.





# FLUIDIC DESIGN

Hyundai's Fluidic Design philosophy is inspired by nature and life itself. It blends the natural and fluid elements that surround us all with the more rigid surfaces and structures of each vehicle to create an impression of constant graceful motion.

We consider it an integral part of our DNA, for although each Hyundai has its own individual character, Fluidic Design constitutes a common platform that connects each and every vehicle in the range via a distinctive and stylish look; one that is unmistakably Hyundai.

Our unique Fluidic Design approach gives every new Hyundai a sense of style and perpetual motion. But there's more to it than meets the eye; our Small Car Range also incorporates aerodynamics that translate directly into improved performance, at both high and low speeds, along with reduced fuel consumption.









### LIFETIME SERVICE PLAN#

Protect your car with genuine servicing, flexible online bookings and competitive quotes for every Hyundai model.

### ROADSIDE SUPPORT PLAN\*

A helping hand when you need it – Roadside Assist for up to 10 years when you service with us at a Hyundai iCare Service Centre.

### 5 YEAR UNLIMITED KILOMETRE WARRANTY<sup>^</sup>

We're so confident in the quality of our passenger vehicles, we back them with a 5-year unlimited kilometre warranty.

### SATNAV UPDATE PLAN+

For vehicles equipped with satellite navigation, you can stay on track with updated maps – refreshed twice in the first 3 years, when you service with Hyundai.

### GENUINE SERVICING; GENUINE PARTS

Your Hyundai iCare Service Centre offers the assurance of factory–trained technicians, using Genuine Hyundai Parts.

### CUSTOMER CARE CENTRE

Our Australian-based Customer Care Centre is available Monday to Friday between 8:30am and 7pm (AEST), on 1800 186 306. Feel free to call if you have any questions.

To learn more about the benefits available to Hyundai owners, simply go to www.hyundai.com. au/owners

- \*Lifetime Service Plan: For the benefit of Hyundai owners, Hyundai provides online quotes, which specify the maximum price applicable for a vehicle's next scheduled maintenance service at a participating authorised Hyundai dealer and using genuine Hyundai parts (where required). Online quotes are available at www.hyundai.com.au, apply for a stated effective period only and may change after that effective period without notice. Standard scheduled maintenance services are of limited scope. The benefit of online quotes is available for all Hyundai vehicle's for their lifetime.
- \*Roadside Support Plan: Complimentary 12 months Roadside Support when you purchase a new Hyundai passenger vehicle (excluding rental buyers). Further Roadside Support extensions are available, each for 12 months from the date of a scheduled maintenance service at a participating authorised Hyundai dealer (unless vehicle is more than 108 months (9 years) from the original new car sale date, in which case entitlement to Roadside Support ends when vehicle reaches 120 months (10 years) from original new car sale date).
- ^5 year/unlimited km warranty: Applies to new passenger vehicles used for private/domestic purposes. Excludes vehicles used at any time for "commercial application" as defined in the vehicle warranty policy, for which a 5 year /130,000km (whichever occurs first) warranty applies. Refer to full warranty terms & conditions for details and exclusions.
- **+SatNav Update Plan:** Only applies to new vehicles with factory-fitted satellite navigation.

Find out more about all Hyundai iCare plans and offers, including terms and conditions, by visiting www.hyundai.com.au/icareterms

# HYUNDAI SMALL CARS

# Small cars designed to make a big impression

Hyundai offers you an impressive range of small cars that are big on design, build quality, agility and performance, yet with all the appointments and space you'd expect from a larger vehicle.


Choose from the eye-catching, new i30 Series II range, available in Active, Active X, Tourer, Tourer Elite, SR, SR Premium and Premium variants, powered by petrol or diesel engines; or the sleek Elantra Series II in Active, SE, Elite and Premium variants, which gives you an exceptionally high level of standard inclusions and specifications in addition to even greater levels of comfort and safety.

No matter which model you choose, you can be assured of a driving experience more enjoyable than ever before.



	Elantra Series II	i30 Series II				
Body Shape	Sedan	Hatch			Tourer	
Variant	Active / SE / Elite / Premium	Active / Active X / Premium	Active / Active X	SR / SR Premium	Tourer	Tourer / Tourer Elite
Engine	1.8 MPi Petrol	1.6 CRDi Diesel	1.8 MPi Petrol	2.0 GDi Petrol	1.6 GDi Petrol	1.6 CRDi Diesel
Cylinder Capacity	1,797 сс	1,582 сс	1,797 сс	1,999 сс	1,591 cc	1,582 сс
Max Power (kW)	110 kW @ 6,500 RPM	100 kW @ 4,000 RPM	107 kW @ 6,500 RPM	124 kW @ 6,500 RPM	98 kW @ 6,300 RPM	100 kW @ 4,000 RPM
Max Torque (Nm)	178 Nm @ 4,700 RPM	260 Nm @ 1,500 - 3,500^ 300 Nm @ 1,750 - 2,500 RPM†	175 Nm @ 4,700 RPM	201 Nm @ 4,700 RPM	163 Nm @ 4,850 RPM	300 Nm @ 1,750 - 2,500 RPM
Fuel Consumption Combined* (L/100km)	6.6 L/100 km <sup>^</sup> 7.1 L/100 km <sup>#</sup>	4.6 L/100 km <sup>^</sup> 4.9 L/100 km <sup>†</sup>	7.0 L/100 km <sup>^</sup> 7.3 L/100 km#	7.3 L/100 km <sup>^</sup> 7.7 L/100 km#	6.0 L/100 km†	4.8 L/100 km <sup>†</sup>
CO₂ Combined (g/km)	158 <b>^</b> 169#	125 <b>^</b> 129†	160 <b>^</b> 170#	170 <b>^</b> 179#	140 <sup>†</sup>	127 <sup>†</sup>

<sup>\*</sup>Source: Australian Design Rule 81/02 static laboratory combined average city and highway cycle test. Fuel consumption will vary depending on a combination of driving habits and the condition of the vehicle



Figures based on Manual Transmission variants.

<sup>#</sup>Figures based on Automatic Transmission variants

<sup>†</sup>Figure based on 7 Speed Double Clutch Transmission variants.

### SMALL CARS





# COMBINING POWER WITH EFFICIENCY

At Hyundai, we believe that the heart of a great vehicle is its engine. That's why we've designed a class-leading range of advanced Petrol and Diesel (i30 Series II only) engines especially for our Small Car Range that not only match their sporty good looks with impressive performance, but also incorporate sophisticated engineering techniques and advanced technologies that work together perfectly to deliver impressive levels of fuel efficiency and lower CO<sub>2</sub> emissions.









### 1.8 MPi Petrol engine



Elantra Series II engine shown

### LATEST TECHNOLOGY ENGINES. PETROL OR DIESEL

In addition to the 1.8 MPi Petrol engine, the i30 Series II also features a more powerful 2.0 litre GDi variant, as well as a 1.6 litre Diesel engine, which offers exhilarating, off–the–line acceleration with up to 300  $\rm RPM$ ) in combination with exceptional fuel efficiency.

The Elantra Series II features a highly advanced 1.8 litre MPi Petrol engine made of strong yet light aluminium that delivers up to 110 kW of power and 178 Nm of torque (peak power and torque at different RPM).

Available with a choice of two transmission systems, this light engine also incorporates Continuously Variable Valve Timing technology on both cam shafts, helping to deliver significantly greater fuel efficiency – as little as 5.6L/100km on a highway cycle. When combined, the Elantra Series II's powerful performance, exceptionally low fuel consumption and reduced  $\mathrm{CO_2}$  emissions all add up to one of the best performers in its class.

### FINE-TUNED FOR AUSTRALIAN CONDITIONS

Hyundai's small cars offer quick and nimble driving in the city, and real touring performance out on the open road.

Featuring steering and suspension systems that have been rigorously tested and fine-tuned for Australian road conditions, each vehicle in the Small Car Range incorporates an array of intelligent driver assistance technologies to help you reach your destination in relaxed style.

# GIVING NEW MEANING TO 'STYLE'

Hyundai's new Small Car Range reflects a further evolution of our unique Fluidic Sculpture design philosophy. Sporty looks and dynamic proportions set both the i30 Series II and Elantra Series II apart from all their competitors, with a look that is both eye-catching and sophisticated.

Shaped and styled to impress and perform, the new i30 Series II boasts a host of design enhancements including an upgraded front grille incorporating black slats with satin chrome inserts, along with a new hubcap design for its 16" steel wheels (Active only) and a new 16" alloy wheel design (Active X, Tourer and Tourer Elite only).

The i30 Series II SR, SR Premium and Premium variants now feature stylish new LED daytime running lamps, a new sports front grille and new 17" alloy wheels in qunmetal grey finish.

The Elantra Series II incorporates a stylish new headlamp design, an updated front bumper and new rear bumper design, plus a range of new head-turning alloy wheel designs (SE, Elite and Premium only).





### SMALL CARS





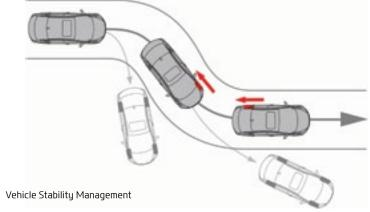


# MAKING YOUR SAFETY A PRIORITY

At Hyundai, every vehicle in our Small Car Range is designed with safety at the top of our mind, right from the very beginning. It's also a key element throughout every phase of engineering and production, and the reason why every i30 Series II and new Elantra Series II incorporates high-tensile strength steel applied to safety-critical areas for a super-strong chassis. Along with steel reinforced door modules and intrusion beams to provide greater protection in the event of a collision.


Drive any vehicle within our Small Car Range and you can be assured it's been designed and built to achieve Australia's maximum 5–star ANCAP safety rating; because at Hyundai your safety is our priority, first and foremost.















# ACTIVE SAFETY

### ANTI-LOCK BRAKING SYSTEM (ABS) WITH ELECTRONIC BRAKEFORCE DISTRIBUTION (EBD)

To help keep you out of danger in emergency situations, the ABS with EBD work to help prevent the brakes from locking up and optimises braking pressure between the front and rear wheels to shorten braking distances.

### **BRAKE ASSIST SYSTEM (BAS)**

BAS measures the speed with which the brake pedal is depressed. When panic braking is detected, the Brake Assist System automatically develops maximum brake boost in order to mitigate a driver's tendency to brake without enough force.

### TRACTION CONTROL SYSTEM (TCS)

The TCS assists by reducing wheel spin on slippery or uneven road surfaces.

### VEHICLE STABILITY MANAGEMENT SYSTEM (VSM)

If you find yourself in a situation where your vehicle begins to skid away from your intended direction, VSM applies steering assistance, guiding you to the correct steering position to help you maintain control.

### **REAR PARK ASSIST**

When reversing, rear sensors emit an audible warning sound to alert you to objects that might be outside your field of vision.

### AUTOMATIC DUSK SENSING HEADLIGHTS

To increase driving safety and the visibility of your vehicle to other drivers, headlights are automatically turned on as daylight begins to fade. (Not available in Active, Active X and Tourer variants on the i30 Series II and Active and SE variants on the Elantra Series II).

### LED DAYTIME RUNNING LAMPS (DRL)

LED DRLs create a striking impression and increase visibility of the vehicle to other road users. (Available only in SR, SR Premium, Premium, Tourer and Tourer Elite variants of the i30 Series II).

### **REAR VIEW CAMERA**

To assist you while parking in tight spots and to help avoid accidents, a rear view camera displays the area behind the vehicle. (Available in all variants of the i30 Series II and in Elite and Premium variants of the Elantra Series II).





## PASSIVE SAFETY

In the event of an impact, a range of passive safety features will help protect you and your passengers.

### i30 SERIES II

### 7-AIRBAGS

The i30 Series II is equipped with a comprehensive seven airbag safety system, including driver and front passenger airbags (to reduce head and neck injuries in the event of a head-on collision), nearside and offside curtain airbags (improving protection for the head in case of a side collision) and front side thorax airbags (to protect the chest and pelvis more effectively) and driver's knee airbag. (Available only in the i30 Series II model range).

### KNEE AIRBAG

Installed just below the steering column in the i30 Series II, the knee airbag is designed to reduce the risk of serious injuries to the driver's legs and knee in the event of a frontal collision. (Available only in the i30 Series II model range).

### ELANTRA SERIES II

### 6-AIRBAGS

The Elantra Series II model range offers six airbags, including driver and passenger airbags, two side thorax airbags at the front seating positions plus front and rear passenger side curtain airbags. (Available only in the Elantra Series II model range).



Elantra Series II Premium model shown





Just some of the leading edge technology features available in models across the range include:

### IN-DASH LCD TOUCH SCREENS

Driving never looked so inviting, or hi-tech, with all i30 Series II and Elantra Series II models featuring attractive in-dash touch screens for audio, communications or satellite navigation.

The i30 Series II (Active, Active X and Tourer only) incorporates a 5" touch screen audio system with AM/FM tuner, USB/AUX and MP3 capability, six speakers, media ripping/storage and Pandora® Internet Radio capability when connected to a Smartphone with mobile data access.

Elantra Series II (Active and SE only) have a 5" touch screen audio system with AM/FM tuner and MP3 capability, single CD player, six speakers, USB/AUX input, and Bluetooth.

Both model ranges offer a 7" LCD Colour touch screen\* Satellite Navigation system that incorporates SUNA™ live traffic updates^ and if you service your vehicle at any participating authorised Hyundai Service Centre you will be entitled to 2 complimentary HERE® SatNav updates#

### PANDORA® INTERNET RADIO†

Available only in the i30 Series II model range (Active, Active X and Tourer), with just a simple touch of your finger, Pandora® internet radio gives you and your passengers the music they love anytime, anywhere, through personalised radio stations created instantly from a single song or artist. The display screen also has a Pandora icon to stream internet radio from a wide variety of connected devices – iPhone or Android.

### BLUETOOTH CONNECTIVITY

Each vehicle's audio system includes Bluetooth® connectivity as standard, providing you with a safe, convenient, hands–free way to stay in touch with business, family and friends when out on the road.

### STEERING WHEEL-MOUNTED AUDIO AND CRUISE CONTROLS

To help you keep your eyes on the road, ergonomically positioned steering wheel-mounted switches, located near the thumb area, allow you to control audio, Bluetooth® (available in Elite, Premium, SR and SR Premium variants) and cruise control functions. In the Active variants of the i30 Series II and Elantra Series II, Bluetooth® controls are located on the dash unit.

### **DUAL ZONE CLIMATE CONTROL\***

The fully automatic climate control system offering dual zone functionality that allows the driver and front passenger to select separate temperature settings for maximum individual comfort.

### PROXIMITY SMART KEY AND PUSH BUTTON START\*

The proximity Smart Key allows you to unlock and lock your vehicle without handling the vehicle's key and turn on the engine by simply pushing the start button and depressing the brake pedal.

\*Not available in the Active, Active X and Tourer variants of the i30 Series II and Active and SE variants of the Elantra Series II.
^SUNA™ Traffic channel coverage is available in the following metropolitan

"SUITAIM Traffic channel coverage is available in the following metropolitan areas: Adelaide, Brisbane, Canberra, Gold Coast, Melbourne, Perth and Sydney and the following regional areas: Geelong, Bendigo, Ballarat, Hobart, Darwin, Newcastle, Central Coast, Wollongong, Sunshine Coast and Ipswich.

"SatNav Update Plan: Plan only applies to new vehicles with factory-fitted satellite navigation. HERE® is a registered trademark of Nokia Corporation. Maximum number of two updates, delivered on an annual cycle within 3 years of the vehicle's initial purchase. Free map updates only apply if the vehicle completes a scheduled service at a participating Hyundai dealer.

†Pandora, the Pandora logo, and the Pandora trade dress are trademarks or registered trademarks of Pandora Media, Inc. used with permission. Pandora requires a compatible mobile device from which data streaming can occur. This may incur data charges, check with the data provider for your mobile device. Pandora functionality depends on the level of compatibility of the mobile device. Bluetooth® is a registered trademark of Bluetooth SIG, Inc.

# REACHING NEW LEVELS OF COMFORT AND LUXURY

All i30 Series II and Elantra Series II models feature inviting interiors that combine high quality, soft touch materials for maximum comfort and a touch of luxury, plus smart ergonomic design for maximum convenience and enjoyment.

You appreciate immediately the thought and planning behind all interior appointments, for each has been meticulously designed to deliver exceptional driving comfort: space is maximised and every control, button or handle has been logically positioned for ease of use.

### HIGH QUALITY SEATING FOR SUPPORT AND STYLE

Throughout the Hyundai small car range, finely upholstered seating with multiple adjustments offer elegantly contoured style as well as exquisite comfort. For both short and long journeys. The model range also offers you a choice of smart, long-wearing woven cloth options right through to premium leather appointed seats\* in the i30 Series II Active X, SR Premium and Premium variants and the Elantra Series II SE and Premium variants.

### **HEATED FRONT SEATS**

Available in SR Premium and Premium variants of the i30 Series II and the Premium variant of Elantra Series II, front seats offer two levels of heating capability (in the Elantra Series II) and three levels of heating capability (in the i30 Series II) for extra warmth and comfort in winter and relief of any aches and pains.

### FLEX STEER™

Hyundai's innovative Flex Steer™ function allows you to customise your steering to the environment you are in. Normal mode is perfect for day-to-day driving; Sport mode enhances your drive on the open road; while Comfort mode provides a lighter steer and easier manoeuvrability in slow moving inner-city traffic.

\*Leather appointed seats mean parts of the seats have a combination of genuine and artificial leather, but are not wholly leather.





### SMALL CARS





# i30: ONE OF AUSTRALIA'S BEST SMALL CARS

The all-new i30 Series II hatchback range redefines the possibilities of small car motoring, with a range of models to suit every lifestyle.

Available with either Petrol or Diesel engines, each model in the new range builds upon the multi-award winning success of previous models, with a modern fluidic design, maximum 5-star ANCAP safety rating plus significant performance, style and feature enhancements.



### i30 SERIES II







# SPORTY AND STYLISH OUTSIDE. LOADS OF SPACE INSIDE.

The i30 Series II interior actually invites you to come inside. Radiating comfort and a real sense of luxury, it offers plenty of head, leg and shoulder room, plus more than a long-weekend's worth of cargo space for cases, bags and sports gear – as well as a whole lot more. With 60:40 split rear seats, the i30's total carrying capacity is more than impressive.

You'll be impressed by a wide range of advanced-technology interior enhancements, including a touch screen multimedia system, heated and air ventilated (Available only in SR Premium and Premium variants only) front seats and dual zone climate control (Available only in SR, SR Premium, Premium and Tourer Elite variants). There's even a handy glove box cooler, ideal for Australian summertime conditions.

You'll also be amazed at just how quiet the new i30 Series II is. Noise is a major factor in the quality of a driving environment, and Hyundai's engineers were relentless in the quest to reduce interior noise levels.

# NEW TECHNOLOGIES FOR A NEW DIMENSION IN COMFORT, CONVENIENCE AND PERFORMANCE

The i30 Series II has been designed for the way we live today. It's the car for people whose world travels with them – not just their family and friends, with an array of seamlessly integrated technologies that work in tandem with smart ergonomic design to continuously enhance comfort, convenience and safety.

The i30 Series II range also exceeds your expectations by offering an array of intuitive and advanced features that add that extra dimension to each and every drive.

### RAIN SENSING WIPERS

Windscreen sensors automatically turn on the wipers, providing hands-free comfort and safer driving during rainy weather. (Available in SR, SR Premium, Premium and Tourer Elite variants only).

### LED PUDDLE LAMPS

Puddle lamps located underneath the side mirrors automatically switch on when the vehicle is unlocked, making entry to the front seats easier and safer. (Available in SR, SR Premium, Premium and Tourer Elite variants only).

### ELECTRO-CHROMATIC REAR VIEW MIRROR (ECM)

The electro-chromatic Premium interior mirror automatically dims when it senses headlight glare from following vehicles. (Available in SR Premium and Premium variants only).

### ELECTRONIC PARK BRAKE (EPB)

Easy to initiate and release, the electric park brake eliminates the need for a parking brake lever or pedal. (Available in SR Premium and Premium variants only).

### **REAR VIEW CAMERA**

For added safety, every vehicle in the i30 range has a rear view camera to assist you whilst you park in tight spots and help you to avoid accidents. The rear view camera displays the area behind the vehicle on the i30 Series II's centre console touchscreen.





### i30 SERIES II



# ACTIVE AND ACTIVE X

If you're seeking a dynamic and stylish small car that's a cut above the rest, then the i30 Series II Active or Active X may be exactly what you need.

Both variants offer you a choice of either Hyundai's nimble 1.8 MPi Petrol engine or its gutsy, fuel efficient 1.6 CRDi Diesel engine. No matter which model you choose to spoil yourself with, you can be assured that the smooth power within is perfectly matched by its eye-catching exterior.

### **PANDORA**

An upgraded audio system also incorporates the advanced Pandora® internet radio† system when connected to a compatible iOS or Android smartphone. You are able to interact with the Pandora® app on your smartphone via the in-dash 5" multimedia display to provide you and your passengers with the music you love anytime and anywhere with the touch of your finger.

With a slightly sportier look and feel, the i30 Series II Active X comes with 16" new-design alloy wheels and electric folding external mirrors with integrated LED side repeater lights that blend beautifully with the vehicle's graceful, flowing lines. It also looks great on the inside, with an interior that is spacious, comfortable and inviting featuring leather appointed seats,\* a premium steering wheel, gear knob, door trims, and dash cluster hood.





<sup>\*</sup>Leather appointed seats mean parts of the seats have a combination of genuine and artificial leather, but are not wholly leather.

<sup>†</sup> Pandora, the Pandora logo, and the Pandora trade dress are trademarks or registered trademarks of Pandora Media, Inc. used with permission. Pandora requires a compatible mobile device from which data streaming can occur. This may incur data charges, check with the data provider for your mobile device. Pandora functionality depends on the level of compatibility of the mobile device.

### i30 SERIES II ACTIVE AND ACTIVE X







# i30 SERIES II TOURER

The new i30 Series II Tourer combines European styling with an abundance of extra space and versatile seating. In fact, this intelligently designed and versatile vehicle boasts a total storage capacity of up to 1,642 litres, which is more than enough room for all your sporting and leisure equipment.

Hyundai's acclaimed Fluidic Sculpture design principles have been carefully integrated into the overall design, with new features such as our LED daytime running lamps (DRL) adding a touch of real style to this versatile vehicle.

The spacious new i30 Series II Tourer is further enhanced by the addition of roof rails as standard.

### **UNDER FLOOR STORAGE**

When it comes to extra storage space, the Series II Tourer makes every square centimetre count. The clever under floor storage compartment is a great place to store smaller or more fragile items.

### MODULAR FOLDING REAR SEATS

No matter what you take on your weekend adventures, the Series II Tourer's versatile seat layout allows for your cargo to be loaded and unloaded with ease. And with the rear seats down, a massive cargo area of 1,642 litres (rear seats folded) ensures you'll have room for items of every shape and size.

### CARGO BLIND

To keep your precious cargo away from prying eyes, the Series II Tourer comes complete with a cargo blind. And a safety barrier net will help keep larger items or taller loads secure in the rear of the vehicle.







### i30 SERIES II TOURER









Overseas model shown

# i30 SERIES II SR AND SR PREMIUM

The stylish new i30 Series II includes SR and SR Premium variants that are both tailor–made for fun. They offer a sportier look thanks to road–gripping 17" alloy wheels in a gunmetal grey finish, an updated sports front grille, LED Daytime Running Lamps (DRL) and a lower rear diffuser. The good looks continue inside with the addition of leather appointed seats\* to the already premium interior and in the SR premium variant, the cabin is filled with light from the Panorama glass roof.

But the real fun comes from the SR range's increased performance. Both variants are powered by a 2.0 GDi Petrol paired with your choice of 6–speed manual or automatic transmission, offering more power and more torque than the other 1.8 MPi Petrol engines in the Active range, as well as a bespoke, sports suspension developed for Australian conditions. The result is a sporty and engaging drive – plus it's faster and has more responsive handling.

<sup>\*</sup>Leather appointed seats mean parts of the seats have a combination of genuine and artificial leather, but are not wholly leather.



### i30 SERIES II SR AND SR PREMIUM



# **FEATURES**

There's an i30 Series II to suit every lifestyle. This award-winning car comes in a range of six models – from a smart 5-door hatch to our spacious 5-door wagon – each equipped with all the luxury and features you need to enjoy your driving experience.





S COMP



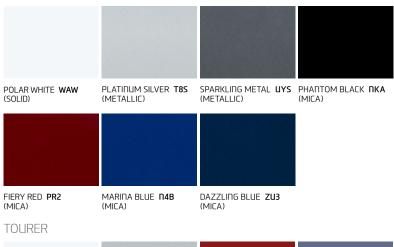






#### **EXTERIOR COLOURS**

#### HATCH





Colours are indicative only and may vary due to the printing process.

#### **INTERIOR TRIMS**



BLACK CLOTH INTERIOR



BLACK CLOTH INTERIOR



BLACK LEATHER APPOINTED SEATS\*

#### WHEELS



#### 16-inch steel wheels

(Standard on Active variant)

#### 16-inch alloy wheels

(Standard on Active X, Tourer and Tourer Elite variants)

#### 17-inch alloy wheels

(Standard on SR, SR Premium and Premium variants)

#### **i30 SERIES II VARIANT AVAILABILITY**

				Hatch			Tou	ırer
		Active	Active X	SR	SR Premium	Premium	Tourer	Elite
Petrol	Manual	•	•	•	•	-	-	-
Petrol	Auto	•	•	•	•	-	-	-
Petrol	DCT	-	-	-	-	-	•	•
Diesel	Manual	•	•	-	-	-	-	-
Diesel	DCT	•	•	-	-	•	•	•

#### DIMENSIONS

Exterior D	imensions	Ha	tch	Tourer
		Active X	Active, SR, SR Premium and Premium	All Variants
	Length	4,300	) mm	4,485 mm
	Width		1,780 mm	
	Height	1,470	) mm	1,500 mm
W	heelbase		2,650 mm	
Wheel	Front	1,555 mm	1,549 mm	1,555 mm
track	Rear	1,568 mm	1,562 mm	1,563 mm
Minimum g	ground clearance		140 mm	

#### Interior Dimensions

Interior Di	imensions	Hatch	Tourer
		All Va	riants
	Head room	1,018 mm	1,033 mm
Front	Leg room	1,067	7 mm
	Shoulder room	1,420	) mm
	Head room	963 mm	1,005 mm
Rear	Leg room	880	mm
	Shoulder room	1,395	5 mm
	Cargo capacity	378 L (rear seats up) / 1,316 L (rear seats folded)	528 L (rear seats up) / 1,642 L (rear seats folded)

<sup>\*</sup>Leather appointed seats mean parts of the seats have a combination of genuine and artificial leather, but are not wholly leather.

# ELANTRA SERIES II

The new Elantra Series II boasts a wide range of exterior and interior enhancements, and is now available in four variants, the Active, SE, Elite and Premium. Each combines smart design, technology and engineering to deliver the manoeuvrability and agility of a compact car, yet with all the appointments and space you'd naturally expect from a larger vehicle.

Its suspension has been developed specifically for Australian roads, delivering enhanced handling and a more comfortable ride. With the inclusion of numerous cutting-edge passive and active safety technologies, you can enjoy the ride with complete peace-of-mind. And with an exceptionally high level of standard inclusions and finishes, you'll love driving the Elantra Series II.



#### ELANTRA SERIES II



# A SMARTER INTERIOR ...DESIGNED FOR IMPROVED COMFORT AND CONVENIENCE

The Elantra Series II's stylish interior features a wave-like dashboard and a new 7" colour touch screen multimedia system (Elite and Premium only) with integrated Satellite Navigation with SUNA™ Live Traffic updates, iPod® and Bluetooth® connectivity†; so both your music and friends are closer than ever.

The supervision cluster features an OLED centre display (Elite and Premium only) which provides all vital drive information at a glance and thanks to convenient steering wheel-mounted controls, all key audio functions are within easy reach so you can simply focus on the road.

With loads of legroom, generous headroom and shoulder room for both front and rear–seat passengers, the Elantra Series II delivers all the luxurious space you'd expect in a much bigger car.

#### **GLOVE BOX COOLER**

The glove box cooler offers an ideal place to store drinks and snacks, while keeping them cool and fresh.


^ SUNA™ Traffic channel coverage is available in the following metropolitan areas: Adelaide, Brisbane, Canberra, Gold Coast, Melbourne, Perth and Sydney and the following regional areas: Geelong, Bendigo, Ballarat, Hobart, Darwin, Newcastle, Central Coast, Wollongong, Sunshine Coast and Ipswich.

iPod® is a trademark of Apple Inc. registered in the US and other countries. The Bluetooth® wordmark is owned by Bluetooth SIG Inc.

† Please check your Bluetooth® device's capabilities to ensure compatibility.









#### ELANTRA SERIES II













# INNOVATION MEETS INTELLIGENCE

At Hyundai, we believe in making innovation accessible to everyone. That's why the Elantra Series II is packed with an even wider array of smart features and technology.

Enjoy advanced functionality such as Push Button Start with proximity Smart Key, and dual zone climate control in the Elite and Premium variants.

The Elite and Premium variants also come equipped with numerous intuitive technologies, such as rain sensing wipers, automatic dusk sensing headlamps and electric folding mirrors.

Meanwhile in the Premium variant, heated front seats and an electric driver's seat with lumbar support help you to find the most comfortable position.





### DRIVING PERFORMANCE

At the heart of the Elantra Series II lies a highly advanced engine (purpose-designed and built by Hyundai) that's coupled to a choice of two transmission systems.

The 1.8 litre MPi engine delivers up to 110kW of power at 6,500 RPM while producing 178 Nm of torque at 4,700 RPM.

This light engine, together with the use of Continuously Variable Valve Timing technology on both cam shafts, helps deliver great fuel efficiency.

An electronic throttle control accurately manages air intake and engine torque, which further improves driveability, responsiveness and economy.

In addition, Elantra Series II's suspension has been tuned specifically for Australian conditions, providing you with an effortless and assured road-hugging drive.

#### ECO-DRIVING SYSTEM

The Eco-driving indicator in the instrument panel displays a green LED light to indicate fuel-efficient driving and an ECO indicator displays a green light on A/T only. M/T variants have a shift indicator suggesting most efficient shift points.

#### 6 SPEED AUTOMATIC TRANSMISSION

The Elantra's optional six speed automatic transmission is lighter and shorter than previous generations and has less moving parts to optimise engine performance and boost fuel economy.

#### **6 SPEED MANUAL TRANSMISSION**


The smooth six speed manual transmission is economical, quiet and ultra-smooth, designed to deliver many years of trouble free operation.





#### ELANTRA SERIES II







## SOMETHING FOR EVERYONE



The Elantra Series II Elite offers you a range of upgraded features including a rear view camera, automatic dusk sensing headlights dual-zone automatic climate control and a 7" satellite navigation sustem.



The Elantra SE offers you all the features of the Active variant in addition to stylish, sporty 16" alloy wheels, premium steering wheel and

\*Leather appointed seats mean parts of the seats have a combination of genuine and artificial leather, but are not wholly leather.



The Elantra Series II Active offers you a spacious and comfortable interior with stylish woven cloth seating plus a range of technology-rich features including a 5" touch screen audio system with AM/FM tuner and MP3 capability, single CD player, six speakers, USB/AUX input and Bluetooth.®



In addition to what the Active, SE and Elite variants have to offer, the Elantra Series II Premium takes the styling and technology to the next level. This top-of-the-range model provides everything you would need in a small car, with its powerful 1.8 litre engine including 17" alloy wheels and projector beam HID Xenon headlamps with LED positioning lamps.

#### **EXTERIOR COLOURS**



Colours are indicative only and may vary due to the printing process.  $\ast$  Colours not available on SE variants.

#### WHEELS



17-inch Alloy

#### 15-inch steel wheels

The 15-inch steel wheels enhance the appearance of the car. (Standard on Active variant)

#### 16-inch alloy wheels

The 16-inch alloy wheels create a neat and clean finish. (Standard on SE and Elite variants)

#### 17-inch alloy wheels

The 17-inch alloy wheels have a sporty look. (Standard on Premium variant)

#### **DIMENSIONS**

#### **Exterior Dimensions**

			Sedan					
		All Variants						
	Length	4,550 mm						
	Width	1,775 mm						
	Height		1,435 mm					
W	heelbase		2,700 mm					
Wheel	Front	Active 1,563 mm	SE / Elite 1,549 mm	Premium 1,551 mm				
track	Rear	Active SE / Elite Premium 1,576 mm 1,562 mm 1,564 mm						
Minimum g	ground clearance		140 mm					

#### **INTERIOR TRIMS**



BLACK KNIT CLOTH



BLACK LEATHER APPOINTED SEATS\*

#### ELANTRA SERIES II VARIANT AVAILABILITY

		Sedan							
		Active	SE	Elite	Premium				
Petrol	Manual	•	•	-	-				
Petrol	Auto	•	•	•	•				

#### Interior Dimensions

		Sedan
		All Variants
	Head room	1,017 mm
Front	Leg room	1,091 mm
	Shoulder room	1,420 mm
	Head room	943 mm
Rear	Leg room	847 mm
	Shoulder room	1,393 mm
	Cargo capacity	420 L (SAE) / 485 L (VDA)

<sup>\*</sup>Leather appointed seats mean parts of the seats have a combination of genuine and artificial leather, but are not wholly leather.

# HYUNDAI i30 SERIES II GENUINE ACCESSORIES

Hyundai Genuine Accessories can enhance your driving pleasure and ownership pride by adding extra ease and enjoyment to your lifestyle pursuits.

All Hyundai Genuine Accessories are backed by a 5-year warranty if purchased at the time of a new Hyundai vehicle and fitted by an authorised Hyundai dealer.†



#### **Genuine Accessories**



The Hyundai i30 Active model featured above in Sleek Silver is accessorised with Hyundai Genuine Whispbar™ Quiet Roof Racks⁵, Surfboard Carrier, Headlight Protectors (set of 2), Tinted Stylevisors (set of 4), Bumper Corner Protectors (set of 4), Front Mudflaps, Chrome Side Door Mouldings, Chrome Fog Light Surround (set of 2), 17" Tuix Alloy Wheels. All sold separately at an additional cost. Surfboard not included. † All Hyundai Genuine Accessories are subject to warranty conditions. See your nearest Hyundai Dealer or visit our website at www.hyundai.com.au for full warranty terms and usage recommendations.



#### Cargo Liner

- Protects your boot
- High quality material



#### Interior Lighting $^{7}$

- Illuminating
- Stylish



#### Alloy Sports Pedals

- Easy to fit
- Sporty and stylish



#### Scuff Plates (set of 4)

- Branded Stylish
- Protective

			Hatch			To	ourer
Hyundai Genuine Accessories	Active	Active X	SR	SR Premium	Premium	Tourer	Tourer Elite
Technology							
Auxiliary Cable	•	•	•	•	•	•	•
iPad® Holder¹	•	•	•	•	•	•	•
Interior							
Tailored Carpet Floor Mats (set of 4)	•	•	-	•	•	•	•
SR Tailored Carpet Floor Mats (set of 4)	-	-	•	•	-	-	-
Dash Mat - Black	•	•	•	•	•	•	•
Cargo Liner	•	•	-	-	-	•	•
Cargo Barrier	•	•	•	•	•	•	•
Fabric Rear Bumper Protector	•	•	•	•	•	•	•
Portable Cooler <sup>2</sup> (12 volt, 15 litre)	•	•	•	•	•	•	•
Cargo Organiser	•	•	•	•	•	•	•
Exterior							
Headlight Protectors (set of 2)	•	•	-	-	-	•	•
Tinted Stylevisors (set of 4)	•	•	•	•	•	•	•
Front Mudflaps³ (set of 2)	•	•	•	•	•	•	•
Rear Mudflaps³ (set of 2)	•	•	•	•	•	•	•
Towbar, Towball & Trailer Wiring Harness <sup>4</sup>	•	•	•	•	•	•	•
Side Door Mouldings (black)	•	•	•	•	•	•	•
Side Door Mouldings (chrome)	•	•	•	•	•	•	•
Rear Bumper Protector (set of 4 – black)	•	•	•	•	•	-	-
Bumper Corner Protectors (black)	•	•	•	•	•	•	•
Styling							
Scuff Plates (set of 4)	•	•	•	•	•	•	•
Interior Lighting	•	•	•	•	•	•	•
Rear Diffuser	•	•	-	-	-	-	-
Chrome Fog Light Surround	•	•	•	•	•	-	-
Chrome Tailgate Strip	•	•	•	•	•	-	-
Sports Pedal Kit	•	•	-	-	-	•	•
17" Tuix Alloy Wheels (sold separately – tyres not included)	•	•	•	•	•	-	-
Roof Racks and Lifestyle							
Whispbar™ Quiet Roof Racks⁵	•	•	•	-	-	•	•
Roof Mounted Bike Carrier <sup>6</sup>	•	•	•	-	-	•	•
Thule Bike Rack (Wheel on) <sup>6</sup>	•	•	•	-	-	•	•
Roof Mounted Kayak Holder <sup>6</sup>		•	•	-	-	•	•
Ski and Snowboard Carrier <sup>6</sup>		•	•	-	-	•	•
Surfboard Carrier <sup>6</sup>		•	•	-	-	•	•
Safety							
First Aid Kit							

1. iPad® is a registered trade mark of Apple Inc. The iPad® holder has been designed to hold an iPad® 1, 2 or 3 securely. To ensure occupants are protected in the event of a collision, the screen protector must be fitted to the iPad® when in use. iPad® not included. 2. Portable Cooler: Only suitable for use with a retractable seatbelt. 3. Please note that mudflaps cannot be fitted in conjunction with a full bodykit or rear skirt. 4. i30 5 Door, Maximum ball download 75kg. Towng capacity (1300kg braked & 500kg unbraked). i30 Tourer, Maximum ball download Petrol 66kg Disest 75kg. Towbar capacity subject to regulatory requirements, towbar design, vehicle design and towing equipment limitations. 5. Load Capacity = 75kg evenly distributed across 2 bars. Not available for sunroof equipped vehicles, 6. Bike/kayak/ski and snowboard/surfboard not included. 7. Image is for illustrative purposes only. Interior of depicted vehicle is not an i30, therefore interior lighting in i30 may differ from image.



Tinted Stylevisors (set of 4)

- Reduces fogging without you getting wet
- Slimline and UV-resistant



Towbar, Towball and Trailer Wiring Harness<sup>4</sup>

- Engineered to suit Australian conditions
- Trouble-free towing



Tailored Carpet Floor Mats (set of 4)

- Contoured and Colourfast
- Driver's side locating clip



#### Roof Mounted Bike Carrier<sup>6</sup>

- · Roof mounted
- Optimum safety and accessibility



#### Cargo Organiser

- Durable casing
- Keep items arranged and upright

# HYUNDAI ELANTRA SERIES II GENUINE ACCESSORIES

Hyundai Genuine Accessories can enhance your driving pleasure and ownership pride by adding extra ease and enjoyment to your lifestyle pursuits.

All Hyundai Genuine Accessories are backed by a 5–year warranty if purchased at the time of a new Hyundai vehicle and fitted by an authorised Hyundai dealer.†




#### **Genuine Accessories**

†All Hyundai Genuine Accessories are subject to warranty conditions. See your nearest Hyundai Dealer or visit our website at **www.hyundai.com.au** for full warranty terms and usage recommendations. Accessories pictured are all sold separately at an additional cost.



#### Tailored Carpet Floor Mats (set of 4)

- Contoured and Colourfast
- Driver's side locating clip



#### **Alloy Sports Pedals**

- Easy to fit
- Sporty and stylish



#### Cargo Liner

- Protects your boot
- High quality material



#### Front and Rear Mudflaps<sup>3</sup> (sold separately)

- Helps protect paintwork
- Tough wearing

		Elantra	Series II	
Hyundai Genuine Accessories	Active	SE	Elite	Premium
Technology				
Auxiliary Cable	•	•	•	•
iPad® Holder¹	•	•	•	•
Interior				
Tailored Carpet Floor Mats (set of 4)	•	•	•	•
Dash Mat	•	•	•	•
Cargo Liner	•	•	•	•
Fabric Rear Bumper Protector	•	•	•	•
Portable Cooler <sup>2</sup> (12 volt, 15 litre)	•	•	•	•
Cargo Net	•	•	-	-
Cargo Organiser	•	•	•	•
Exterior				
Headlight Protectors (set of 2)	•	•	•	-
Bonnet Protector	•	•	•	•
Tinted Stylevisors (set of 4)	•	•	•	•
Front Mudflaps³ (set of 2)	•	•	•	•
Rear Mudflaps³ (set of 2)	•	•	•	•
Styling				
17" Tuix Alloy Wheels (sold separately, tyres not included)	•	•	•	
Rear Wing Spoiler	•	•	•	•
Fuel Filler Door	•	•	•	•
Alloy Sports Pedals	•	•	•	•
Roof Racks and Lifestyle				
Whispbar™ Quiet Roof Racks⁴	•	•	•	•
Roof Mounted Bike Carrier <sup>6</sup>	•	•	•	•
Thule Bike Rack (Wheel on) <sup>6</sup>	•	•	•	•
Roof Mounted Kayak Holder <sup>6</sup>	•	•	•	•
Ski and Snowboard Carrier <sup>6</sup>	•	•	•	•
Surfboard Carrier <sup>6</sup>	•	•		•
Safety				
First Aid Kit (4 Pockets)	•	•	•	•
Front Park Assist <sup>5</sup>	•	•		•

1. iPad® is a registered trade mark of Apple Inc. The iPad® holder has been designed to hold iPad® models 1, 2 or 3 securely. To ensure occupants are protected in the event of a collision, the screen protector must be fitted to the iPad® when in use. iPad® not included, 2. Only suitable for use with retractable seatbelt. 3. Please note that mudflaps cannot be fitted in conjunction with a Full BodyKit or Rear Skirt. 4. Load capacity = 65kg distributed evenly over 2 bars. 5. Park Assist is designed as driver assist aid only and should not be used as a substitute for skilled driving and safe parking practices. While the Park Assist Sensors monitor objects on approach, there may be occasions where blind spots affect the sensitivity of the sensors and as a result, the area into which the vehicle is heading must be visually monitored by the driver at all times while parking. 6. Surfboard/bike/snowboard/kayak not included.



#### Tinted Stylevisors (set of 4)

- Reduces fogging without you getting wet
- Slimline and UV-resistant



#### Rear Wing Spoiler

• Premium, sporty and stylish design



#### Fuel Filler Door

- Easy to fit
- Sporty



#### Kayak Holder<sup>6</sup>

- Securely fastened
- Enables safe transportation

Engine	1.8 MPi	(A / AX)	2.0 GDi (9	SR / SRP)		A / AX / P)	1.6 GDi (T)	1.6 CRDi (T / TE)
Configuration						gine, front wh		
Cylinder capacity	1.8 litres	(1,797 cc)	2.0 litres	(1,999 cc)	1.6 litres	(1,582 cc)	1.6 litres (1,591 cc)	1.6 litres (1,582 cc)
Number of cylinders					4 in	-line		
		ual overhead		ual overhead			16 valves, dual overhead	
Valve system	cam (DOH)			) with Dual		es, dual	cam (DOHC) with Dual	16 valves, dual
3	Continuous Valve Timin		Continuous	sly Variable g (D-CVVT)	overhead	cam (DOHC)	Continuously Variable Valve Timing (D-CVVT)	overhead cam (DOHC
	2-step			variable	Vaciable	geometry	2-step variable	Variable geometry
Intake system		n system	induction			rger (VGT)	induction system	turbocharger (VGT)
Maximum power	-	6.500 RPM	124 kW @	6,500 RPM		4,000 RPM	98 kW @ 6.300 RPM	100 kW @ 4.000 RPN
·					Manual:	260 Nm @		
Maximum torque	175 Nm @	4 700 RPM	201 Dm @	4,700 RPM	1,500-3	,500 RPM	163 Nm @ 4,850 RPM	300 Nm @
i laximam corque	17511111	-1,70011111	Lorring	-1,70011111		00 Nm @ .500 RPM	10511111 @ 4,05011111	1,750-2,500 RPM
	MPi (Mu	ılti Doint	CDi (Caco	line Direct		mmon Rail	GDi (Gasoline Direct	CRDi (Common Rail
Fuel System	Injection		Injection			tion), Diesel	Injection), Petrol	Direct Injection), Dies
Bore x stroke	81.0 mm			x 97 mm		x 84.5 mm	77.0 mm x 85.44 mm	77.2 mm x 84.5 mm
Compression ratio	10.3		11.5			0:1	11.0 : 1	16.0 : 1
Transmission		(A / AX)	2.0 GDi (9			A / AX / P)	1.6 GDi (T)	1.6 CRDi (T / TE)
Manual	1.0 1411 1	(1 / 1/1	6 speed		1.0 CKDI (	AIAAIII	1.0 001 (17	1.0 CKB/ (1 / 1E/
Mailuai	6.00	ood automa	tic, electroni					
Automatic			up torque co			-		_
					7 speed r	dual clutch	7 sneed d	ual clutch
Dual clutch transmission			_			clutch)		lutch)
Gear ratio	Manual	Auto	Manual	Auto	Manual	DCT	DCT	DCT
lst	3.308	4.440	3.308	4.440	3.636	3.786	3.813	3.786
2nd	1.962	2.726	1.962	2.726	1.962	2.261	2.261	2.261
3rd	1.257	1.834	1.257	1.834	1.189	1.957	1.957	1.957
4th	0.976	1.392	0.976	1.392	0.844	1.023	1.073	1.023
5th	0.370	1.000	0.370	1.000	0.702	0.778	0.837	0.778
5th	0.633	0.774	0.633	0.774	0.596	0.778	0.902	0.778
	0.633	0.774	0.633	0.774	0.596	0.837	0.902	0.837
7th								
Reverse	3.583	3.440	3.583	3.440	3.583	5.074 1st, 2nd, 4th	5.101	5.074
						& 5th gear:	1st, 2nd, 4th & 5th	1st, 2nd, 4th & 5th
Final	4.467	3.270	4.467	3.270	3.941	4.176 3rd, 6th, 7th &	gear: 4.867 3rd, 6th, 7th & Reverse	gear: 4.176
						Reverse gear:	gear: 3.650	gear: 3.087
Etaasing						3.087	gear 51050	gear 5,007
Steering			MDDC (M-	ha - D-i D			ining with Flow Change	
Туре			MDE2 (MO.	tor Driven P			pinion with Flex Steer™	
Column					lilt and	telescopic		
Minimum turning circle					10.6 (	metres		
diameter between kerbs / walls								
Number of steering wheel turns lock to lock			2.	78			2.	85
terris rock to rock								
Suspension								
Suspension Front					MacPhe	rson Strut		
Front	Tossis	n hoam avle	with high po	orformanco.		rson Strut	Mult	i link
Front Rear	Torsio	on beam axle	with high pe	erformance i			Mult	i-link
Front Rear Brakes					nonotube da	ampers		
Front Rear <b>Brakes</b> General				ssisted with	nonotube da Electronic E	ampers Brakeforce Di	stribution (EBD) and Bra	
Front Rear <b>Brakes</b> General Front				essisted with 281	nonotube da Electronic ( ) mm x 23 m	ampers Brakeforce Di m ventilated o	stribution (EBD) and Bra disc	
Front Rear <b>Brakes</b> General Front Rear				essisted with 281	nonotube da Electronic ( ) mm x 23 m	ampers Brakeforce Di	stribution (EBD) and Bra disc	
Front Rear <b>Brakes</b> General Front Rear <b>Dimensions</b>			cuit, power a	essisted with 281	nonotube da Electronic ( ) mm x 23 m	ampers Brakeforce Di m ventilated o	stribution (EBD) and Bra disc :	ke Assist System (BAS
Front Rear Brakes General Front Rear Dimensions Exterior			cuit, power a	assisted with 280 tch	nonotube da Electronic ( ) mm x 23 m	ampers Brakeforce Di m ventilated o	stribution (EBD) and Bra disc : Tou	ke Assist System (BAS
Front Rear Brakes General Front Rear Dimensions Exterior Length (mm)			cuit, power a	essisted with 280	nonotube da Electronic ( ) mm x 23 m	ampers Brakeforce Di m ventilated o	stribution (EBD) and Bra disc : Tou 4,4	ke Assist System (BAS urer 185
Front Rear Brakes General Front Rear Dimensions Exterior			Ha 4,3	280 280 280	nonotube da Electronic ( ) mm x 23 m	ampers Brakeforce Di m ventilated o	stribution (EBD) and Bra disc : 	ke Assist System (BAS urer 185 180
Front Rear Brakes General Front Rear Dimensions Exterior Length (mm)			Ha 4,3	essisted with 280	nonotube da Electronic ( ) mm x 23 m	ampers Brakeforce Di m ventilated o	stribution (EBD) and Bra disc : 	ke Assist System (BAS urer 185
Front Rear Brakes General Front Rear Dimensions Exterior Length (mm) Width (mm)			Ha 4,3	280 <b>tch</b> 800 170	nonotube da Electronic ( ) mm x 23 m	ampers Brakeforce Di m ventilated o	stribution (EBD) and Bra disc :	ke Assist System (BAS urer 185 180
Front Rear Brakes General Front Rear Dimensions Exterior Length (mm) Width (mm) Height (mm) Wheelbase (mm)		onal, split cir	Ha 4,3 1,7 1,4 2,6 SR Premium,	280 <b>tch</b> 600 80 170 550 & Premium:	Electronic E O mm x 23 m 262 mm x 10	ampers Brakeforce Di m ventilated o mm solid disc	stribution (EBD) and Bradisc  Tou 4,4 1,7 2,6	ke Assist System (BAS Irer 185 180 180 180
Front Rear  Brakes General Front Rear  Dimensions  Exterior  Length (mm) Width (mm) Height (mm) Wheelbase (mm) Wheel track - front / rear (mm)		onal, split cir	Ha 4,3 1,7 1,4 2,6 SR Premium, Active X: 1,	280 <b>tch</b> 300 880 470 550 & Premium: 5555 / 1,568	Electronic E O mm x 23 m 262 mm x 10	ampers Brakeforce Di m ventilated o mm solid disc	stribution (EBD) and Bradisc  Tou 4,4 1,7 1,5	ke Assist System (BAS urer 1885 1880 1500 1500 171,563
Front Rear  Brakes General Front Rear Dimensions Exterior Length (mm) Width (mm) Height (mm) Wheelbase (mm) Wheel track - front / rear (mm) Minimum ground clearance (mm)		onal, split cir	Ha 4,3 1,7 1,4 2,6 SR Premium, Active X: 1,	tch 6000 680 670 6550 & Premium: 5555 / 1,568	Electronic E O mm x 23 m 262 mm x 10	ampers Brakeforce Di m ventilated o mm solid disc	stribution (EBD) and Bradisc  Tou 4,4 1,7 1,5 2,6	ke Assist System (BAS urer 1885 1880 1600 1650 17 1,563
Front Rear  Brakes General Front Rear  Dimensions  Exterior  Length (mm) Width (mm) Height (mm) Wheelbase (mm) Wheel track - front / rear (mm)		onal, split cir	Ha 4,3 1,7 1,4 2,6 SR Premium, Active X: 1,	tch 6000 680 670 6550 & Premium: 5555 / 1,568	Electronic E O mm x 23 m 262 mm x 10	ampers Brakeforce Di m ventilated o mm solid disc	stribution (EBD) and Bradisc  Tou 4,4 1,7 1,5 2,6	ke Assist System (BAS urer 1885 1880 1500 1500 171,563
Front Rear  Brakes General Front Rear Dimensions Exterior Length (mm) Width (mm) Height (mm) Wheelbase (mm) Wheel track - front / rear (mm) Minimum ground clearance (mm) Interior		onal, split cir	Ha 4,3 1,7 1,4 2,6 SR Premium, Active X: 1,	286  tch 600 680 6770 6550 & Premium: 5555 / 1,568 40 tch	Electronic E O mm x 23 m 262 mm x 10	ampers Brakeforce Di m ventilated o mm solid disc	stribution (EBD) and Bradisc  Tou 4,4 1,7 1,5 2,6 1,555	ke Assist System (BAS urer 1885 1880 1600 1650 17 1,563
Front Rear Brakes General Front Rear Dimensions Exterior Length (mm) Width (mm) Height (mm) Wheelbase (mm) Wheel track - front / rear (mm) Interior Head room front / rear (mm)		onal, split cir	Ha 4,3 1,7 1,4 2.6 SR Premium, Active X: 1, 14 Ha 1,018	286  tch 600 680 6770 6550 & Premium: 5555 / 1,568 40 tch	Electronic E O mm x 23 m 262 mm x 10	ampers Brakeforce Di m ventilated o mm solid disc	stribution (EBD) and Bradisc  Tou 4,4 1,7 1,5 2,6 1,555	ke Assist System (BAS urer 1885 1880 1600 1650 17 1,563
Front Rear  Brakes General Front Rear Dimensions Exterior Length (mm) Width (mm) Height (mm) Wheelbase (mm) Wheel track - front / rear (mm) Minimum ground clearance (mm)		onal, split cir	Ha 4,3 1,7 1,4 2.6 SR Premium, Active X: 1, 14 1,018 1,018	286  tch 600 680 6550 8 Premium: 555 / 1,568 60 tch / 963	Electronic E O mm x 23 m 262 mm x 10	ampers Brakeforce Di m ventilated o mm solid disc	Stribution (EBD) and Bradisc  Tou 4,4 1,7 1,5 2,6 1,555 1,033	ke Assist System (BAS 186 188 188 188 188 188 188 188
Front Rear Brakes General Front Rear Dimensions Exterior Length (mm) Width (mm) Height (mm) Wheelbase (mm) Wheel track - front / rear (mm) Interior Head room front / rear (mm)		onal, split cir	Ha 4,3 1,7 1,4 2,6 SR Premium, Active X: 1, 14 Ha 1,018 1,067	286  tch 600 680 670 6550 8 Premium: 5555 / 1,568 60 tch / 963 / 880	Electronic E O mm x 23 m 262 mm x 10	ampers Brakeforce Di m ventilated o mm solid disc	Stribution (EBD) and Bradisc  Tou 4,4 1,7 1,5 2,6 1,555 1 1,033 1,067	ke Assist System (BAS III
Front Rear  Brakes General Front Rear  Dimensions  Exterior  Length (mm) Width (mm) Height (mm) Wheelbase (mm) Wheel track - front / rear (mm) Interior Head room front / rear (mm) Leg room front / rear (mm) Hip room front / rear (mm)		onal, split cir	Ha 4,3 1,7 1,4 2,6 SR Premium, Active X: 1, 14 1,018 1,067 1,420 1,349	286  tch 600 680 170 555 4,568 40 tch 7 963 7 880 7 1,395 7 1,296	Electronic B D mm x 23 m 262 mm x 10	ampers Brakeforce Di m ventilated o mm solid disc	Stribution (EBD) and Bradisc  Tou 4,4 1,7 1,5 2,6 1,555 1,033 1,033 1,067 1,420 1,375	ke Assist System (BAS)  Irer 1885 180 1500 17,563 140 1rer 17,005 17,880 17,395
Front Rear  Brakes General Front Rear  Dimensions  Exterior  Length (mm) Width (mm) Height (mm) Wheelbase (mm) Wheel track - front / rear (mm) Interior Head room front / rear (mm) Leg room front / rear (mm) Hip room front / rear (mm)		onal, split cir	Ha 4,3 1,7 1,4 2,6 SR Premium, Active X: 1, 14 Ha 1,018 1,067	286  tch 600 680 170 555 4,568 40 tch 7 963 7 880 7 1,395 7 1,296	Electronic B D mm x 23 m 262 mm x 10	ampers Brakeforce Di m ventilated o mm solid disc	Stribution (EBD) and Bradisc  Tou 4,4 1,7 1,5 2,6 1,555 1 1,033 1,067	ke Assist System (BAS)  irer 1885 180 1500 17,563 140 1rer 17,1,005 17,880 17,395
Front Rear Brakes General Front Rear Dimensions Exterior Length (mm) Width (mm) Height (mm) Wheelbase (mm) Wheel track – front / rear (mm) Interior Head room front / rear (mm) Shoulder room front / rear (mm) Hip room front / rear (mm) Cargo area – VDA (L)	Dual-diago	onal, split cir	Ha 4,5 1,7 1,4 2,6 SR Premium, Active X: 1, 14 Ha 1,018 1,067 1,420 1,349 4 seats up) to 1	286  tch 600 680 170 555 4,568 40 tch 7 963 7 880 7 1,395 7 1,296	Electronic E  mm x 23 m  262 mm x 10  1,549 / 1,562	ampers Brakeforce Di m ventilated o mm solid disc	Stribution (EBD) and Bradisc  Tou 4,4 1,7 1,5 2,6 1,555 1,033 1,033 1,067 1,420 1,375	ke Assist System (BAS)  irer 1885 180 1500 17,563 140 1rer 17,1,005 17,880 17,395
Front Rear Brakes General Front Rear Dimensions Exterior Length (mm) Width (mm) Height (mm) Wheelbase (mm) Wheel track – front / rear (mm) Interior Head room front / rear (mm) Shoulder room front / rear (mm) Hip room front / rear (mm) Cargo area – VDA (L)	Dual-diago	Active, SR,	Ha 4,5 1,7 1,4 2,6 SR Premium, Active X: 1, 14 Ha 1,018 1,067 1,420 1,349 4 seats up) to 1	ssisted with 288 281 281 281 281 281 281 281 281 281	Electronic E  mm x 23 m  262 mm x 10  1,549 / 1,562	ampers Brakeforce Di m ventilated o mm solid disc	stribution (EBD) and Bradisc  Tou  4.4  1.7  1.5  2.6  1.033  1.067  1.420  1.375  528 (rear seats up) to 1	ke Assist System (BAS)  IFER  1885  180  100  1,563  40  IFER  1,005  1,880  1,395  1,296  1,642 (rear seats folder)
Front Rear Brakes General Front Rear Dimensions Exterior Length (mm) Width (mm) Height (mm) Wheelbase (mm) Winterior Head room front / rear (mm) Leg room front / rear (mm) Shoulder room front / rear (mm) Largo area - VDA (L) Weight	Dual-diago	Active, SR,	Ha 4,3 1,7 1,4 2,6 SR Premium, Active X: 1, 14 Ha 1,018 1,067 1,420 1,349 seats up) to 1	tch (170	Electronic E  D mm x 23 m  262 mm x 10  1,549 / 1,562	ampers  Brakeforce Di m ventilated o mm solid disc	Stribution (EBD) and Bradisc  Tou 4,4 1,7 1,5 2,6 1,555 1, Tou 1,033 1,067 1,420 1,375 528 (rear seats up) to 1 1,6 GDI (T) DCT	ke Assist System (BAS)  Irer  185  180  100  550  7 1,563  40  Irer  7 1,005  7 880  7 1,395  7 1,296  1.642 (rear seats folder  1.6 CRDI (T / TE)  DCT
Front Rear Brakes General Front Rear Dimensions Exterior Length (mm) Width (mm) Height (mm) Wheelbase (mm) Winimum ground clearance (mm) Interior Head room front / rear (mm) Leg room front / rear (mm) Shoulder room front / rear (mm) Hip room front / rear (mm) Cargo area – VDA (L) Weight	Dual-diago	Active, SR,  378 (rear s	Ha 4,3 1,7 1,4 2,6 SR Premium, Active X: 1, 14 Ha 1,018 1,067 1,420 1,349 seats up) to 1 2.0 GDi (S	tch (100 880 770 880 770 880 770 880 773 7880 77395 77396 77390 77390 77390 77390 77	Electronic E  D mm x 23 m  262 mm x 10  1,549 / 1,562	A / AX / P)  DCT	stribution (EBD) and Bradisc  Tou 4.4 1,7 1,5 2,6 1,555 1,4 Tou 1,033 1,067 1,420 1,375 528 (rear seats up) to 1	ke Assist System (BAS)  IFER 1885 180 100 1550 7 1,563 140 IFER 7 1,005 7 880 7 1,395 7 1,296 1,642 (rear seats folder
Front Rear Brakes General Front Rear Dimensions Exterior Length (mm) Width (mm) Height (mm) Wheelbase (mm) Winterior Head room front / rear (mm) Leg room front / rear (mm) Hip room front / rear (mm) Cargo area – VDA (L) Weight Kerb – lightest / heaviest	1.8 MPi M/T 1,248 /	Active, SR.  378 (rear s (A / AX) A/T 1,270 /	Ha 4,3 1,7 1,4 2,6 SR Premium, Active X: 1, 14 1,018 1,067 1,420 1,349 eats up) to 1 2,0 GDi (\$\frac{1}{2}\$) M/T 1,260 /	286  tch 600 680 670 655 680 670 650 8 Premium: 6555 / 1,568 60 tch 7 963 7 880 7 1,395 7 1,296 3,316 (rear se	Electronic B  D mm x 23 m  262 mm x 10  1,549 / 1,562  Lats folded)  1,6 CRDi (6  M/T  1,310 /	A / AX / P)  DCT 1,337 /	Stribution (EBD) and Bradisc  Tou 4,4 1,7 1,5 2,6 1,555 1, Tou 1,033 1,067 1,420 1,375 528 (rear seats up) to 1 1,6 GDI (T) DCT	ke Assist System (BAS)  Irer  185  180  100  550  7 1,563  40  Irer  7 1,005  7 880  7 1,395  7 1,296  1.642 (rear seats folder  1.6 CRDI (T / TE)  DCT
Front Rear Brakes General Front Rear Dimensions Exterior Length (mm) Width (mm) Height (mm) Wheelbase (mm) Wheel track - front / rear (mm) Interior Head room front / rear (mm) Leg room front / rear (mm) Leg room front / rear (mm) Wheel track - front / rear (mm) Leg room front / rear (mm) Leg room front / rear (mm) Wheel track - trans (mm) Leg room front / rear (mm) Leg room front / rear (mm) Leg room front / rear (mm) Hip room front / rear (mm)	1.8 MPi M/T 1,248 / 1,350 kg	378 (rear s (A / AX) A/T 1,270 / 1,372 kg	Ha  4,3 1,7 1,4 2,6 SR Premium, Active X: 1,  Ha 1,018 1,067 1,420, 1,349 eats up) to 1  2,0 GDI (S M/T 1,260 / 1,362 kg	ssisted with 286  tch 600  80 70  550  8 Premium: 555 / 1,568  40  tch / 963  / 880  / 1,395  / 1,296  3,316 (rear se	Electronic B  D mm x 23 m  262 mm x 10  1.549 / 1.562  Lats folded)  1.6 CRDi ( M/T  1.310 / 1.412 kg  1.870 kg	A / AX / P)  DCT  1,337 / 1,439 kg  1,890 kg	Stribution (EBD) and Bradisc  Tou 4,4 1,7 1,5 2,6 1,555 1,033 1,067 1,420 1,375 528 (rear seats up) to 1 1,6 GDi (T) DCT 1,254 / 1,415 kg	ke Assist System (BAS)  ITEE  185  180  180  180  180  180  180  180
Front Rear Brakes General Front Rear Dimensions Exterior Length (mm) Width (mm) Height (mm) Wheelbase (mm) Wheel track - front / rear (mm) Interior Head room front / rear (mm) Leg room front / rear (mm) Cargo area - VDA (L) Weight Kerb - lightest / heaviest GVM Towing capacity (braked / unbraked)	1.8 MPi M/T 1.248 / 1.350 kg	378 (rear s (A / AX) A/T 1,270 / 1,372 kg 1,840 kg	Ha 4,3 1,7 1,4 2,6 SR Premium, Active X: 1, 1 1,018 1,067 1,420, 1,349 seats up) to 1 2.0 GDi (SM/T) 1,260 / 1,362 kg 1,830 kg	sssisted with 286  tch 000  80  770  550  & Premium: 555 / 1,568  40  tch / 963  / 880  / 1,395  / 1,296  A/T  1,283 / 1,385 kg  1,850 kg	Electronic E O mm x 23 m 262 mm x 10 1,549 / 1,562 1,549 / 1,562 1,6 CRDi ( M/T 1,412 / g 1,412 / g 1,870 / g	A / AX / P)  DCT 1,337 / 1,439 kg 1,300 kg	Stribution (EBD) and Bradisc  Tou  4.4  1.7  1.5  2.6  1.555  1.4  Tou  1.033  1.067  1.420  1.375  528 (rear seats up) to 1  1.6 GDi (T)  DCT  1.254 / 1,415 kg  1.850 kg	ke Assist System (BAS)  lifer  185  180  100  1,563  140  lifer  7 1,005  7 880  7 1,395  7 1,296  1.642 (rear seats folde)  1.6 CRDI (T / TE)  DCT  1,340 / 1,496 kg  1,940 kg
Front Rear Brakes General Front Rear Dimensions Exterior Length (mm) Width (mm) Height (mm) Wheelbase (mm) Winterior Head room front / rear (mm) Leg room front / rear (mm) Shoulder room front / rear (mm) Largo area - VDA (L) Weight Kerb - lightest / heaviest GVM Towing capacity	1.8 MPi M/T 1.248 / 1.350 kg	378 (rear s (A / AX) A/T 1,270 / 1,372 kg	Ha  4,3 1,7 1,4 2,6 SR Premium, Active X: 1,  Ha 1,018 1,067 1,420, 1,349 eats up) to 1  2,0 GDI (S M/T 1,260 / 1,362 kg	sssisted with 286  tch 000  80  770  550  & Premium: 555 / 1,568  40  tch / 963  / 880  / 1,395  / 1,296  A/T  1,283 / 1,385 kg  1,850 kg	Electronic E O mm x 23 m 262 mm x 10 1,549 / 1,562 1,549 / 1,562 1,6 CRDi ( M/T 1,412 / g 1,412 / g 1,870 / g	A / AX / P)  DCT  1,337 / 1,439 kg  1,890 kg	Stribution (EBD) and Bradisc  Tou 4,4 1,7 1,5 2,6 1,555 1,033 1,067 1,420 1,375 528 (rear seats up) to 1 1,6 GDi (T) DCT 1,254 / 1,415 kg	ke Assist System (BAS irer 185 180 180 185 180 180 180 180 180 180 180 180
Front Rear Brakes General Front Rear Dimensions Exterior Length (mm) Whith (mm) Height (mm) Wheelbase (mm) Wheel track - front / rear (mm) Interior Head room front / rear (mm) Leg room front / rear (mm) Largo area - VDA (L) Weight Kerb - lightest / heaviest GVM Towing capacity (braked / unbraked)	1.8 MPi M/T 1.248 / 1.350 kg	378 (rear s (A / AX) A/T 1,270 / 1,372 kg 1,840 kg	Ha 4,3 1,7 1,4 2,6 SR Premium, Active X: 1, 1 1,018 1,067 1,420, 1,349 seats up) to 1 2.0 GDi (SM/T) 1,260 / 1,362 kg 1,830 kg	sssisted with 286  tch 000  80  770  550  & Premium: 555 / 1,568  40  tch / 963  / 880  / 1,395  / 1,296  A/T  1,283 / 1,385 kg  1,850 kg	Electronic E O mm x 23 m 262 mm x 10 1,549 / 1,562 1,549 / 1,562 1,6 CRDi ( M/T 1,412 / g 1,412 / g 1,870 / g	A / AX / P)  DCT 1,337 / 1,439 kg 1,300 kg	Stribution (EBD) and Bradisc  Tou  4.4  1.7  1.5  2.6  1.555  1.4  Tou  1.033  1.067  1.420  1.375  528 (rear seats up) to 1  1.6 GDi (T)  DCT  1.254 / 1,415 kg  1.850 kg	ke Assist System (BAS)  lifer  185  180  100  1,563  140  lifer  7 1,005  7 880  7 1,395  7 1,296  1.642 (rear seats folde)  1.6 CRDI (T / TE)  DCT  1,340 / 1,496 kg  1,940 kg
Front  Rear  Brakes  General  Front  Rear  Dimensions  Exterior  Length (mm)  Width (mm)  Height (mm)  Wheelbase (mm)  Wheel track - front / rear (mm)  Interior  Head room front / rear (mm)  Shoulder room front / rear (mm)  Lagroom front / rear (mm)  Cargo area - VDA (L)  Weight  Kerb - lightest / heaviest  GVM  Towing capacity (braked / unbraked)  Fuel Consumption*	1.8 MPi M/T 1,248 / 1,350 kg 1.8 MPi	Active, SR,  378 (rear s (A / AX) A/T 1,270 / 1,372 kg 1,840 kg	Ha  4,3  1,7  1,4  2,6  SR Premium, Active X: 1,  1,018  1,067  1,420, 1,349  seats up) to 1  2.0 GDi (SM/T)  1,260 / 1,362 kg  1,830 kg	sssisted with 286  tch 000  80  70  87  88  89  80  80  80  80  70  80  80  80  70  80  8	Electronic E O mm x 23 m 262 mm x 10 1,549 / 1,562 1,549 / 1,562 1,6 CRDi ( M/T 1,412 / kg 1,870 kg 500 /	A / AX / P)  A / AX / P)  DCT  1,337 / 1,339 kg  1,300 kg  A / AX / P)	Stribution (EBD) and Bradisc  Tou 4.4 1.7 1.5 2.6 1.555 1. Tou 1.033 1.067 1.420 1.375 528 (rear seats up) to 1 1.6 GDi (T) DCT 1.254 / 1,415 kg 1.850 kg	ke Assist System (BAS)  lifer  185  180  100  1550  7 1,563  40  lifer  7 1,005  7 880  7 1,395  7 1,296  1.6 CRDi (T / TE)  DCT  1,340 / 1,496 kg  1,940 kg
Front Rear Brakes General Front Rear Dimensions Exterior Length (mm) Whith (mm) Height (mm) Wheelbase (mm) Wheel track - front / rear (mm) Interior Head room front / rear (mm) Leg room front / rear (mm) Largo area - VDA (L) Weight Kerb - lightest / heaviest GVM Towing capacity (braked / unbraked)	1.8 MPi M/T 1.248 / 1.350 kg 1.820 kg	Active, SR, 378 (rear s (A / AX) A/T 1,270 / 1,372 kg A/T X) A/T	Ha  4,3  1,7  1,4  2,6  SR Premium, Active X: 1,  1,018  1,067  1,420  1,349  1,349  1,260 / 1,362 kg  1,830 kg  2.0 GDi (\$\frac{1}{2}\$)	ssisted with 286  tch 000  80  770  550  & Premium: 555 / 1,568  40  tch / 963  / 880  / 1,395  / 1,296  A/T  1,283 / N  1,850 kg  A/T  A/S0 kg	Electronic E O mm x 23 m 262 mm x 10 1,549 / 1,562 1,549 / 1,562 1,6 CRDi (1,412 kg) 1,412 kg 1,870 kg 500 /	A / AX / P)  DCT 1,337 / 1,439 kg 1,300 kg A / AX / P) A/T	Stribution (EBD) and Bradisc  Tou 4.4 1.7 1.5 2.6 1.555 1.4 Tou 1.033 1.067 1.420 1.375 528 (rear seats up) to 1 1.6 GDi (T) DCT 1.254 / 1,415 kg 1.850 kg	ke Assist System (BAS)  lifer  185  180  100  1550  7 1,563  40  lifer  7 1,005  7 880  7 1,395  7 1,296  .642 (rear seats folde  1.6 CRDi (T / TE)  DCT  1.340 / 1,496 kg  1.940 kg
Front  Rear  Brakes  General  Front  Rear  Dimensions  Exterior  Length (mm)  Width (mm)  Height (mm)  Wheel brack - front / rear (mm)  Minimum ground clearance (mm)  Interior  Head room front / rear (mm)  Eshoulder room front / rear (mm)  Cargo area - VDA (L)  Weight  Kerb - lightest / heaviest  GVM  Towing capacity  (braked / unbraked)  Fuel Consumption*  Combined (L/100km)  Lurban (L/100km)	1.8 MPi M/T 1,248 / 1,350 kg 1,820 kg 1.8 MPi M/T 7.0	378 (rear s (A / AX) A/T 1.270 / 1.372 kg 1.840 kg (A / AX) A/T 7.3 10.3	Ha 4,3 1,7 1,4 2,6 SR Premium, Active X: 1, 14 1,018 1,067 1,420 1,349 4 4eats up) to 1 2,0 GDi (\$ M/T 1,260 / 1,362 kg 1,830 kg  2,0 GDi (\$ M/T 7,3	ssisted with 286  tch 1000 880 770 1550 8. Premium: 1555 / 1,568 140 160 160 160 160 160 160 160 160 160 16	Electronic B O mm x 23 m 262 mm x 10  1,549 / 1,562  1,549 / 1,562  1,6 CRDi ( M/T 1,310 / 1,412 kg 500 /  1,6 CRDi ( M/T 4,6	A / AX / P)  BCT  1,337 / 1,439 kg 1,890 kg A / AX / P)  A/T  4,9	Stribution (EBD) and Bradisc  Tou  4.4  1.7  1.5  2.6  1.555  1.4  Tou  1.033  1.067  1.420  1.375  528 (rear seats up) to 1  1.6 GDi (T)  DCT  1.254 / 1,415 kg  1.850 kg  1.6 GDi (T)  DCT  6.0	ke Assist System (BAS)  lifer  185  180  100  1550  7 1,563  40  lifer  7 1,005  7 880  7 1,395  7 1,296  .642 (rear seats folde)  1.6 CRDi (T / TE)  DCT  1.340 / 1,496 kg  1.940 kg
Front Rear Brakes General Front Rear Dimensions Exterior Length (mm) Width (mm) Height (mm) Wheel brack – front / rear (mm) Interior Head room front / rear (mm) Hip room front / rear (mm) Cargo area – VDA (L) Weight Kerb – lightest / heaviest GVM Towing capacity (braked / unbraked) Fuel Consumption* Combined (L/100km)	1.8 MPi M/T 1,248 / 1,350 kg 1,820 kg 1.8 MPi M/T 7.0 9.5	378 (rear s (A / AX) A/T 1,270 / 1,372 kg 1,840 kg	Ha 4,3 1,7 1,4 2,6 SR Premium, Active X: 1, 14 1,018 1,067 1,420 1,349 1,349 1,362 kg 1,362 kg 1,830 kg  2,0 GDI (5 M/T 1,260 / 1,362 kg 1,830 kg	286  tch 600 680 770 550 8 Premium: 555 / 1,568 40 tch 7 963 7 880 7 1,395 7 1,296 8,316 (rear se 56 / SRP) A/T 1,283 / 1,385 kg 1,850 kg  A/T 7,7 10.6	Electronic B D mm x 23 m 262 mm x 10  1.549 / 1.562  1.549 / 1.562  1.6 CRDi ( M/T 1.310 / 1.412 kg 500 / 1.6 CRDi ( M/T 4.6 5.7	A / AX / P)  DCT  1,337 / 1,439 kg  1,300 kg  A / AX / P)  A / AX / P)  A / AX / P)  5,9	Stribution (EBD) and Bradisc  Tou  4.4  1.7  1.5  2.6  1.555  1.4  Tou  1.033  1.067  1.420  1.375  528 (rear seats up) to 1  1.6 GDi (T)  DCT  1.254 / 1,415 kg  1.850 kg  1.6 GDi (T)  DCT  6.0  7.8	ke Assist System (BAS)  lifer  185  180  100  1550  7 1,563  40  lifer  7 1,005  7 880  7 1,395  7 1,296  .642 (rear seats folde  1.6 CRDi (T / TE)  DCT  1,340 / 1,496 kg  1,940 kg  1.6 CRDi (T / TE)  DCT  4.8  5.8

Whools and Tusos		AV	CD.	CDD			
Wheels and Tyres	A	AX	SR -	SRP	P -		I
16" x 6.5J steel wheels with 205/55 R16 tyres 16" x 6.5J alloy wheels with 205/55 R16 tyres	+ -	-		_	_	-	
17" x 7.0J alloy wheels with 225/45 R17 tyres	+	-	•		•	<u> </u>	
Full size matching spare wheel	<b>—</b>		•	•	•		١.
Active Safety		-	-	-	_	-	
Electronic Stability Control (ESC) including;							
Traction Control System (TCS)		•	•	•	•		
Anti-lock Braking System (ABS)			•		•		
Electronic Brakeforce Distribution (EBD)	•		•				
Brake Assist System (BAS)	•	•	•	•	•	•	
Vehicle Stability Management (VSM)	•	•	•	•	•	•	
Hill-start Assist Control (HAC)	<b></b>	-	-	-	-	•	
Features							
Rear view camera with display integrated into 5.0"							
monitor (Active, Active X, Tourer) or 7.0" monitor	•	•	•	•	•	•	٠
(SR, SR Premium, Premium, Tourer Elite)							
Rear parking assist system (4 head)	•	•	•	•	•	•	
Automatic dusk sensing headlamps with escort and welcome function	-	-	•	•	•	-	
LED Daytime Running Lamps (DRL)	+	-					٠.
Emergency Stop Signal (ESS)	+	-	_	-	_		
Warning chimes and lights (front and rear seatbelts)	•	•	•				
High Intensity Discharge (HID) Xenon headlamps with	+ -	_	_	-		-	
washer system and auto-levelling	_	_	_	•	•	_	
Day / night rear view mirror	•	•	•	•	•	•	•
Electro-chromatic mirror (ECM) – auto-dimming		_	_			_	_
interior mirror				L.			_
Speed limiter		-	-	-	-	•	•
Passive Safety							
Airbags							
Driver and front passenger SRS airbags	•	•	•	•	•	•	•
Driver and front passenger side (thorax) SRS airbags	•	•	•	•	•	•	
Driver knee SRS airbag	•	•	•	•	•	•	
Side curtain SRS airbags	•	•	•	•	•	•	•
Seat belts							
Pretensioners, load limiters and height adjustable			•				
upper mounts (4 stage) on front seat belts							
Seat belt reminder (all seat belts)	•	•	•	•	•	•	•
Seating							
3 child restraint anchors in rear ISOFIX (rear outboard seats only)	- ·	•	•	•	•	<u> </u>	
Height adjustable front head restraints	+ •	•	•	•	•	-	
Height adjustable from flead restraints			•				
Security							
Central locking	•	•	•	•	•	•	
Engine immobiliser	•	•	•	•	•	•	
Hyundai Active Locking Operation (HALO)	•	•	•	•	•	•	
Keyless entry with burglar alarm	•	•	•	•	•	•	
Speed / impact sensing auto door lock / unlock	•	•	•	•	•	•	
Proximity Smart Key with push button start	-	-	•	•	•	-	•
Multimedia System							
5.0" touch screen audio system with MP3 capability,							
6 speakers, media ripping / storage and Pandora®	•	•	-	-	-	•	-
internet radio∞	1					1	
7.0" touch screen satellite navigation system with CD player, MP3 capability, 6 speakers and	_	_				_	١.
3 years HERE® SatNav Update Plan#					-		
AUX / USB audio input with digital iPod® compatibility	•	•	•	•	•	•	•
Bluetooth® connectivity (handsfree phone operation							١.
and audio streaming)^		_					<u> </u>
Steering wheel mounted audio controls	•	•	•	•	•	•	•
Occupant Comfort and Convenience							
Height adjustable driver's seat	•	•	•	•	•	•	
Electrically adjusted driver's seat (10 way including lumbar)		-	-	•	•	-	-
Air ventilated front seats	-	-	-	•	•	-	-
Heated front seats	<del>-</del>	-	-	•	•	-	-
Tilt adjustable front head restraints		•	•	•	•	-	
Rear seat centre fold-down armrest		-	-	•	•		•
Ambient temperature and digital clock display	•	•	•	•	•	•	•
Cruise control with steering wheel mounted controls	•	•	•	•	•	•	•
Electronic Park-Brake (EPB)	-	-	-	•	•	-	_
One touch turn signal (3,5 or 7 flashes)	•	•	•	•	•	•	•
Rain sensing wipers		-	•	•	•		
Rear washer and wiper (with intermittent operation)	•	•	•	•	•	•	•
Trip computer with instant and average fuel							
consumption, distance to empty, trip distance,	•	•	•	•	•	•	'
average speed and elapsen time reannit						-	
		•	•				
Tilt and telescopic steering column	•	-	-	•	•	-	•
average speed and elapsed time readout  Tilt and telescopic steering column  Panorama glass roof  Electric folding side mirrors		-	• -			-	-

Occupant Comfort and Convenience	Α	AX	SR	SRP	Р	T	TE
Front and rear power windows with one touch window			•	- M			
down function on driver's window	•	•	•	•	•	•	
One touch window up and down function on all windows	-	-	-	•	•	-	•
3 roof grip handles and 2 coat hooks	•	•	•	•	•	•	•
Front sunvisors with vanity mirrors	•	•	•	•	•	•	•
Front sunvisor extensions 2 x 12V power outlets in front centre console storage unit	-	•	•			-	
1 x 12V power outlet in rear luggage area	•	•	•		•		•
Exterior Styling							
Body coloured bumpers	•	•	•	•	•	•	•
Sports front radiator grille in gunmetal grey with satin chrome	_	_				_	_
highlights			-	-			
Chrome exterior door handles		-	-	-	-	-	•
Satin chrome belt line moulding		<del>  -</del>	-	•	•	<del>                                     </del>	•
Rear bumper lower diffuser insert in matte black	-	-	•	•		-	-
Rear spoiler Interior Styling		•	•	•			•
Cloth seats	•	_		_	_		•
Leather appointed seats†	_		-		•	<u> </u>	-
Premium steering wheel and gear knob	-	•	•	•	•	-	
Cloth door centre trim	•	-	•	-	-	•	•
Premium door centre trim	-	•	-	•	•	-	-
Premium dash cluster hood	-	•		•	•	_	_
Metallic painted centre fascia panels	•	•	•	•	•	•	•
Metallic painted dashboard / door / steering wheel inserts	•	•	•	•	•	•	•
Metallic painted interior door handles	•	-	_		_	•	_
Alloy look interior door handles	-	•	•	•	•	-	•
Alloy look inserts in air vents, audio and ventilation controls	•	•	•	•	•	•	•
Alloy sports pedals	_	-	•	•	•	-	_
Lighting  Exterior Lighting							
Exterior Lighting Front fog lamps							
LED type rear combination lamps with bulb turn signal and	_		-	-			-
reverse lights	-	-	•	•	•	-	-
LED high mount stop lamp (HMSL)	•	•	•	•	•	•	•
LED side repeater integrated into side mirrors	_	•	•	•	•	-	•
LED puddle lamps in side mirrors with courtesy lamps in front	-	-				-	
door handles							
Interior Lighting TFT LCD colour display in Supervision cluster	_	_	_			_	
Front room lamp with integrated map lamps for front passengers				•	•		•
Centre room lamp	•	•	•	-	-		•
Map lamps for rear outboard passengers	-	-	-	•	•	-	-
Cargo area lamp	•	•	•	•	•	•	•
Ambient lighting for front centre console storage area	-	•	•	•	•	-	-
Interior light fade-out delay	•	•	•	•	•	•	•
Illuminated glovebox compartment	-	-	-	-	-	•	•
Illuminated vanity mirrors	_	•	•	•	•	-	•
Interior Ventilation							
Manual air conditioning	•	•	-	-	-	•	-
Dual zone climate control		-	•	•	•	-	•
Windscreen auto defog function		-	•	•	•	<del>  -</del>	•
Rear centre console cooling vents	-			•	•		
Rear heating ducts Cabin air filter	-	•	•	-	•	•	•
Glove box cooling	•	•	•		•		•
Storage Solutions		•				•	_
60:40 split folding rear seats	•	•	•	•	•	•	•
Driver's seat back pocket	-		•	•	•	-	•
Front passenger seat back pocket	•	•	•	•	•	T -	•
Front and rear door map pockets with bottle bulges	•	•	•	•	•	•	•
Cup holders in front centre console (with sliding cover on							
SR Premium and Premium)			_				-
Cup holders in rear centre arm rest	-	-	-	•	•	-	•
Deluxe centre floor console with storage compartment and front centre arm rest	•	•	•	•	•	•	
Glove box compartment with opening damper	•	•	•				
Retractable sunglasses compartment	•	•	•	•	•	•	•
Ticket holders on front sunvisors	•	•	•	•		•	•
	-	-	-	-	-	•	•
Roof rails		1					•
	•	•	•				
2 bag hooks in rear luggage area	-	-	-	•	•	•	•
Roof rails  2 bag hooks in rear luggage area  Luggage under floor box and flat folding rear seats  Luggage net		_			•	-	•

\*SatNav Update Plan: Only applies to new vehicles with factory-fitted satellite navigation. HERE® is a registered trademark of Nokia Corporation.

Maximum number of 2 updates, delivered on an annual cycle within 3 years of the vehicle's initial purchase. Complimentary map updates only apply if the vehicle completes a scheduled service at a participating Hyundai dealer. Bluetooth® is a registered trademark of Bluetooth ® for genuine and your Bluetooth® device's capabilities to ensure compatibility. ¹Leather appointed seats mean parts of the seats have a combination of genuine and artificial leather, but are not wholly leather. iPod® is a registered trademark of Apple Inc., registered in the U.S. and other countries. <sup>©</sup>Pandora, the Pandora logo, and the Pandora trade dress are trademarks or registered trademarks of Pandora Media, Inc. used with permission. Pandora requires a compatible mobile device from which data streaming can occur. This may incur data charges, check with the data provider for your mobile device.

Engine	1.8 Petrol						
Configuration	Transverse	front mount	ed driving front	wheels			
Capacity		1.8 litres (	1,797 сс)				
Number of cylinders		4 in-	-line				
√alve system	16 Valve Dual Co	ontinuously V	ariable Valve Tir	ning (DCVVT			
Maximum power	110 kW @ 6,500 RPM						
Maximum torque	178 Nm @ 4,700 RPM						
Fuel system	Mu	lti-Point Fuel	injection (MPi)				
Bore x Stroke (mm)		81.0 x	87.2				
Compression ratio		10.	3:1				
Transmission	Active	SE	Elite	Premiu			
6 speed manual transmission	•	•	-	-			
6 speed automatic with electronic sequential manual mode	•	•	•	•			
Gear ratio	Manual		Automat	ic			
lst	3.615		4.400				
2nd	1.962		2.726				
3rd	1.294		1.834				
4th	1.024		1.392				
5th	0.860		1.000				
6th	0.756		0.774				
Reverse	3.583		3.440				
Final	4.188		3.612				
Suspension		1.8 F	etrol				
Front	MacF	herson Strut	s with coil sprin	gs			
Rear	(	_	on Beam Axle				
Power Steering		1.8 F	Petrol				
Туре			n Power Steerii with Flex Steer <sup>™</sup>				
Column	Ene	rgy absorbing steering	g dual collapsibl column	е			
Minimum turning diameter between kerbs (m)	10.6 m 2.88						
Number of steering wheel turns lock to lock							
Brakes		1.8 F	Petrol				
General	with p	ressure propo	ircuit, power ass ortioning valve a force Distributio	and			
Front		280 mm ven	tilated discs				
Rear		262 mm s	olid discs				
Dimensions		1.8 F	Petrol				
Exterior							
Length		4,550	) mm				
Width		1,775	mm				
Height		1,435	mm				
Wheelbase		2,700	) mm				
Minimum ground clearance		140	mm				
Wheel track (front / rear)	Active: 1,563 /		and Elite: 1,549 1 / 1,564 mm	/ 1,562 mm			
Overhang (front / rear)		865 / 9	85 mm				
Interior							
Head room (front / rear)		1,017 / 9	943 mm				
Leg room (front / rear)		1,091 / 8	847 mm				
Shoulder room (front / rear)		1,420 / 1	,393 mm				
Hip room (front / rear)		1,348 / 1	,339 mm				
Cargo area (SAE / VDA)		420 / 48	35 litres				
Weights		1.8 F	etrol				
Kerb / GVM							
Manual		1,231 - 1,29	1 / 1,750 kg				

Combined (L/100km)  Urban (L/100km)  Extra (L/100km)  CO2 (Combined g/km)  Fuel tank capacity  Wheels and Tyres  15" x 6.0J 195/65 R15 steel wheels  16" x 6.5J 205/55 R16 alloy wheels  17" x 7.0J 215/45 R17 alloy wheels  Full size spare wheel (SE, Elite & Premium – matching alloy)  Active Safety  4 channel Anti-skid Braking System (ABS) with Electronic	Mar 6. 8. 5. 15 A • -	6 4 6 58	itres E	7.1 9.4 5.7 169
Urban (L/100km)  Extra (L/100km)  CO2 (Combined g/km)  Fuel tank capacity  Wheels and Tyres  15" x 6.0J 195/65 R15 steel wheels  16" x 6.5J 205/55 R16 alloy wheels  17" x 7.0J 215/45 R17 alloy wheels  Full size spare wheel (SE, Elite & Premium – matching alloy)  Active Safety  4 channel Anti-skid Braking System (ABS) with Electronic	8. 5. 15 A •	4 6 58 50 I SE -	itres E	9.4 5.7 169
Extra (L/100km)  CO2 (Combined g/km)  Fuel tank capacity  Wheels and Tyres  15" x 6.0J 195/65 R15 steel wheels  16" x 6.5J 205/55 R16 alloy wheels  17" x 7.0J 215/45 R17 alloy wheels  Full size spare wheel (SE, Elite & Premium – matching alloy)  Active Safety  4 channel Anti-skid Braking System (ABS) with Electronic	5. 15 <b>A</b> • -	6 58 50 I SE -	itres E	5.7 169
CO <sub>2</sub> (Combined g/km) Fuel tank capacity  Wheels and Tyres  15" x 6.0J 195/65 R15 steel wheels  16" x 6.5J 205/55 R16 alloy wheels  17" x 7.0J 215/45 R17 alloy wheels  Full size spare wheel (SE, Elite & Premium – matching alloy)  Active Safety  4 channel Anti-skid Braking System (ABS) with Electronic	A • - -	58 50 I <b>SE</b> -	itres E	169
Fuel tank capacity  Wheels and Tyres  15" x 6.0J 195/65 R15 steel wheels  16" x 6.5J 205/55 R16 alloy wheels  17" x 7.0J 215/45 R17 alloy wheels  Full size spare wheel (SE, Elite & Premium – matching alloy)  Active Safety  4 channel Anti-skid Braking System (ABS) with Electronic	A • - -	50 I <b>SE</b> -	E -	
Wheels and Tyres  15" x 6.0J 195/65 R15 steel wheels  16" x 6.5J 205/55 R16 alloy wheels  17" x 7.0J 215/45 R17 alloy wheels  Full size spare wheel (SE, Elite & Premium – matching alloy)  Active Safety  4 channel Anti-skid Braking System (ABS) with Electronic	• - -	SE -	E -	Р
15" x 6.0J 195/65 R15 steel wheels 16" x 6.5J 205/55 R16 alloy wheels 17" x 7.0J 215/45 R17 alloy wheels Full size spare wheel (SE, Elite & Premium – matching alloy) Active Safety 4 channel Anti-skid Braking System (ABS) with Electronic	• - -	-	-	P
16" x 6.5J 205/55 R16 alloy wheels 17" x 7.0J 215/45 R17 alloy wheels Full size spare wheel (SE, Elite & Premium – matching alloy) Active Safety 4 channel Anti-skid Braking System (ABS) with Electronic	-	•	-	
17" x 7.0J 215/45 R17 alloy wheels Full size spare wheel (SE, Elite & Premium – matching alloy) Active Safety 4 channel Anti-skid Braking System (ABS) with Electronic	-	•		-
Full size spare wheel (SE, Elite & Premium – matching alloy)  Active Safety  4 channel Anti-skid Braking System (ABS) with Electronic	•	_	•	-
Active Safety 4 channel Anti-skid Braking System (ABS) with Electronic			-	•
4 channel Anti-skid Braking System (ABS) with Electronic		•	•	•
Brakeforce Distribution (EBD) & Brake Assist System (BAS)	•	•	•	•
Electronic Stability Control (ESC) with Traction Control System (TCS)	•	•	•	•
Vehicle Stability Management (VSM)	•	•	•	•
Day / night rear view mirror	•	•	•	•
Auto dusk sensing headlights (with override switch)	-	-	•	•
High intensity dischange (HID) Xenon headlamps	-	-	-	•
Front fog lamps	•	•	•	•
Rear park assist (4 sensors)	•	•	•	•
Rear view camera	-	-	•	•
Warning chime (front seatbelts)	•	•	•	•
Warning lights (all seatbelts, door ajar, check engine)	•	•	•	•
Passive Safety				
Airbags				
Driver and front passenger SRS airbags				
Driver and front passenger side (thorax) SRS airbags	•	•	•	
Front and rear passenger side curtain SRS airbags	•	•		
Body				
Child safety door lock on rear doors				
Side impact intrusion bars on all doors	•	•	•	
Reinforced body / chassis, with rigid cabin and				
crush zones front and rear	•	•	•	•
Seat belts				
Pretensioners, height adjustable front seat belts	•	•	•	•
3 point retractable seat belts for all occupants	•	•	•	•
Seating				
3 child seat anchor point brackets in rear	•	•	•	•
ISO Fix (rear outboard seats only)	•	•	•	•
Height adjustable head restraints for all occupants	•	•	•	•
Security				
Central door locking	•	•	•	•
Engine immobiliser	•	•	•	•
Keyless entry with burglar alarm	•	•	•	•
Push button start with proximity smart key	-	-	•	•
Speed sensing auto door lock	•	•	•	•
Multimedia System				
MP3 / CD player, AM/FM tuner	•	•	•	•
Bluetooth®^ handsfree and media streaming	•	•	•	•
5" touch screen audio system with 4 speakers, 2 tweeters, media ripping / storage capability	•	•	-	-
7" touch screen audio and satellite navigation system with 3 years HERE® SatNav Update Plan# with 4 speakers, 2 tweeters, comprehensive POI database and DVD player	-	-	•	•
Auxiliary audio input jack (to connect external audio source)	•	•		
USB audio input with digital iPod® compatibility	•	•		•
Steering wheel audio remote controls	•	•		•
Exterior Styling				
Chrome surround radiator grille				_

Exterior Styling	Α	SE	Е	Р
Deluxe dark chrome radiator grille	-	-	-	•
Projector beam headlamps with LED positioning lamps	-	-	-	•
Body coloured side mirrors	•	•	•	•
Sunroof with power safety tilt and sliding	_	-	_	•
Interior Styling				
Cloth interior door centre trim	•	-	•	_
Premium interior door centre trim	_	•	_	•
Metal effect interior door handle	•	•	_	-
Alloy look interior door handle	_	_	•	•
Metal effect steering wheel inserts	•	•	•	•
Stainless steel front door scuff plates	•	•	•	•
Interior Ventilation				
Manual air conditioning	•	•	-	-
Dual zone auto climate control with cluster ionizer and auto defog function	-	-	•	•
Rear demister	_	_		•
Rear centre console cooling ducts	•	•	•	_
	_	_	_	•
Rear heating ducts	•	•	•	•
Interior Lighting Blue illuminated instrument cluster, audio and A/C controls				
· · · · · · · · · · · · · · · · · · ·	•	•	•	•
Illuminated ignition key hole / engine start button	•	•	•	•
Delayed fade-out interior light	•	•	•	•
Map lamps for driver and front passenger	•	•	•	•
Supervision cluster with OLED centre display	_	_	•	•
Occupant comfort				
Clock	•	•	•	•
Ambient temperature display	•	•	•	•
Tilt and telescopic (reach) adjust steering wheel	•	•	•	•
Trip computer (steering wheel mounted controls)	•	•	•	•
Premium steering wheel and gear knob	_	•	•	•
Front and rear power windows with driver one-touch auto down	•	•	•	•
One touch auto up / down on driver's power window	_	_	•	•
12V power outlet – centre console	•	•	•	•
Sunvisor with vanity mirror and cover	•	•	•	•
Occupant assist grip handles (1x front, 2x rear)	•	•	•	•
Electrically adjusted exterior mirrors	•	•	•	•
Electric folding side mirrors	-	-	•	•
Knit cloth seats	•	-	•	-
Leather appointed seats†	-	•	_	•
Height adjustable driver's seat	•	•	•	•
Electric driver's seat with lumbar adjust	-	-	-	•
Heated front seats	-	-	_	•
Headlamp escort function	•	•	•	•
ECO indicator system for efficient driving	•	•	•	•
Tinted front windshield with shade band	_	-	•	•
Cruise control	•	•	•	•
Rain sensing wipers	_	_	•	•
Storage Solutions				
Glovebox compartment with damper	•	•	•	•
Glovebox compartment cooling	•	•	•	•
Centre floor console storage	•	•	•	•
Dual cup holders in centre floor console	•	•	•	•
Storage compartment in lower centre fascia	•	•	•	•
Rear coat hook (x1)	•	•	•	•
Luggage net and hook	-	-	•	•
Seat back pocket (passenger seat)	•	•	•	•
60 / 40 split folding seats	•	•	•	•
Dual cup holders in rear seat centre fold down armrest	•	•	•	•
Retractable sunglasses compartment	•	•	•	•
Front and rear door map / storage pocket with bottle holder	•	•	•	•
Centre console side storage recess		•	_	

<sup>\*</sup>Source ADR81/02. Fuel consumption will vary depending on a combination of driving habits and the condition of the vehicle. Bluetooth® is a registered trademark of Bluetooth SIG, Inc.
^Please check your Bluetooth® device's capabilities to ensure compatibility. "SatNav Update Plan: Only applies to new vehicles with factory-fitted satellite navigation. HERE® is a registered trademark of Nokia Corporation. Maximum number of 2 updates, delivered on an annual cycle within 3 years of the vehicle's initial purchase. Complimentary map updates only apply if the

