


Built for comfort and safety.

The moment you sit in the Mitsubishi Mirage Hatch, you'll be surprised by the spacious interior with generous room for 5 adults. The 60:40 split rear seats fold down to provide your choice of cargo storage. And when it comes to safety, Mirage Hatch protects both driver and passenger with six airbags as standard. Hill Start Control (HSC -CVT only), Active Stability Control (ASC), Anti-lock Braking System (ABS) and Electronic Brakeforce Distribution (EBD) make driving a safe and highly enjoyable experience. And all the while, climate control air conditioning in LS ensures the cabin is maintained at just the right temperature.









Smooth Aerodynamic Design

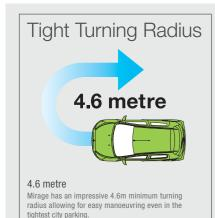
The clean and stylish exterior of Mirage Hatch always invites second looks. The reduced weight of its construction and its smooth, aerodynamic design means optimal fuel economy and low CO₂ emissions that rate as one of the best in its class.





RISE Body

Mitsubishi's Reinforced Impact Safety Evolution (RISE) body system is a highly rigid, one-piece shell. RISE integrates a rigid frame and side impact bars with collision absorbing joints. This super-strength cabin cocoons you and your passengers with outstanding protection in the event of an accident



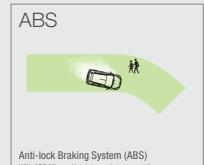


Hill Start Control (HSC - CVT only)


This technology makes it easier to drive up steep hills from a standing start, by preventing the vehicle from rolling backwards. By maintaining the braking force for two seconds it gives you time to move your foot from the brake to the accelerator. Simple, but highly effective.



ASC maintains stability and control when cornering by automatically recognising under-steer or over-steer. It will then apply brake pressure to the appropriate wheels, to keep you online through corners.



With ABS Mirage Hatch is ready to expect the unexpected. ABS helps you maintain steering control and avoid hazards, by adjusting the braking pressure to prevent wheel-lock under hard braking, or during an emergency stop.



Electronic Brakeforce Distribution (EBD)

This technology reduces stopping distances, by detecting the car's passenger or cargo load, and then automatically adjusting the rear-braking force to deliver predictable and consistent stopping performance.



Mitsubishi Mirage Hatch comes in two models – the 'ES' and top of the line 'LS'. Both feature a lightweight 1.2 litre MIVEC petrol engine that gives Mirage effortless acceleration from standstill and importantly, when overtaking. So whether you are driving around town or on the expressway, the Mirage hatch will deliver a nimble and responsive performance.

And you can choose either a standard 5 speed manual transmission or an optional new generation Continuously Variable Transmission (CVT) with INVECS III Smart Logic. Here's how it works – CVT offers infinitely variable gear ratios that allow the engine to operate at optimum RPM, irrespective of the vehicle's speed.

That means you'll enjoy smooth acceleration and deceleration, as well as efficiently selected gear ratios in all driving conditions.

It's a pleasure to drive

Mirage Hatch also has a host of standard features, to ensure greater comfort for both driver and passengers – including Bluetooth® with audio streaming and steering wheel controls, power windows, an integrated audio system (with single CD/MP3, USB and AUX input), remote door locking, and an abundance of storage areas.

Mirage Hatch LS also features steeringwheel-mounted Cruise Control – automatically maintaining vehicle speed without having to keep your foot on the accelerator pedal, certainly means more relaxed driving on extended journeys. And simply pressing the clutch or brake pedal will disengage the system.

















ES (KEY FEATURES)

Mechanical

1.2L 3-cylinder DOHC MIVEC engine 5 speed manual transmission Continuously Variable Transmission (CVT) with INVECS III Smart Logic (optional) Electric power steering

Exterior

14" Steel wheels Body colour door handles Body colour door mirrors Body colour front and rear bumpers

Interior

Carpet floor covering Cargo room trim Inner scuff plates

Comfort

Air conditioning with air filter Driver foot rest Front and side window demister

Convenience

Central door locking with keyless entry with 2 transmitters Rear door child proof locks

Power windows front and rear (driver auto up and down) Variable intermittent wipers - front

Intermittent speed wipers and washer - rear

Sunvisors

Driver's sunvisor with vanity mirror with lid and ticket holder Room lamp with time delay

Luggage room lamp Combination meter cluster

LCD trip meter with fuel consumption and trip computer

Storage

Glovebox Instrument panel tray Front console with cup holders Front moulded door pockets with bottle holder Rear shelf

Seating

Driver seat with manual slide, recline & height adjustment Passenger seat with manual slide and recline adjustment Passenger seat with convenience hook 60/40 split fold rear bench seat

Height adjustable head rests

Rear headrests x 3

Audio & Media AM/FM, CD/MP3 Player

2 speakers USB and AUX input Accessory socket in instrument panel Bluetooth® with audio streaming Steering wheel mounted phone and audio controls

Side and curtain SRS airbags Driver and front passenger SRS airbags Anti-lock Braking System (ABS) Electronic Brakeforce Distribution (EBD) Brake Assist System Active Stability Control (ASC) 3 point Emergency Locking Retractor (ELR) seatbelts Adjustable front seatbelt anchorage points Day/night rear view mirror 2 x ISO-Fix rear seat child restraints 3 x tether anchor rear seat child restraints Hill Start Control (HSC) CVT only Emergency stop signal

Security

Immobiliser

LS (FEATURES ADDITIONAL TO ES)

Exterior

15" Alloy wheels Front fog lamps with fog lamp indicator

Privacy glass

Body colour rear spoiler with high mount stop lamp on tailgate Door sash blackout

Interior

Shift indicator panel with paint Chrome inner door handles

Instrument panel with silver accent

Meter cluster with silver garnish High-grade seat fabric

Comfort

Climate control air conditioning

Convenience

Cruise control

Audio & Media

4 speakers

To see our full range of Mirage accessories visit **mitsubishi-motors.com.au_**





Front Fog Lamps



Rear Parking Assist Sensors



Front Parking Assist Sensors



Sports Rear Spoiler



Chrome Door Edge Moulding



Carpet Mats

PERSONALISE YOUR MIRAGE

How can you improve on such a stylish car as the Mitsubishi Mirage? The answer lies with our range of purpose-built accessories. We have accessories to protect your new car; gadgets to enhance your driving experience or a range of unique extras that say, "this Mirage is mine".

Mitsubishi Genuine Accessories go through an extensive program of design, development and stringent testing to ensure they meet all applicable government standards as well as Mitsubishi's own rigorous engineering, specifications and performance targets. Using Mitsubishi Genuine Accessories will ensure you get the best quality accessories that are both as durable and reliable as the Mitsubishi you drive.



Tailgate Protector

– Chrome



Centre Console Arm Rest Control Pane and Storage Accent Garr



Tail Light Garnish
- Chrome



Control Panel Accent Garnish – Silver



Front Grille Surround
- Chrome



Outer Scuff Plates

– Stainless Steel



Rear Corner Extension



Cargo Mat



Side Protection Mouldings



Weathershields



Headlamp Garnish – Chrome



14" Alloy Wheel - Black



Cargo Liner - Hard Plastic



Fog Lamp Chrome Bezel



Mud Flaps



Alloy Wheel - 7 spoke

Cargo Organiser



14" Silver



Floor Illumination - Blue

COLOUR YOUR MIRAGE



POP GREEN (M)



RED PLANET (M)



MULBERRY (M)

METALLIC (M) AND PEARLESCENT (P) PAINTS ARE OPTIONAL EXTRA

Transmission



5-Speed Manual CVT Auto



WHITE (S)



BLACK (P)



CYBER BLUE (M)

Wheels



15" Alloy Wheels



14" Steel Wheels

Interiors



ES







LS



1.2L MIVEC netrol

845

235

Key	Sne	cific	atio	ns
110	Ope		Janic	7113

Rear Head Room (mm)

Cargo Capacity (L)

	1.2L MIVEC petrol		
Engine			
Maximum power	57kW@6000rpm		
Maximum torque	100Nm@4000rpm		
Fuel Consumption ¹ – ADR81/02 (Litres per 100kms) combined	ES	LS	
Manual Transmission	4.6	4.8	
Continuously Variable Transmission (CVT)	4.6	4.9	
Fuel Tank Capacity (L)	35	35	
Kerb Mass (kg)			
Manual Transmission	865		
Continuously Variable Transmission (CVT)	890		
Dimensions			
Turning Radius (m)	4.6		
Front Leg Room (mm)	901		
Rear Leg Room (mm)	750		
Front Head Boom (mm)	890		





5 year or 100,000km New Vehicle Warranty (whichever occurs first). Service conditions apply. * 4 years or 60,000km Capped Price Servicing (whichever occurs first). Covers all items specified under the standard "Maintenance for normal operating conditions" schedule detailed in the service and warranty booklet. Additional service/repair items (if required) are at additional cost. ^ 1 year Roadside Assist (Service conditions apply). For purchases of new Mitsubishi vehicles after 1st October 2012, your initial 12 month roadside assist will be extended for a period of 12 months from the date of the most recent eligible Capped Price Service for that vehicle performed at an authorised Mitsubishi dealer. Roadside assist, if extended in accordance with these items, is available for a maximum of up to 5 years. Conditions apply. Offer subject to change without notice. Excludes Government, Rental and National Fleet Justomers.

Always consult your authorised Mitsubishi Dealer for the latest details on specifications, options, prices, availability and conditions on New Vehicle Warranty. All product illustrations and specifications referred to herein are believed to be correct at the time of publication approval. Subject to any applicable Federal, State or Territory Laws or ordinances, which may apply from time to time, Mitsubishi Motors Australia Limited reserves the right, without notice, or obligation, to discontinue or make changes to designs, specifications, colours and materials of the options and products referred to herein at any time without incurring any liability to any purchaser thereof.

© Mitsubishi Motors Australia Limited, ABN 53 007 870 395 4 MilR1014 MIT0631 October 2014

¹ These figures are obtained from controlled tests conducted by Mitsubishi Motors Australia to Australian Design Rule ADR81/02 and are provided to assist you in comparing the fuel consumption of Mirage Hatch with other vehicles.