





PAJERO



FUEL ECOHORY B LANAPARTY

THOOM

THE LEGEND CONTINUES.

C \

The mere mention of the word Pajero will bring images of the Bungle Bungles and Uluru flooding back. The Mitsubishi Pajero has been part of Australia's greatest adventures since 1983. And its revolutionary technology has been tested, stretched, reshaped, strained and stressed to triumph over the most gruelling conditions on earth including the Dakar Rally.

Whatever you put in front of Pajero, it will prevail. Bold, elegant, tough and reliable, the Pajero is admired on many levels.

A new styled front features a chrome radiator grille and aggressive bumper with integrated fog lamps and LED Daytime Driving Lamps. Heated door mirrors will never fog and approach lights and side turn-indicators signal your every move.



GO ANYWHERE. BE COMFORTABLE.

Isn't that the rule for an adventurous life? The interior of the Pajero Exceed is a far cry from the terrain it was designed to conquer.

Comfortable and inviting, illuminated meters and leather-wrapped controls are all ergonomically arranged and awaiting your command. The soft leather seat facings and luxurious appointments tempt you to forget your destination and simply keep driving. Even looking at the dashboard is enough to quicken your pulse. The silver and leather gearshift knob, meter detailing, soft dash panel, door trims and rich materials make journeys in this Pajero 'roughing it in style'. Next-generation communications and entertainment technology complete the experience. At the heart of Pajero Exceed lies a Rockford Fosgate® premium audio system featuring 12-surround sound speakers including an integrated 10 inch subwoofer powered by a 860 watt amp.

Satellite navigation in the impressive Mitsubishi Multi Communication System (MMCS – available in GLS and Exceed) will guide you through clear, turn-byturn directions shown on the high definition 7" touch screen. And as soon as you engage reverse, the screen displays the images taken by the rear view camera, making tight-space parking in cities and towns effortless. In all Pajero models, the camera's view will appear in the full colour touch screen display. While reverse parking sensors, standard on GLS and Exceed, alert you when you're getting a little close to objects. Pajero GLS and Exceed also alert you when dusk and rain is falling. Dusk sensing headlamps and rain sensing wipers help you stay focused on the road at all times.

As inviting as it is spacious, Pajero's interior delivers a ride of luxurious comfort for you and your passengers. Generous head and legroom for up to seven occupants: versatile seating arrangements to match your carrying needs; Third row seats that can easily be stowed under the floor to create a wide, flat storage space or removed completely to give you a convenient underfloor compartment; And second row seats that can also be folded down to provide space for nearly anything you want to bring – no challenge is too big for Pajero, inside and out.





POWER BEGETS PERFORMANCE

The Pajero driver demands an engine with enough strength and muscle to conquer all punishing terrains. An advanced 3.2 litre Common Rail Direct Injection Diesel (DiD) engine provides 147kW of power and an impressive 441Nm of torque. It will take Pajero anywhere, quickly, smoothly and quietly and is available in 5-speed manual (GLX only) and INVECS II 'Smart Logic' 5-speed automatic transmission with Sports Mode.

MORE ABOUT INVECS II WITH SPORTS MODE

This Intelligent and Innovative Vehicle Electronic Control System (INVECS II) is Pajero's smart thinking, five speed automatic gearbox. It's designed to make your life easier- by simply shifting the lever across into Sports Mode and pushing the lever up or down the appropriate direction, you will shift gears almost instantly and smoothly.

MITSUBISHI'S FAMOUS ALL TERRAIN TECHNOLOGY

Mitsubishi's Super Select 4WD II system is not just about control but confidence. Because handling capability, as you change from motorway cruising to even the most extreme off-road driving conditions, demands that.



2H (2WD high range)

Ideal for cities and motorway driving, the rear wheel drive mode gives a quiet ride with smooth on-road performance and economy.



4H (4WD Full-Time 4WD)

When the weather turns bad and the road gets rough, get added traction in 4H mode. The dynamic front/rear torque split adjusts between 33:67 up to 50:50 for added traction and safety.



4HLC (4WD high range with locked centre differential) Keeping you on track in rugged or slippery conditions, 4HLC distributes power equally to the front and rear axles to meet off-road challenges with a steady, controlled confidence.



4LLC (4WD Low Range with Locked Centre Differential) Switch to 4LLC when you need Pajero's 'tractor-like' crawling power. This maximised low-end torque will pull you through even the roughest terrain. Like you, Pajero loves to experience isolated spots.



SUPER SELECT 4WD II

Simply select the required best mode on the gearshift panel and the electronically controlled system will set the Pajero drive train to deliver superior performance under the most challenging driving conditions. The system also allows you to change from the fuel-efficient 2WD to 4WD even as the car is travelling at speeds of up to 100km/h - ideal when road surfaces suddenly become slippery. And when the going gets tough, you can lock the centre differential to evenly distribute power to both axles and maximise traction.

REAR DIFFERENTIAL LOCK

For extreme conditions you also have the option of locking the rear differential. creating side-to-side locking of the rear axle. As an example, when one of the rear wheels loses traction, with the rear differential lock engaged, the other wheel will always keep on moving. Ensuring you don't get stuck is a valuable Pajero capability.

ADVANCED 4-WHEEL INDEPENDENT SUSPENSION

The front double wishbone suspension and a multi-link rear axle, all with coil springs, ensures that each wheel moves independently to the wheel on the opposite side of the axle. A smooth comfortable ride and confident handling over every conceivable type of terrain is Pajero's forté.



TOWING CAPACITY

Pajero's impressive power and torque provides a 3,000kg towing capacity. That's a boat/caravan/trailer/holiday adventure in the making.

HAVE FUN. BE SAFE.

The Pajero not only looks tough and protective, it acts the same way. Pajero's high driving position gives you a clearer view of obstacles on the road or track. High Intensity Discharge (HID) headlamps with auto levelling and headlamp washers ensure the way ahead is clearly visible. Even Mitsubishi's Reinforced Impact Safety Evolution (RISE) monocoque body with integrated chassis means Pajero wraps around occupants with a highly rigid one-piece shell. In the event of an accident, impact-absorbing crushable zones minimise the effect on passengers.

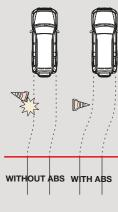
Reinforced critical points on the (RISE) body increase stability for handling and provide strength for recovery and towing.



Pajero has dual-stage front SRS airbags, side airbags and curtain airbags for ultimate protection to driver and passengers. All seats are equipped with three-point seat belts with ELR (Emergency Locking Retractor) and the side power windows have automatic anti-trapping devices - they'll instantly stop when they detect anything in the way when closing.

And the surety you'll feel in Pajero has also been recognised with a 5 star ANCAP Rating. ANCAP stands for Australasian New Car Assessment Program and Pajero has been awarded the highest rating possible.





A DRIVER ONLY WITH EBD



Complete stop Apply brakes

B WITH PASSENGERS AND CARGO WITH EBD



Apply brakes Complete stop

C WITH PASSENGERS AND CARGO WITHOUT EBD



(ABS) fitted with Electronic Brakeforce

Distribution (EBD) ensures even, efficient distribution of braking power to each wheel regardless of cargo or passenger load and road surface. It's all about maximising braking power and driving stability.

MULTI-MODE ABS WITH EBD

Paiero's Anti-lock Braking System



ASTC WITH BRAKE ASSIST SYSTEM

Active Stability and Traction Control rounds out Pajero's state-of-the-art safety system. It regulates braking force to each wheel during cornering to ensure excellent stability. And it also maintains optimum traction in all conditions, on and off-road. ASTC prevents tyre spin on slippery surfaces and minimises the risk of drift caused by over-accelerating in corners. The Brake Assist system increases braking pressure when panic braking is detected - it means faster and safer braking in emergency situations.

Complete stop

PAJERO GLX

PAJERO GLS

PAJERO EXCEED



Mechanical

3.2L 4cyl 16 valve intercooled turbo common rail diesel 5 speed manual transmission 5 speed Sports Mode automatic transmission with INVECS II Smart Logic (optional) Super Select 4WD II Power steering Engine under cover Fruel tank protector Front and rear tow hooks Front free wheeling differential Centre differential Dear differential

Exterior

18" 12 spoke alloy wheels Chrome door mirrors with integrated turn indicator and approach lights Front skid plate Chrome door handles Body colour bumper Black door sash High mount stop lamp Chrome grille Mudflaps (front & rear) Fog lamps (front & rear) Side steps Privacy glass Side & tailgate cladding High Intensity Discharge (HID) headlamps Rear roof spoiler Roof rails (black) Secure sports spare wheel cover Headlamp washers Chrome fog lamp bezel (front) LED Daytime Running Lamps (DRL)

Interior

Leather bound steering wheel, gearshift, park brake and transfer lever Chrome interior door handles Inner scuff plates Outer scuff plates Carpet floor covering

Comfort

Climate control air conditioning Front and rear zone air conditioning controls Rear air conditioning ducts Rear seat heater ducts Tilt adjustable steering column Pollen filter Side and rear window demister Driver foot rest Passenger assist grips Driver assist grip

Convenience

Cruise control Central door locking with keyless entry Power door mirrors Door mirrors with power fold control Speed sensitive variable intermittent windscreen wipers Intermittent rear wiper and washer Steering wheel audio controls Steering wheel phone controls Accessory power socket Room lamp Front map lamps Rear passenger reading lamps Cargo area lamp Interior lamp with time delay Ignition key cylinder illumination Door courtesy lamps Digital clock Coat hook Sunvisor with illuminated mirrors and ticket holders Sunvisor extensions High contrast instrument meter Tachometer, trip meter Headlamps on warning, door ajar warning Remote fuel filler release, remote boot release Tailgate inside grip 4WD indicator lamp Power windows front and rear (driver auto up & down)

Storage

Glove box – illuminated and lockable Floor console with tray Floor console with upper and lower storage Door pockets – front and rear Cup holders Seat back pocket – driver and passenger Lugagae tie-down hooks

Seating

- Cloth seat trim Front seats - Slide and recline adjustmen - Driver height adjustment - Height adjustable headrests Second row seats
- 60:40 split folding function
 <u>Recline and tumble fol</u>d up function |
- Contro ormerest with our holders

- Height adjustable headrests x 3
- Third row seats (removable)
- Front facing reclining benc
 Stow under floor

Audio & Media

Electronic tune AM/FM radio/CD/MP3 player 6.1^e full colour touch screen 6 speakers (includes 2 tweeters) Antenna integrated in glass USB Input iPod Control Bluetooth® phone connectivity & audio streaming with voice control Multi information display – includes trip computer, outside temperature, average fuel consumption, compass, altimeter, barometer, date & time

Safety

Driver & front passenger SHS Driver & front passenger side SRS airbags Curtain SRS airbags Electronic Brakeforce Distribution (EBD) Multi mode Anti-lock Braking System (ABS) Active Stability Control (ASC) Active Traction Control (ATC) Reinforced Impact Safety Evolution (RISE) body Reverse camera 3 point Emergency Locking Retractor (ELR) seatbelts (all seating positions) Auto Locking Retractor (ALR) seatbelts on outbound 2nd row seats Front seatbelt height adjustable shoulder anchorages Front seatbelt pretensioners Seatbelt warning lamp – driver & front passenger Child proof rear door locks Child restraint anchorage points Turn lamp in exterior rear view mirror Engine Brake Assist Control (EBAC) Electrochromatic rear view mirror

Security

Anti-theft encrypted engine immobilise Theft protection alarm Auto relock function for central door locking

GLS (additional to GLX)

Convenience

Automatic rain sensing wipers Automatic dusk sensing headlamps

Seating

Sports cloth seat trim with leather look bolster Driver lumbar adjuster Power driver seat Power passenger seat Heated front seats

Audio & Media

Mitsubishi Multi Communication System featuring 7" touch screen display with 3D navigation mapping and SD input card

Safety

Reverse parking sensors

Security

EXCEED (additional to GLS)

Exterior

Chrome side protection moulding Chrome windscreen garnish

Interior

Wood and leather steering whee Alloy sports pedals Seating Leather seat facings

Comfort

Electric sunroof with slide and tilt

Audio & Media

Rockford Acoustic Design premium audio 12 speakers (includes subwoofer)

Safety

Automatic High Beam Headlamp

Security

Premium alarm



YOUR PERSONAL SPECS.



Accessories

performance targets. Using Mitsubishi's Genuine Accessories will ensure you get the best quality accessories that

- 5. Front Skid Plate
- 7. Spare Wheel Vinyl Cover
- B. Driving Lights Lightforce
 9. Rear Parking Assist Sensors

- 12. Outer Scuff Plates -
 - 13. Thule Luggage Carrier Basket Aluminium
 - 15. Towball Package with Towball Option

 - 20. Carpet Mats

- 22. Cargo Carpet Mat
 23. Cargo Barrier
- 24. Rubber Mats

(Pictures shown for illustration purposes and may not be product specific. Please check with your Mitsubishi dealer for specific model applications.)

COLOUR YOUR PAJERO



COOL SILVER (M)



GRAPHITE (M)



WARM WHITE (P)

IRONBARK (M)



PITCH BLACK (P)

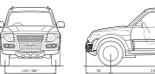


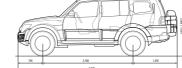
WHITE (S)

METALLIC (M) AND PEARLESCENT (P) PAINTS ARE OPTIONAL EXTRA



EXCEED Leather seat facings









5 year or 100,000km New Vehicle Warranty (whichever occurs first). Service conditions apply. * 4 years or 60,000km Capped Price Servicing (whichever occurs first). Covers all items specified under the standard "Maintenance for normal operating conditions" scheduled detailed in the service and warranty booklet. Additional service/repair items (if required) are at additional cost. ^ 1 year Roadside Assist (Service conditions apply). For purchases of new Mitsubishi vehicles after 1st October 2012, your initial 12 month roadside assist will be extended for a period of 12 months from the date of the most recent eligible Capped Price Service for that vehicle performed at an authorised Mitsubishi dealer. Roadside assist, if extended in accordance with these items, is available for a maximum of up to 5 years. Conditions apply. Offer subject to change without notice. Excludes Government, Rental and National Fleet customers.

Always consult your authorised Mitsubishi Dealer for the latest details on specifications, options, prices, availability and conditions on New Vehicle warranty. All product illustrations and specifications referred to herein are believed to be correct at the time of publication approval. Subject to any applicable Federal, State or Territory Laws or ordinances, which may apply from time to time, Mitsubishi Motors Australia Limited reserves the right, without notice, or obligation, to discontinue or make changes to designs, specifications, colours and materials of the options and products referred to herein at any time without incurring any liability to any purchaser thereof. © Mitsubishi Motors Australia Limited, ABN 53 007 870 395 PAJ0914 MIT0528 September 2014

KEY SPECIFICATIONS

<u>[</u>	3.2L Intercooled turbo diesel		
Engine			
Maximum power (kW)	147kW@3800rpm		
Maximum torque (Nm)	441Nm@2000rpm		
Fuel Consumption ² – ADR81/02 (Litres per 100kms) combined			
Manual Transmission	8.4		
Automatic Transmission	9.0		
Fuel Tank Capacity (L)	88		
Maximum Towing Capacity ¹			
With trailer brakes (kg)	3,000		
Without trailer brakes (kg)	750		
Maximum towball download (kg) when towed weight is greater than 2,500kg	180		
Maximum towball download (kg) when towed weight is 2,500kg or less	250		
Gross Vehicle Mass (kg)	GLX	GLS	EXCEED
3.2L DiD Manual Transmission	3,030	-	-
3.2L DiD Automatic Transmission	3,030	3,030	3,030
Kerb Mass (kg)			
3.2L DiD Manual Transmission	2,255	-	-
3.2L DiD Automatic Transmission	2,255	2,255	2,335
Cargo Area			
Width (mm)	1,396	1,396	1,396
Width between wheel arches (mm)	1,028	1,028	1,028
Height (mm)	1,111	1,111	1,111
Cargo floor height from ground (mm)	740	740	740
Length with 3rd row seats folded (mm)	846	846	846
Capacity with 3rd row seats folded down (L)	1,081	1,081	1,050
Length with 2nd & 3rd row seats folded (mm)	1,429	1,429	1,429
Capacity with 2nd & 3rd row seats folded (L)	1,789	1,789	1,758

1. Subject to state regulation and towbar designs. A Weight Distribution Hitch (WDH) is recommended for towball downlaods exceeding 135kg. For further information, please refer to the Pajero owners manual.






GLX

- Fabric





GLS - Sports cloth with leather look bolster





LOVE THAT CAR