MX-5






zoom-zoom

## IMAGINATION DRIVES US





Imagination is the world's most valuable resource. It's our window to the future, because if we can imagine it, we can create it. Mazda is built on a foundation of imagination and ingenuity. It's the fuel behind all we create and achieve. It has given us SKYACTIV TECHNOLOGY, 'KODO – Soul of Motion' design and countless successes that once existed only in someone's imagination. These pages show how imagination is an integral part of our innovative cars.

04 INTRODUCTION 06 EXTERIOR 08 INTERIOR 10 DYNAMICS 12 SKYACTIV TECHNOLOGY 14 CONTENTS 16 18 26 30 31





## DRIVING TRANSFORMED

Mazda MX-5 is Zoom-Zoom in its purest form. Lighter and more streamlined than ever, the open-top MX-5 brings car and driver together in the true spirit of 'Jinba Ittai' - the philosophy of 'horse and rider as one.' The lean, muscular lines of 'KODO - Soul of Motion' design capture the moment energy becomes motion, while the uncluttered interior is designed to feel like an extension of the driver. Mazda MX-5's reputation for driving pleasure is heightened even further with the outstanding performance of SKYACTIV TECHNOLOGY, along with the added confidence of i-ACTIVSENSE advanced safety technologies. As the world's most popular lightweight sports car for over two decades, iconic Mazda MX-5 excites every sense like only a true roadster can.









# DESIGNED FOR THE DRIVER

MX-5 captures Mazda's signature KODO Design philosophy in its most exciting form, with every angle and contour poised for action. For wind-in-the-hair exhilaration, the roof glides seamlessly away from view with the push of a button or one-handed manual lowering in soft-top models.

When closed, the roof reinforces MX-5's striking shape, with the new RF hard-top models featuring a classic fastback silhouette. Incorporating true sports car elements with the spirit of its three previous generations, MX-5 commands a striking road presence.









## CAR AND DRIVER BECOME ONE

Mazda MX-5 is the epitome of the driver's car, with every element carefully designed to evoke the feeling of being at one with the vehicle. Interior panels featuring matching exterior paintwork comfortably envelop the driver for a sport-luxe feel in the cockpit. Understated, quality finishes like nappa leather feature throughout, while symmetrically arranged controls are positioned for optimal driving position and comfort. In the RF model, you'll experience reduced cabin noise, along with one of the world's fastest roof opening and closing times. Everything about the uncluttered, driver-focused interior has been considered to maximise the driving pleasure of the roadster experience.



# THE EVOLUTION OF JINBA ITTAL

The intuitive relationship between car and driver can be felt in the ultra-responsive handling of Mazda MX-5. The new generation has experienced a significant weight loss, yet an increased sense of rigidity. An enhanced feeling of balance and control is a result of perfect 50:50 front-rear weight distribution. With a lowered centre of gravity and the engine brought closer to the vehicle's centre, you experience responsiveness and stability resulting in the purest embodiment of Jinba Ittai yet.

The car becomes a true extension of the driver, responding with innate agility to every command.

# SKYACTIV TECHNOLOGY UNLEASH PURE PERFORMANCE

Mazda's breakthrough SKYACTIV TECHNOLOGY unleashes outstanding power and efficiency for an exhilarating drive. Every vehicle aspect is heightened to dial up sports performance, while unlocking superior handling and improved fuel economy. SKYACTIV TECHNOLOGY enhances everything from the engine to the transmission to the chassis, achieving superior handling, stability and responses in all driving conditions.





#### SKYACTIV-G 1.5L

The new generation 1.5L SKYACTIV-G petrol engine features direct injection with a unique piston design to promote more effective fuel combustion - boosting power and fuel economy while lowering emissions. Unleashing powerful performance with the feel of a broad torque range, the redesigned engine block delivers powerful acceleration well into the high RPM range, with a compression ratio of 13.0:1 when running on high-octane fuel.



#### SKYACTIV-G 2.0L

Developed to offer driving pleasure in all conditions, the SKYACTIV-G 2.0L engine delivers maximum torque with impressive fuel economy. The reduced weight and greater combustion efficiency means the driver gets an engine they can always count on in the high RPM range.



#### SKYACTIV-MT

The newly developed 6-speed SKYACTIV-MT manual transmission delivers a lively performance and superior fuel economy. As one of the world's lightest transmissions, it's helped keep Mazda MX-5's weight down.



#### SKYACTIV-CHASSIS

The development of the Mazda MX-5 SKYACTIV-CHASSIS was focused on achieving superior handling and stability, with faithful responses in every driving situation. The vehicle's posture has been crafted for flawless cornering, acceleration and braking to engage in a harmonious conversation with the open road.



## SKYACTIV-BODY

The new Mazda MX-5 SKYACTIV-BODY is assembled with materials explicitly selected to keep it light, yet rigid. Constructed from a combination of ultra-high tensile steel and high-strength aluminium, the body is designed with integrity to be strong without bulk. The high-strength SKYACTIV-BODY is engineered to minimise harm in the event of a collision. Front airbags for both passengers come as standard, and side airbags with head-protecting cells safeguard against impact even with the top down.

12 2.0L RF GT.

## THE CONTROL CENTRE OF YOUR DRIVING UNIVERSE

Mazda's on-board infotainment system, MZD Connect, links your smartphone via Bluetooth® so you can access your music, contacts and social networks from a single screen. Switch between audio and Satellite Navigation with the intuitive central dial of the multi-function commander.

In addition to the standard-equipment 6-speaker configuration, Mazda MX-5 is also available with a premium 9-speaker Bose® sound system. Both configurations feature 45mm driver's side headrest speakers, with the 9-speaker system featuring a subwoofer and headrest speakers for the passenger. Jointly developed with Bose® the exclusive system is designed to produce stunning sound quality, even with the top down. The USB and Bluetooth®-compatible unit also supports audio playback from iPods and other portable audio devices. To check the compatibility of your Bluetooth® device (particularly your mobile phone), visit www.mazda.com.au/Bluetooth or consult your Mazda Dealer for further information.



### AT YOUR FINGERTIPS

Conveniently located between the driver and passenger, the multi-function commander allows safe operation of MZD Connect.



## ONLINE ON THE MOVE

MZD Connect allows you to bring your online world with you, including music subscription services like Pandora and Stitcher.










## DRIVE WITH CONFIDENCE

Development of the Mazda MX-5 focused on creating an exhilarating drive, while also maximising safety and driver peace of mind. The addition of i-ACTIVSENSE advanced safety technologies\* give you even more confidence, with AFS, BSM and RCTA now standard across the range.

On inclines, Hill Launch Assist (HLA) keeps your brakes on momentarily for smooth take-offs. Maintain control in emergency braking situations with Dynamic Stability Control (DSC), which kicks in to assist steering. Traction Control System (TCS) limits skidding. Limited-Slip Differential (LSD) also comes as standard, applying equal torque to both wheels to minimise wheel-spin (MT only). Armed with the latest in safety aids, you can enjoy every thrilling drive with confidence.

\*i-ACTIVSENSE safety technologies are driver assist technologies only and should not be used in place of skilled and safe driving practices. It is the driver's sole responsibility to constantly monitor vehicle surroundings and conditions and comply with all applicable laws at all times.





#### REAR CROSS TRAFFIC ALERT (RCTA)

Assists you when you're reversing from a parking space, warning if a car is approaching from either side of your vehicle. The LED icon on both mirrors is accompanied by a beeping alert.

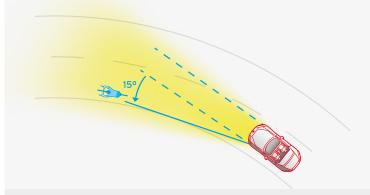
Standard across the range.



## BLIND SPOT MONITORING (BSM)

By scanning external mirrors' blind spots, radars detect any unseen vehicles to help you avoid making hazardous lane changes. LED icon on the relevant mirror is accompanied by a warning beeper.

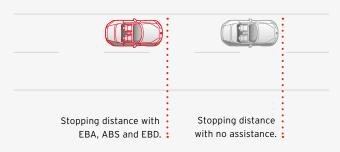
Standard across the range.



#### ADAPTIVE FRONT-LIGHTING SYSTEM (AFS)

The powerful LED headlamps swivel up to 15 degrees in the direction you're steering, revealing more of the corner.

RF GT only.



#### ADVANCED ELECTRONIC BRAKING

ABS brakes feature Electronic Brake-force Distribution (EBD), which matches braking to vehicle load, while Emergency Brake Assist (EBA) boosts stopping power when emergency braking is sensed. An Emergency Stop Signal (ESS) activates the hazard lights to warn following drivers of sudden deceleration.







### SAFETY REFLEX

Maintain control in an emergency braking situation with Dynamic Stability Control (DSC), which kicks in to assist steering. Traction Control System (TCS) limits skidding.



1.5L Roadster GT in Soul Red Metallic.

## 1.5L SOFT-TOP FEATURES

### ROADSTER

- 3 16 inch alloy wheels (silver) with 195/50 tyres
- » Cloth soft-top
- » Headlamps (LED)
- » Power mirrors (body coloured)
- » Air-conditioning
- » Cruise control
- » Seat trim: black cloth
- >> 7-inch touchscreen display (MZD Connect)
- » Audio system with: AM/FM tuner and 6 speakers
- » Bluetooth® hands-free phone and audio capability<sup>†</sup>
- » Internet radio integration (Pandora,<sup>®</sup> Stitcher<sup>™</sup> and Aha<sup>™</sup>)

- » Multi-function commander control
- Satellite navigation
- » Airbags SRS: front and side (driver and passenger)
- » Blind Spot Monitoring (BSM)\*
- » Limited-Slip Differential (MT only)
  - Tyre Pressure Monitoring System (TPMS)

## ROADSTER GT ADDITIONAL TO ROADSTER

- 3 16 inch alloy wheels (gunmetal) with 195/50 tyres
- » Daytime running lamps (LED)
- » Headlamps auto on/off
- » Power mirrors (piano black with heating)
- » Rain-sensing wipers
- » Seat trim: black or tan leather§
- » Front seats with: heating function
- » Climate control air-conditioning
- » Rear-view mirror with auto dimming function
- » Premium Bose® 203 watt amplifier with 9 speakers
- » Advanced keyless entry

A SLEEK ADDITION

16-inch alloy wheels (gunmetal) with sleek, uncomplicated styling are made for performance first.



EXTENDED VISION

Blind Spot Monitoring\* detects unseen vehicles during lane changes, alerting you with audio and visual cues.



ALL AT YOUR FINGERTIPS

MZD Connect offers touchscreen connectivity and a large screen for easy viewing.



DAZZLING BY DESIGN

Sleek LED headlamps complement the bold front styling for striking street appeal.

## POWERTRAIN

#### SKYACTIV-G

- 3 1.5 litre in-line 4 cylinder 16 valve DOHC SV-T petrol engine
- » Drivetrain: RWD
- Fuel consumption (combined): 6.1L/100km<sup>‡</sup> (manual) or 6.4L/100km<sup>‡</sup> (auto)
- » Max power: 96kW @ 7,000rpm
- Max torque: 150Nm @ 4,800rpm
- » Transmission: 6-speed manual (SKYACTIV-MT) or 6-speed auto
- \* Blind Spot Monitoring is a driver assist technology only and should not be used in place of skilled and safe driving practices.
- † Please check the compatibility of your Bluetooth® device (particularly your mobile phone) with the specific Mazda vehicle you intend to purchase as not all devices operate correctly. Visit www.mazda.com.au/Bluetooth or consult your Mazda Dealer for further information.
- § Leather interior includes some Maztex material on selected high impact surfaces.
- ‡ Fuel consumption figures are based on ADR 81/02 test results. They are useful in comparing the fuel consumption of different vehicles.

  They may not be the fuel consumption achieved in practice. This will depend on traffic and road conditions and how the vehicle is driven.

## 2.OL ROADSTER & ROADSTER GT



2.0L Roadster GT in Ceramic Metallic.

## 2.0L SOFT-TOP FEATURES

#### ROADSTER

- » 17 inch alloy wheels (gunmetal) with 205/45 tyres
- » Cloth soft-top
- » Daytime running lamps (LED)
- » Headlamps (LED)
- » Power mirrors (piano black)
- » Seat trim: black cloth
- » Air-conditioning
- » Cruise control
- » Audio system with: AM/FM tuner and 6 speakers
- >> 7-inch touchscreen display (MZD Connect)
- » Bluetooth® hands-free phone and audio capability†

- » Internet radio integration (Pandora,® Stitcher™ and Aha™)
- Multi-function commander control
- » Satellite navigation
- Airbags SRS: front and side (driver and passenger)
- Blind Spot Monitoring (BSM)\*
- Limited-Slip Differential (MT only)
- » Tyre Pressure Monitoring System (TPMS)

### ROADSTER GT ADDITIONAL TO ROADSTER

- » 17 inch alloy wheels (bright silver) with 205/45 tyres
- » Headlamps auto on/off
- » Power mirrors (body coloured with heating)
- » Rain-sensing wipers
- » Seat trim: black or tan leather§
- » Front seats with: heating function
- » Climate control air-conditioning
- » Rear-view mirror with auto dimming function
- » Premium Bose® 203 watt amplifier with 9 speakers
- » Advanced keyless entry

LOOKS TO THRILL

17-inch alloy wheels (bright silver) enhance without distracting, for the ultimate sports car accessory.



MADE FOR CRUISING

Cruise control maintains a consistent speed for a comfortable drive that can also save you fuel.



MAKE SOME NOISE

Jointly developed with Bose,<sup>®</sup> the premium 9 speaker audio system produces stunning sound quality even with the top down. (Roadster GT only)



A PERFECT CABIN CLIMATE

Maintain a comfortable environment all year around with climate control adjusted to your preference. (Roadster GT only) 21

## POWERTRAIN

#### SKYACTIV-G

- » 2.0 litre in-line 4 cylinder 16 valve DOHC SV-T petrol engine
- » Drivetrain: RWD
- Fuel consumption (combined): 6.9L/100km<sup>‡</sup> (manual) or 7.1L/100km<sup>‡</sup> (auto)
- » Max power: 118kW @ 6,000rpm
- Max torque: 200Nm @ 4,600rpm
- » Transmission: 6-speed manual (SKYACTIV-MT) or 6-speed auto
- \* Blind Spot Monitoring is a driver assist technology only and should not be used in place of skilled and safe driving practices.
- † Please check the compatibility of your Bluetooth® device (particularly your mobile phone) with the specific Mazda vehicle you intend to purchase as not all devices operate correctly. Visit www.mazda.com.au/Bluetooth or consult your Mazda Dealer for further information.
- § Leather interior includes some Maztex material on selected high impact surfaces.
- ‡ Fuel consumption figures are based on ADR 81/02 test results. They are useful in comparing the fuel consumption of different vehicles.

  They may not be the fuel consumption achieved in practice. This will depend on traffic and road conditions and how the vehicle is driven.





2.0L RF in Crystal White Pearl.

## 2.0L RF FEATURES

- » 17 inch alloy wheels (gunmetal) with 205/45 tyres
- » Body coloured retractable roof
- » Daytime running lamps (LED)
- » Headlamps (LED)
- » Power mirrors (piano black)
- » Seat trim: black cloth
- » Air-conditioning» Cruise control
- » Audio system with: AM/FM tuner
- >> 7-inch touchscreen display (MZD Connect)

and 6 speakers

- » Bluetooth® hands-free phone and audio capability<sup>†</sup>
- » Internet radio integration (Pandora, Stitcher™ and Aha™)
- Multi-function commander control
- » Satellite navigation
- Airbags SRS: front and side (driver and passenger)
- » Blind Spot Monitoring (BSM)\*
- » Limited-Slip Differential (MT only)
- Tyre Pressure Monitoring System
  (TDMS)

## POWERTRAIN

## SKYACTIV-G

- 2.0 litre in-line 4 cylinder 16 valve DOHC SV-T petrol engine
- » Drivetrain: RWD
- » Fuel consumption (combined): 7.0L/100km<sup>‡</sup> (manual) or 7.4L/100km<sup>‡</sup> (auto)
- » Max power: 118kW @ 6,000rpm
- » Max torque: 200Nm @ 4,600rpm
- » Transmission: 6-speed manual (SKYACTIV-MT) or 6-speed auto
- \* Blind Spot Monitoring is a driver assist technology only and should not be used in place of skilled and safe driving practices.
- † Please check the compatibility of your Bluetooth® device (particularly your mobile phone) with the specific Mazda vehicle you intend to purchase as not all devices operate correctly. Visit www.mazda.com.au/Bluetooth or consult your Mazda Dealer for further information.
- ‡ Fuel consumption figures are based on ADR 81/02 test results. They are useful in comparing the fuel consumption of different vehicles. They may not be the fuel consumption achieved in practice. This will depend on traffic and road conditions and how the vehicle is driven.





CRAFTED FOR QUALITY

Experience the comfort of high quality black cloth seat trim edged with red contrast stitching.



BE SEEN

LED daytime running lamps make you more visible to other drivers.



WHERE TO NEXT?

Relax and enjoy the drive with satellite navigation that's mapped out the journey for you.



TOUCH THE SKY

One of the world's fastest roof opening and closing times, all with the push of a button.





2.0L RF GT in Machine Grey Metallic with black roof.

## 2.0L GT RF FEATURES

## RF GT ADDITIONAL TO RF

- » Body coloured or black retractable roof
- » Headlamps auto on/off
- » Power mirrors (body coloured with heating)
- » Rain-sensing wipers
- » Seat trim: black or tan leather, or chroma brown nappa leather§
- » Front seats with: heating function
- » Climate control air-conditioning
- » Rear-view mirror with auto dimming function

- » Premium Bose® 203 watt amplifier with 9 speakers
- » Adaptive Front-lighting System (AFS)
- » Advanced keyless entry



SPORT CLASSIC

Choose between classic body-coloured or two-toned black roof for more sporty appeal.



A LUXURIOUS TOUCH

Get comfortable in supple seats finished in high quality chroma brown nappa leather.§



A WARM WELCOME

Heated front seats keep you warm even with the top down.



LIGHT THE WAY

Adaptive Front-lighting System adjusts headlamp direction for better road vision.

## **POWERTRAIN**

### SKYACTIV-G

- » 2.0 litre in-line 4 cylinder 16 valve DOHC SV-T petrol engine
- » Drivetrain: RWD
- » Fuel consumption (combined): 7.0L/100km<sup>‡</sup> (manual) or 7.4L/100km<sup>‡</sup> (auto)
- » Max power: 118kW @ 6,000rpm
- » Max torque: 200Nm @ 4,600rpm
- » Transmission: 6-speed manual (SKYACTIV-MT) or 6-speed auto
- § Leather interior includes some Maztex material on selected high impact surfaces. Chroma brown nappa leather only available with black roof.
- ‡ Fuel consumption figures are based on ADR 81/02 test results. They are useful in comparing the fuel consumption of different vehicles. They may not be the fuel consumption achieved in practice. This will depend on traffic and road conditions and how the vehicle is driven.

## **SPECIFICATIONS**

Powertrain		1.5L I4 Petrol	2.0L I4 Petrol	2.0L I4 Petrol RF
Bore and stroke (mm)		74.5 x 85.8	83.5 x 91.2	83.5 x 91.2
Compression ratio		13.0 : 1	13.0 : 1	13.0 : 1
Drivetrain		RWD	RWD	RWD
Emissions standard		Euro stage V	Euro stage V	Euro stage V
Engine capacity (cc)		1,496	1,998	1,998
Engine type		1.5 litre in-line 4 cylinder 16 valve DOHC S-VT petrol (SKYACTIV-G) engine	2.0 litre in-line 4 cylinder 16 valve DOHC S-VT petrol (SKYACTIV-G) engine	2.0 litre in-line 4 cylinder 16 valve DOHC S-VT petrol (SKYACTIV-G) engine
Fuel consumption (I/100km)‡:	Manual (combined)	6.1	6.9	7.0
	Auto (combined)	6.4	7.1	7.4
Fuel system		Electronic direct injection	Electronic direct injection	Electronic direct injection
Fuel tank capacity (litres)		45	45	45
Gear ratio - Manual/Auto:	1st	5.087 / 3.538	5.087 / 3.538	5.087 / 3.538
	2nd	2.991 / 2.060	2.991 / 2.060	2.991 / 2.060
	3rd	2.035 / 1.404	2.035 / 1.404	2.035 / 1.404
	4th	1.594 / 1.000	1.594 / 1.000	1.594 / 1.000
	5th	1.286 / 0.713	1.286 / 0.713	1.286 / 0.713
	6th	1.000 / 0.582	1.000 / 0.582	1.000 / 0.582
	Reverse	4.696 / 3.168	4.696 / 3.168	4.696 / 3.168
	Final drive	2.866 / 4.100	2.866 / 3.454	2.866 / 3.454
Maximum power (kW @ rpm)		96 @ 7,000	118 @ 6,000	118 @ 6,000
Maximum torque (Nm @ rpm)		150 @ 4,800	200 @ 4,600	200 @ 4,600
Recommended fuel		Premium unleaded (95RON or higher)	Premium unleaded (95RON or higher)	Premium unleaded (95RON or higher)
Throttle control		Electronic (drive-by-wire)	Electronic (drive-by-wire)	Electronic (drive-by-wire)
Transmission:	Manual	6-speed (SKYACTIV-MT)	6-speed (SKYACTIV-MT)	6-speed (SKYACTIV-MT)
	Auto	6-speed	6-speed	6-speed

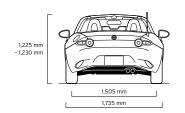
Chassis and Powertrain Technologies	Roadster	Roadster GT	RF	RF GT
Automatic transmission drive selection	•	•	•	•
Automatic transmission kickdown switch	•	•	•	•
Double-pinion electric power assist steering	•	•	•	•
Hill Launch Assist (HLA)	•	•	•	•
Limited-Slip Differential (manual only)	•	•	•	•
Paddle shift gear control (auto only)	•	•	•	•
SKYACTIV-BODY	•	•	•	•
SKYACTIV-CHASSIS	•	•	•	•


Model Availability		Roadster	Roadster GT	RF	RF GT
2-seat Convertible:	1.5L I4 Petrol RWD / 6-speed manual	•	•	-	-
	1.5L I4 Petrol RWD / 6-speed automatic	•	•	-	-
	2.0L I4 Petrol RWD / 6-speed manual	•	•	•	•
	2.0L I4 Petrol RWD / 6-speed automatic	•	•	•	•

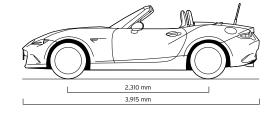
<sup>• =</sup> Standard, - = Not available.

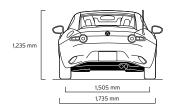
Chassis		Roadster	Roadster GT	RF	RF GT		
Brake diameter (mm):	Front 1.5L I4 Petrol RWD	258	258	-	-		
	Front 2.0L I4 Petrol RWD	280	280	280	280		
	Rear 1.5L I4 Petrol RWD	255	255	-	-		
	Rear 2.0L I4 Petrol RWD	280	280	280	280		
Brake type:	Front		Ventilated disc				
	Rear		Solid disc				
Suspension:	Front		Double wishbone				
	Rear		Mu	ılti-link			
Turning circle kerb to kerb (m)		9.4	9.4	9.4	9.4		
Tyre size:	1.5L I4 Petrol RWD	195/50 R16	195/50 R16	-	-		
	2.0L I4 Petrol RWD	205/45 R17	205/45 R17	205/45 R17	205/45 R17		
Tyre index:	1.5L I4 Petrol RWD	84V	84V	-	-		
	2.0L I4 Petrol RWD	84W	84W	84W	84W		
Wheel size:	1.5L I4 Petrol RWD	16 X 6.5 J	16 X 6.5 J	-	-		
	2.0L I4 Petrol RWD	17 x 7.0 J	17 x 7.0 J	17 x 7.0 J	17 x 7.0 J		
Wheel type		Alloy	Alloy	Alloy	Alloy		
Weight and Capacities		Roadster	Roadster GT	RF	RF GT		
Cargo room volume (litres)		130	130	127	127		
Kerb weight (kg):	1.5L I4 Petrol RWD / 6-speed manual	1,009	1,009	-	-		
Kerb weight (kg):	1.3L 14 Fell of RWD / 0-speed Halldal						
Kerb weight (kg):	1.5L 14 Petrol RWD / 6-speed automatic	1,032	1,032	-	-		
Kerb weight (kg):	. ,		1,032 1,033	1,080	1,080		
Kerb weight (kg):	1.5L I4 Petrol RWD / 6-speed automatic	1,032			- 1,080 1,106		
	1.5L I4 Petrol RWD / 6-speed automatic 2.0L I4 Petrol RWD / 6-speed manual	1,032	1,033	1,080			
Dimensions	1.5L I4 Petrol RWD / 6-speed automatic 2.0L I4 Petrol RWD / 6-speed manual 2.0L I4 Petrol RWD / 6-speed automatic	1,032 1,033 1,057	1,033 1,057	1,080 1,106	1,106		
Kerb weight (kg): <b>Dimensions</b> Ground clearance unladen (mm	1.5L I4 Petrol RWD / 6-speed automatic 2.0L I4 Petrol RWD / 6-speed manual 2.0L I4 Petrol RWD / 6-speed automatic	1,032 1,033 1,057 Roadster	1,033 1,057 <b>Roadster GT</b>	1,080 1,106 <b>RF</b>	1,106		
<b>Dimensions</b> Ground clearance unladen (mm	1.5L I4 Petrol RWD / 6-speed automatic 2.0L I4 Petrol RWD / 6-speed manual 2.0L I4 Petrol RWD / 6-speed automatic	1,032 1,033 1,057 <b>Roadster</b>	1,033 1,057 <b>Roadster GT</b>	1,080 1,106 <b>RF</b>	1,106 <b>RF GT</b> -		
<b>Dimensions</b> Ground clearance unladen (mm Overall length (mm)	1.5L I4 Petrol RWD / 6-speed automatic 2.0L I4 Petrol RWD / 6-speed manual 2.0L I4 Petrol RWD / 6-speed automatic	1,032 1,033 1,057 <b>Roadster</b> 140	1,033 1,057 <b>Roadster GT</b> 140	1,080 1,106 <b>RF</b> - 150	1,106  RF GT  - 150		
<b>Dimensions</b> Ground clearance unladen (mm Overall length (mm) Overall width (mm)	1.5L I4 Petrol RWD / 6-speed automatic 2.0L I4 Petrol RWD / 6-speed manual 2.0L I4 Petrol RWD / 6-speed automatic	1,032 1,033 1,057 <b>Roadster</b> 140 150 3,915	1,033 1,057 <b>Roadster GT</b> 140 150 3,915	1,080 1,106 <b>RF</b> - 150 3,915	1,106  RF GT  - 150 3,915		
<b>Dimensions</b> Ground clearance unladen (mm Overall length (mm) Overall width (mm)	1.5L I4 Petrol RWD / 6-speed automatic 2.0L I4 Petrol RWD / 6-speed manual 2.0L I4 Petrol RWD / 6-speed automatic  1) 1.5L I4 Petrol RWD 2.0L I4 Petrol RWD	1,032 1,033 1,057 <b>Roadster</b> 140 150 3,915 1,735	1,033 1,057 Roadster GT 140 150 3,915 1,735	1,080 1,106 <b>RF</b> - 150 3,915 1,735	1,106  RF GT  - 150 3,915		
Dimensions Ground clearance unladen (mm Overall length (mm) Overall width (mm) Overall height (mm)	1.5L I4 Petrol RWD / 6-speed automatic 2.0L I4 Petrol RWD / 6-speed manual 2.0L I4 Petrol RWD / 6-speed automatic  1.5L I4 Petrol RWD 2.0L I4 Petrol RWD  1.5L I4 Petrol RWD	1,032 1,033 1,057 Roadster 140 150 3,915 1,735 1,225	1,033 1,057 <b>Roadster GT</b> 140 150 3,915 1,735 1,225	1,080 1,106 RF - 150 3,915 1,735	1,106  RF GT  - 150 3,915 1,735 -		
Dimensions	1.5L I4 Petrol RWD / 6-speed automatic 2.0L I4 Petrol RWD / 6-speed manual 2.0L I4 Petrol RWD / 6-speed automatic  1.5L I4 Petrol RWD 2.0L I4 Petrol RWD 2.0L I4 Petrol RWD 2.0L I4 Petrol RWD	1,032 1,033 1,057 Roadster 140 150 3,915 1,735 1,225 1,230	1,033 1,057 <b>Roadster GT</b> 140 150 3,915 1,735 1,225 1,230	1,080 1,106 RF - 150 3,915 1,735 - 1,235	1,106  RF GT  - 150 3,915 1,735 - 1,235		

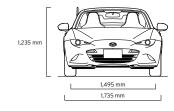
#### Roadster

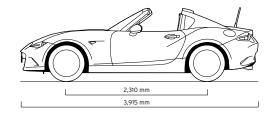












<sup>‡</sup> Fuel consumption figures are based on ADR 81/02 test results. They are useful in comparing the fuel consumption of different vehicles. They may not be the fuel consumption achieved in practice. This will depend on traffic and road conditions and how the vehicle is driven.

Exterior	Roadster	Roadster GT	RF	RF GT
Daytime running lamps (LED)	•*	•	•	•
Door handles (body coloured)	•	•	•	•
Exhaust extensions	•	•	•	•
Front and rear bumpers (body coloured)	•	•	•	•
Green-tinted windscreen, side and rear windows	•	•	•	•
Headlamps (LED)	•	•	•	•
Headlamps auto on/off function	-	•	-	•
Power mirrors	•	•	•	•
Power mirrors (heated)	-	•	-	•
Power windows	•	•	•	•
Retractable Fastback (body coloured)	-	-	•	•
Retractable Fastback (black)	-	-	-	0
Soft-top (cloth)	•	•	-	-
Tail-lamps (LED)	•	•	•	•
Window demister (rear)	•	•	•	•
Wipers (front) 2-speed with rain-sensing function	-	•	-	•
Wipers (front) 2-speed with variable intermittent function	•	-	•	-

Seats		Roadster	Roadster GT	RF	RF GT
Seat trim:	Black cloth	•	-	•	-
	Black leather§	-	•	-	•
	Tan leather§	-	0	-	О
	Chroma brown nappa leather§	-	-	-	О
Front seats with:	Heating function	-	•	-	•
	Rake and slide adjustment	•	•	•	•
	Tilt adjustment (driver)	•	•	•	•

Interior		Roadster	Roadster GT	RF	RF GT
Air-conditioning		•	-	•	-
Air-conditioning (climate co	ontrol)	-	•	-	•
Ambient temperature displ	ay	•	•	•	•
Critical function warning lig	hts/chimes	•	•	•	•
Cruise control		•	•	•	•
Cupholders		•	•	•	•
Instrument panel light dimr	mer	•	•	•	•
Interior illumination:	Entry system with delayed fade	•	•	•	•
	Map reading spot lamps	•	•	•	•
	Power window switch	•	•	•	•
Leather-wrapped:	Gear shift knob	•	•	•	•
	Handbrake handle	•	•	•	•
	Steering wheel	•	•	•	•
One touch (down) power wi	indows	•	•	•	•
Puncture repair kit		•	•	•	•
Rear-view mirror with auto	dimming function	-	•	-	•
Tachometer and electronic odometer/ tripmeter		•	•	•	•
Tilt adjustable steering whe	eel	•	•	•	•
Trip computer		•	•	•	•
Vanity mirrors		•	•	•	•

Infotainment	Roadster	Roadster GT	RF	RF GT
7-inch full colour touch screen display (MZD Connect)	•	•	•	•
AM/FM tuner	•	•	•	•
Auxiliary-audio input jack (3.5mm mini-stereo)	•	•	•	•
Bluetooth® hands-free phone and audio capability†	•	•	•	•
Internet radio integration (Pandora <sup>®</sup> Stitcher <sup>™</sup> and Aha <sup>™</sup> )	•	•	•	•
Multi-function commander control	•	•	•	•
Premium Bose® 203 watt amplifier and speakers	-	•	-	•
Radio Data System (RDS) program information	•	•	•	•
Satellite navigation	•	•	•	•
Speakers (6)	•	-	•	-
Speakers (9)	-	•	-	•
Steering wheel-mounted audio controls	•	•	•	•
USB-audio input port (iPod compatible)	•	•	•	•

Safety and Security		Roadster	Roadster GT	RF	RF GT
Adaptive Front-lighting System (AFS)		-	-	-	•
Advanced keyless entry		-	•	-	•
Advanced keyless push-butto	n engine start	•	•	•	•
Airbags SRS:	Front	•	•	•	•
	Side	•	•	•	•
Anti-lock Braking System (AB	S)	•	•	•	•
Blind Spot Monitoring (BSM)		•	•	•	•
Dynamic Stability Control (DS	SC)	•	•	•	•
Electronic Brake-force Distrib	ution (EBD)	•	•	•	•
Emergency Brake Assist (EBA	)	•	•	•	•
Emergency Stop Signal (ESS)		•	•	•	•
Engine immobiliser		•	•	•	•
High mount stop lamp		•	•	•	•
Hill Launch Assist (HLA)		•	•	•	•
Intrusion-minimising brake pe	edal	•	•	•	•
Rear Cross Traffic Alert (RCTA	<b>A</b> )	•	•	•	•
Remote central locking (2 tra	nsmitters)	•	•	•	•
Seat-belt warning		•	•	•	•
Seat-belts 3-point lap-sash		•	•	•	•
Seat-belts (front) with preten	sioners and load-limiters	•	•	•	•
Side impact door beams		•	•	•	•
Traction Control System (TCS	)	•	•	•	•
Tyre Pressure Monitoring Sys	tem (TPMS)	•	•	•	•

ullet = Standard,  $ullet^*$  = Standard (2.0L I4 Petrol only),  $\bigcirc$  = Option, - = Not available

<sup>§</sup> Leather interior includes some Maztex material on selected high impact surfaces.

<sup>†</sup> Please check the compatibility of your Bluetooth® device (particularly your mobile phone) with the specific Mazda vehicle you intend to purchase as not all devices operate correctly. Visit www.mazda.com.au/Bluetooth or consult your Mazda Dealer for further information.

## **ENJOY MAZDA MX-5 WITH CONFIDENCE**

## MAZDA MX-5 COLOUR AND TRIM



## REST ASSURED - YOUR WARRANTY

The quality built into Mazda MX-5 is backed up by a 3-year, unlimited kilometre factory warranty and 6-year panel protection warranty.

## MAINTAIN THAT ZOOM-ZOOM

Your Mazda MX-5 deserves the best in care. Servicing with Mazda Service Select gives your car the advantage of factory trained Service Technicians and advanced computer diagnostic systems. As well as maintaining your Mazda in A1 condition, you'll also be protecting your vehicle's outstanding resale value.

## HELP IS AT HAND MAZDA ROADSIDE ASSISTANCE

Flat batteries, running out of fuel, flat tyres – everyone faces hiccups from time to time. When the unexpected happens, Mazda Roadside Assistance is there to keep you moving. You'll be covered 24 hours a day, 365 days a year, all around Australia. Better still, your Mazda will only be worked on by Mazda-approved technicians. Choose a Standard policy offering everything needed to get going again, or Premium with extras like accommodation, a rental car and vehicle recovery. Either can be purchased across the entire Mazda range. (Terms and conditions apply.)



## **BODY COLOURS**









Crystal White Pearl Mica ■

Soul Red Metallic<sup>#</sup>■

Jet Black Mica

Meteor Grey Mica (soft-top only)

Machine Grey Metallic<sup>#</sup>■ (RF only)



Blue Reflex Mica

Ceramic Metallic ■

### INTERIOR TRIMS











Black cloth (Roadster)

Black cloth

Black leather§ (Roadster GT and RF GT)

Tan leather§ (Roadster GT and RF GT)

Chroma brown nappa leather§ (RF GT)

## # At extra cost

■ Chroma brown nappa leather only available with Crystal White Pearl Mica, Ceramic Metallic, Soul Red Metallic and Machine Grey Metallic exterior colours and black roof.

§ Leather interior includes some Maztex material on selected high impact surfaces.

All care is taken to ensure the accuracy of this brochure and availability of vehicles and features at the time of publication, however, to the extent permitted by law, Mazda Australia Pty Ltd will not be liable for any loss suffered or incurred by a purchaser or prospective purchaser if the content is inaccurate or not up to date, or if it withdraws any vehicles or features referred to in the brochure from the market. Mazda Australia Pty Ltd ABN 78 004 690 804. 211A Wellington Road, Mulgrave, Victoria, 3170. iPod is a trademark of Apple Inc., registered in the U.S. and other countries. Due to the nature of the printing process, colours may vary from those shown in this brochure. Ask your Dealer to show you a product sample.



Mazda GENUINE ACCESSORIES

MX-5





## MAKE YOUR MAZDA EVEN MORE REWARDING

The Mazda MX-5 is Zoom-Zoom in its purest form, delivering an all-sensory thrill that's unique to the roadster driving experience. With the addition of Mazda Genuine Accessories, your MX-5 is even more captivating, and you protect its value. Styled to complement the existing design of the vehicle, they demonstrate exceptional quality, fit and safety, all backed by a Genuine Mazda Warranty. Mazda Genuine Accessories give you even more Zoom-Zoom.

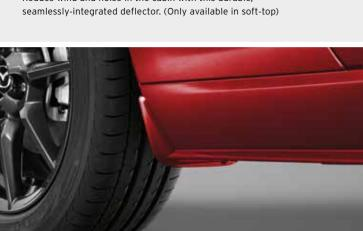


FRONT PARKING SENSORS

Audio alerts warn you of obstructions at the front of your car whilst parking.



WIND BLOCKER
Reduce wind and noise in the cabin with this durable,
seamlessly-integrated deflector. (Only available in soft-top



FRONT MUD GUARDS Keeps bodywork free of dirt and road grime.



REAR PARKING SENSORS

Park your MX-5 with ease. A warning tone helps prevent rear bumper damage by alerting you to obstacles.




STRUT TOWER BAR

Creates a solid brace between the two strut towers for the ultimate driving experience.



REAR MUD GUARDS
Stop mud and road grime collecting on the rear end of your car.





FLOOR MATS

Protect your carpet with these high-quality, tailor-made branded floor mats. Fastening systems enhance safety.



SCUFF PLATES
Guard your vehicle's doorsills from scratches and scuffs with this stylish protective plate.

## KUROI SPORTS PACK

Give your MX-5 an even sportier edge with the Kuroi Sports Pack. Combined with the top down and the open road, these Genuine Accessories further enhance the ultimate driving experience. (Items sold individually)

## FEATURED HERE

Air deflector

Front under spoiler

Protection film

Rear lip spoiler

Rear under spoiler

Side under spoiler

16-inch black alloy wheels (soft-top only)







### CARGO TRAY

A non-slip, custom-fitted tray to shield the cargo surface from liquids, dirt and scratches.



#### 17-INCH BLACK ALLOY WHEELS

Make a bold statement with these premium and stylish black alloy wheels.



#### SCREEN INTEGRATED PARKING CAMERA

Visually assists with reversing by displaying rear camera image on the MZD Connect screen when reverse is selected.



## SCREEN INTEGRATED PARKING SENSORS

Adds a visual element to the audible front and rear parking sensors, with graphic guides appearing on the MZD Connect screen for added confidence.



### MAZDA HIGH SPECIFICATION ALARM

For added security and peace of mind, this alarm includes auto arm/disarm, battery back-up siren, door, hot-wire, bonnet and impact protection. Microwave sensors help protect your vehicles interior with the roof up or down.

### ALSO AVAILABLE

Alloy brake pedal (AT only)

Audio retractable Lightning cable

Audio retractable Micro USB cable

Black wheel lock set

Chrome wheel lock set

Mazda retractable audio cable (3.5mm male-to-male)

17-inch black alloy wheels

## SEE THE FULL RANGE OF MAZDA GENUINE ACCESSORIES AT MAZDA.COM.AU

\*Compatible with vehicles fitted with MZD Connect screen only.

All care is taken to ensure the accuracy of this brochure and availability of items at the time of publication, however, to the extent permitted by law, Mazda Australia Pty Ltd will not be liable for any loss suffered or incurred by a purchaser or prospective purchaser if the content is inaccurate or not up to date, or if it withdraws any products in the brochure from the market. Specifications, features and availability may vary from State to State and may change without notice. Please refer to mazda.com.au or consult your Mazda Dealer prior to placing an order to ascertain current information on availability, specifications, features and prices. Mazda Australia Pty Ltd ABN 78 004 690 804, 211A Wellington Road, Mulgrave, Victoria 3170. All Mazda Genuine Accessories fitted at the point of sale of a new Mazda passenger vehicle are covered under the Mazda 3-year/unlimited kilometre warranty. Mazda Genuine Accessories fitted at the sale of a new Mazda vehicle are covered by the Mazda 2-year or 40,000 kilometre warranty (whichever should occur first). Published December 2016. MAZ12939 126.007