

5 YEAR UNLIMITED KM WARRANTY

HONDA

TURN HEADS AS YOU TURN CORNERS.

It's true you can't judge a book by its cover. But a sophisticated exterior can invite you to explore just a little further. The Civic Hatch is designed to do just that.

Up front, the sporty piano black grille attracts the eye and makes a striking first impression. Stylish LED Daytime Running Lights gleam with confidence. And when you step up to the RS you'll enjoy a set of striking 18" alloy wheels. Hard to miss, they're a brilliant teaser of all the exciting features to come.



RS shown in Phoenix Orange Pearlescent, *18" alloy wheels available on RS only. ~LED Headlights available on RS and VTi-LX.

2



LED Headlights[~] & Daytime Running Lights Piano Black
 Grille



18" Alloy Wheels*

LED Tail Lights








FUEL THE FUN.

No matter where the road takes you, the Civic Hatch features the perfect balance of performance and fuel efficiency for any outing.

The 1.8L i-VTEC engine delivers an impressive 104kW of power, while the 1.5L VTEC Turbo boasts a hair-raising 127kW and an exceptional 6.1 litres per 100km* VTi-L models and above are equipped with Honda Earth Dreams Technology, which maximises performance and efficiency, satisfying both your sense of adventure and responsibility to the world around you.

Both engines come paired with Honda's Continuously Variable Transmission (CVT). Smooth, flexible and stunningly efficient, it delivers a constant wave of power. And it all rests on a light yet rigid chassis with an optimised power to weight ratio, and lower centre of gravity. On the road it gives the Civic Hatch more dynamic handling around corners, so you can maintain complete control wherever you go



~Available on VTi-L and above. *The figures quoted are based on ADR81/02 test results and apply to VTi-L and VTi-LX grades only. RS shown in Phoenix Orange Pearlescent.





SAFETY ABOVE ALL.

The Civic Hatch boasts a range of standard safety features designed to get you where you're going, safe and sound. Electronic Brake-force Distribution, a Traction Control System and Vehicle Stability Assist actively work to keep you in control. While six SRS airbags and side impact protection are always standing by, just in case.

If you want to experience next level driving confidence and convenience, step up to Honda Sensing^{*}. Our intelligent suite of driver assist technologies are designed to help improve your situational awareness, and, in some cases, intervene to help avoid a collision or lessen its severity. So you'll have more peace of mind while you're on the move.

Honda SENSING

Honda Sensing[^] can support and enhance your driving senses to help keep you safer on the road.



FORWARD COLLISION WARNING

Alerts you when it detects the possibility of your vehicle colliding with the vehicle in front of yours.



LANE DEPARTURE WARNING FUNCTION

When the vehicle enters the warning area, the LKAS alerts you with slight steering wheel vibration as well as a warning display.



LANE KEEPING ASSIST SYSTEM (LKAS)

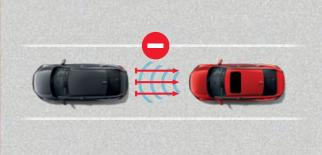
Provides steering input to help keep the vehicle in the middle of a detected lane and provides audible and visual alerts if the vehicle is detected drifting out of its lane.

*Honda Sensing available on VTi-L and above



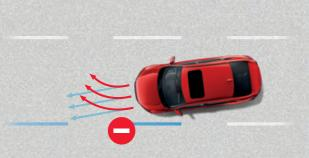
These intelligent technologies may improve your situational awareness, and, in some cases, intervene to help avoid a collision or lessen its severity.





COLLISION MITIGATION BRAKING SYSTEM (CMBS)

Can assist you when there is a possibility of your vehicle colliding with a vehicle or a pedestrian detected in front of yours. The CMBS is designed to alert you when a potential collision is determined, as well as to reduce your vehicle speed to help minimise collision severity when a collision is deemed unavoidable.



ROAD DEPARTURE MITIGATION SYSTEM

Alerts and helps to assist you when the system detects a possibility of your vehicle unintentionally crossing over detected lane markings.



Helps maintain a constant vehicle speed and a set following-interval behind a vehicle detected ahead of yours, without you having to keep your foot on the brake or the accelerator. When ACC slows your vehicle by applying the brakes, your vehicle's brake lights will illuminate.

^NHonda Sensing technologies are driver-assist technologies and should not be used in place of safe driving practices. Drivers should continue to monitor the road at all times. The accuracy and operation of Honda Sensing technologies may vary based on weather, speed, traffic, road conditions, markings and other factors. Civic Sedan shown for illustrative purposes. Honda Sensing is available on VTi-L and above.

SELECT YOUR MODEL



VTi

The VTi comes standard with:

- 1.8 litre SOHC i-VTEC 4-cylinder engine
- 104kW @ 6500rpm and 174Nm @ 4300rpm
- Fuel consumption 6.4L/100km*
- Continuously Variable Transmission (CVT) - Electric parking brake with automatic brake hold
- 16-inch steel wheels
- Electrically adjustable door mirrors
- Halogen projector beam headlights with auto off timer
- LED Daytime Running Lights (DRLs)
- Tail lights with integrated LED light bars
- 2-speed and intermittent front wipers
- Rear wipers
- Piano black grille and B and C pillars
- Black fabric seat trim
- Cargo restraint hooks
- Shark fin antenna
- Body coloured tailgate spoiler
- Piano black rear spoiler
- Black fabric roof lining
- Cruise control
- Eco Assist system (speedometer display)
- ECON Mode
- Climate control
- Power windows with auto up/down function (driver and front passenger)
- 60.40 split fold rear seats

- 8-speaker audio

- LCD Driver Information Interface with colour display - Advanced Display Audio (7" colour touchscreen) including:
- AM/FM radio
- Bluetooth® phone and audio connectivity°
- USB connectivity
- Apple CarPlav®
- Android Auto^{™‡} with Google Assistant
- Multi-angle reversing camera with dynamic guidelines
- Anti-lock Braking System (ABS)
- Electronic Brake-force Distribution (EBD)
- Emergency Stop Signal (ESS)
- Hill Start Assist (HSA)
- SRS airbags: dual front, side and full-length curtain
- Tyre Deflation Warning System (DWS)
- Traction Control System (TCS)
- Agile Handling Assist System (AHAS) - Vehicle Stability Assist (VSA)
- Security alarm system

10

- Sunvisor vanity mirror (driver and front passenger) - Centre fold down armrest with 2 cup holders (rear seats)



VTi-S Additional features over the VTi:

- 16-inch alloy wheels - Door mirrors with integrated LED indicators - 2-speed and variable intermittent front wipers - Smart keyless entry with push button start - Automatic Walk-Away Door Locking - Front halogen fog lights - Black fabric seat trim with chequered accent - Leather-wrapped steering wheel - LaneWatch - Front parking sensors - Rear parking sensors
- Privacy glass (rear and rear passenger)



RS

Additional features over the VTi-L:

- 18-inch alloy sports wheels - Fuel consumption 6.4L/100km* - Front LED fog lights Central twin exhaust - Red ambient interior lighting - LED headlights with auto-levelling - 2-speed and auto rain-sensing front wipers - Leather wrapped steering wheel with red stitching - Black leather-appointed[†] seat trim with red stitching
- Heated front seats
- Drilled alloy sports pedals
- 452-watt premium audio system with 12 speakers, including subwoofer
- 8-way adjustable electric driver seat
- Dual zone climate control
- Digital Audio Broadcast Radio (DAB)°
- Steering wheel-mounted paddle shifters



VTi-L

- Additional features over the VTi-S: - Honda Sensing suite of driver-assist technologies: - Adaptive Cruise Control (ACC) with Low-Speed Follow (LSF) - Forward Collision Warning (FCW) - Collision Mitigation Braking System (CMBS) - Lane Departure Warning (LDW) - Lane Keeping Assist System (LKAS) - Road Departure Mitigation System (RDMS) - High Beam Support System
- 1.5 litre DOHC VTEC turbo engine
- 127kW @ 5500rpm and 220Nm @ 1700-5500rpm
- Fuel consumption 6.1L/100km*
 - 17-inch alloy wheels - Automatic dusk-sensing headlights
 - Sunvisor with illuminated vanity mirror (driver & front passenger) - Electrically retractable door mirror



VTi-LX

Additional features over the VTi-L: - Front LED fog lights - LED headlights with auto-levelling - Electric sunroof - Auto-dimming rear view mirror - Power windows with auto up/down function (driver and all passengers) - Leather-wrapped gear shift knob - Black leather-appointed[†] seat trim - Heated front seats - Dual zone climate control - 452-watt premium audio system with 12 speakers, including subwoofer - Satellite navigation with SUNA~ live traffic updates - 8-way adjustable electric driver seat - Digital Audio Broadcast Radio (DAB)° - Paddle shifters - 2-speed and auto rain-sensing front wipers

COLOURS

TRIMS





Ignite Red Metallic#





Brilliant Sporty Blue Metallic#



Black leather-appointed[†] seat trim with red stitching – RS



Lunar Silver Metallic#

Modern Steel Metallic#



Platinum White Pearlescent#



*Fuel consumption figures quoted are based on ADR81/02 combined test results. *Requires compatible device. The Bluetooth word mark is owned by Bluetooth SIG, Inc. and use of such mark by Honda is under licence. *Apple CarPlay is a trademark of Apple Inc. Apple CarPlay works with iPhone 5 models and above running iOS 7.1 or higher. +Google, Android and Android Auto are trademarks of Google LLC. To use Android Auto on your car display, you'll need an Android phone running Android 5.0 or higher, an active data plan, and the Android Auto app. °Digital radio station coverage dependent on vehicle location. *Leather-appointed seat trim means some parts of the seats may contain non-leather material. "SUNA is a registered trademark of Intelematics Pty. Ltd. Coverage includes Melbourne, Sydney, Brisbane, Gold Coast, Adelaide, Perth and Canberra metropolitan areas. Refer to sunatraffic.com.au for full details. #Metallic/Pearlescent paint additional cost. ±Only available on VTi. ^Not available on VTi. ZOnly available on RS.

Taffeta White (Flat)*



Black leather-appointed[†] seat trim with chequered accent-VTi-LX





Crystal Black Pearlescent^{#^}









WHEELS



16" steel wheels – VTi



16" alloy wheels - VTi-S



17" allov wheels – VTi-L



18" alloy sports wheels - RS



17" alloy wheels - VTi-LX

CIVIC HATCH SPECIFICATIONS

POWERTRAIN		VTi	VTi-S	VTi-L	RS	VTi-LX
Frainatura		SOHC i-VTEC	SOHC i-VTEC	DOHC VTEC Turbo	DOHC VTEC Turbo	DOHC VTEC Tur
Engine type Engine capacity		In line 4-cylinder 1.8L-1799cc	In line 4-cylinder 1.8L-1799cc	In line 4-cylinder 1.5L-1498cc	In line 4-cylinder 1.5L-1498cc	In line 4-cylind 1.5L-1498cc
Compression ratio		10.6	10.6	10.6	10.6	10.6
Bore x Stroke (mm) Fuel type (minimum recommended):	Unleaded (91 RON)	81 x 87.3	81 x 87.3	73 x 89.5	73 x 89.5	73 x 89.5
Fuel supply system:	Honda Programmed Fuel Injection	۰	•	-	-	-
Drive By Wire throttle (DBW)	Direct Injection	-	-	•	•	•
TRANSMISSION						
Continuously Variable Transmission (CVT):		۰	•	٠	٠	
	with steering wheel-mounted paddle shifters		_		•	•
PERFORMANCE AND FUEL ECONOMY Maximum power (kW @ rpm)		104@6500	104@6500	127 @ 5500	127 @ 5500	127 @ 5500
Maximum torque (Nm @ rpm)		174@4300	174@4300	220@1700-5500	220@1700-5500	220@1700-55
Fuel consumption (litres/100km)*:	combined urban	6.4	6.4	<u>6.1</u> 8.1	6.4	6.1
	extra urban	5.1	5.1	4.9	5.2	4.9
CO2 emissions (g/km) Emission standard		150 ADR 79/04 (Euro 5)	150 ADR 79/04 (Euro 5)	142 ADR 79/04 (Euro 5)	148 ADR 79/04 (Euro 5)	142 ADR 79/04 (Eur
CHASSIS			101110/01(20100)	7,51176761 (201667	71011707011201007	101170/01(201
Suspension type:	MacPherson strut (front)	•	0	0	٠	•
Dual Pinion Motion Adaptive Electric Power St	Multi-link (rear) eering (MAEPS)	•	•	•	•	•
Brakes:	ventilated disc (front)	•	•	٠	•	•
	solid disc (rear)	•	•	•	•	•
EXTERIOR Antenna type:	shark fin	•	•	•	•	•
Door handles:	body coloured	•	•	•	•	•
Door mirrors:	body coloured	•	•	•	•	•
	electrically adjustable electrically retractable		-	•	•	•
	integrated LED indicators	-	•	0	٠	•
Grille: Tailgate spoiler:	piano black body coloured	•	•	•	•	•
Side skirts and front and rear under spoiler:	piano black		_	-	•	-
Rear spoiler: B & C pillar finish:	piano black piano black	•	•	•	•	•
Exhaust:	single	•	•	-	_	-
	twin	-	-	٠	-	•
One touch tilt and openable electric sunroof	central twin				•	•
Rear window demister		۰	•	0	۰	٠
Wipers (front):	2 speed and intermittent 2 speed and variable intermittent	•	•	•		-
	2 speed and variable interinitient	-	_	-	۰	•
Wiper (rear)		•	•	•	•	٠
EXTERIOR LIGHTS Front fog lights:	halogen		•	•		
noncrog lights.	LED			_	٠	•
Headlight type:	halogen projector LED	۰	•	۰	-	-
Headlights with:	LED LED Daytime Running Lights (DRLs)	•	•	•	•	•
5	auto off coming home/leaving home function	•	٠	٠	٠	•
	auto on/off dusk sensing auto-levelling			•	•	•
Tail lights:	integrated LED light bars		٠	٠	•	•
DRIVERAIDS						
		٠	٠	Adaptive Cruise Control	Adaptive Cruise Control	Adaptive Cruise Contr
Cruise control and adjustable speed limiter Eco Assist and ECON Mode		•	٠	•	•	٠
Cruise control and adjustable speed limiter		۰	•	•	•	
Cruise control and adjustable speed limiter Eco Assist and ECON Mode	y: odometer trip meter (A/B) instant and average fuel economy		•	•		•
Cruise control and adjustable speed limiter Eco Assist and ECON Mode	trip meter (A/B) instant and average fuel economy range	• • •	• • •	• • •	• • •	• • • •
Cruise control and adjustable speed limiter Eco Assist and ECON Mode	trip meter (A/B) instant and average fuel economy range average speed	• •	0 0	• • •	0 0 0	• • •
Cruise control and adjustable speed limiter Eco Assist and ECON Mode	trip meter (A/B) instant and average fuel economy range average speed elapsed time outside temperature display	• • • • • •	• • • • •	0 0 0 0 0 0 0	0 0 0 0 0	• • • • • • • •
Cruise control and adjustable speed limiter Eco Assist and ECON Mode	trip meter (A/B) instant and average fuel economy range average speed elapsed time outside temperature display phone	¢ ¢ ¢ ¢	• • • •	0 0 0 0 0 0	• • • •	0 0 0 0 0
Cruise control and adjustable speed limiter Eco Assist and ECON Mode Driver Information Interface with colour displa	trip meter (A/B) instant and average fuel economy range average speed elapsed time outside temperature display	• • • • • • • • • • • • • • • • • • •	• • • • • • • • • • • • • • • • • • •	6 6 7 7 7 7 7 7 7 7 7 7 7 7 7	• • • • • • • • • • • • • • • • • • •	¢
Cruise control and adjustable speed limiter Eco Assist and ECON Mode Driver Information Interface with colour displa Steering wheel-mounted controls	trip meter (A/B) instant and average fuel economy range average speed elapsed time outside temperature display phone radio	• • • • • • • • •	0 0 0 0 0 0 0 0 0 0	0 0 0 0 0 0 0 0 0 0 0	0 0 0 0 0 0 0 0 0	6 6 6 6 6 6 6
Cruise control and adjustable speed limiter Eco Assist and ECON Mode Driver Information Interface with colour displa Steering wheel-mounted controls COMFORT AND CONVENIENCE	trip meter (A/B) instant and average fuel economy range average speed elapsed time outside temperature display phone radio turn-by-turn navigation	• • • • • • • • • • • •	• • • • • • • • • • • • • • • • • • •	6 6 7 7 7 7 7 7 7 7 7 7 7 7 7	• • • • • • • • • • • • • • • • • • •	¢
Cruise control and adjustable speed limiter Eco Assist and ECON Mode Driver Information Interface with colour displa Steering wheel-mounted controls COMFORT AND CONVENIENCE Accessory power outlet (12v):	trip meter (A/B) instant and average fuel economy range average speed elapsed time outside temperature display phone radio turn-by-turn navigation front single-zone climate control	• • • • • • • • • • • • • • • • • • •	• • • • • • • • • • • • • • • • • • •	0 0 0 0 0 0 0 0 0 0 0 0 0 0 0 0 0 0 0	• • • • • • • • • • • • • • • •	• • • • • • • • • • • • • • • • • • •
Cruise control and adjustable speed limiter Eco Assist and ECON Mode Driver Information Interface with colour displa Steering wheel-mounted controls COMFORT AND CONVENIENCE Accessory power outlet (12v): Air conditioning:	trip meter (A/B) instant and average fuel economy range average speed elapsed time outside temperature display phone radio turn-by-turn navigation front single-zone climate control dual-zone climate control	• • • • • • • • • • • • • • • • • • •		0 0	• • • • • • • • • • • • • • •	• • • • • • • • • • • • • • • • • • •
Cruise control and adjustable speed limiter Eco Assist and ECON Mode Driver Information Interface with colour displa Steering wheel-mounted controls COMFORT AND CONVENIENCE Accessory power outlet (12v): Air conditioning: Electric parking brake with automatic brake ho Front console (with 2 cup holders)	trip meter (A/B) instant and average fuel economy range average speed elapsed time outside temperature display phone radio turn-by-turn navigation front single-zone climate control dual-zone climate control Id function	* * * * * * * * * * * * * * * * * * *			0 0	• • • • • • • • • • • • • • • • • • •
Cruise control and adjustable speed limiter Eco Assist and ECON Mode Driver Information Interface with colour displa Steering wheel-mounted controls COMFORT AND CONVENIENCE Accessory power outlet (12v): Air conditioning: Electric parking brake with automatic brake ho Front console (with 2 cup holders)	trip meter (A/B) instant and average fuel economy range average speed elapsed time outside temperature display phone radio turn-by-turn navigation front single-zone climate control dual-zone climate control Id function map lights	* * * * * * * * * * * * * * * * * * *	• • • • • • • • • • • • • • • • • • •		• •	• • • • • • • • • • • • • • • • • • •
Cruise control and adjustable speed limiter Eco Assist and ECON Mode Driver Information Interface with colour displa Steering wheel-mounted controls COMFORT AND CONVENIENCE Accessory power outlet (12v): Air conditioning: Electric parking brake with automatic brake ho Front console (with 2 cup holders)	trip meter (A/B) instant and average fuel economy range average speed elapsed time outside temperature display phone radio turn-by-turn navigation front single-zone climate control dual-zone climate control Id function	* * * * * * * * * * * * * * * * * * *			0 0	• • • • • • • • • • • • • • • • • • •
Cruise control and adjustable speed limiter Eco Assist and ECON Mode Driver Information Interface with colour displa	trip meter (A/B) instant and average fuel economy range average speed elapsed time outside temperature display phone radio turn-by-turn navigation front single-zone climate control dual-zone climate control Id function map lights interior light cargo area light auto up/down function (driver and front passenger)	* * * * * * * * * * * * * * * * * * *			0 0	
Cruise control and adjustable speed limiter Eco Assist and ECON Mode Driver Information Interface with colour displa Steering wheel-mounted controls COMFORT AND CONVENIENCE Accessory power outlet (12v): Air conditioning: Electric parking brake with automatic brake ho Front console (with 2 cup holders) Interior lighting: Power windows with:	trip meter (A/B) instant and average fuel economy range average speed elapsed time outside temperature display phone radio turn-by-turn navigation front single-zone climate control dual-zone climate control Id function map lights interior light cargo area light auto up/down function (driver and front passenger) auto up/down function (driver and all passengers)	• • • • • • • • • • • • • • • • • • •			0 0	0 0 0 0 0 0 0 0 0 0 0 0 0 0 0 0 0 0 0
Cruise control and adjustable speed limiter Eco Assist and ECON Mode Driver Information Interface with colour displa Steering wheel-mounted controls COMFORT AND CONVENIENCE Accessory power outlet (12v): Air conditioning: Electric parking brake with automatic brake ho Front console (with 2 cup holders) Interior lighting: Power windows with: Privacy glass:	trip meter (A/B) instant and average fuel economy range average speed elapsed time outside temperature display phone radio turn-by-turn navigation front single-zone climate control dual-zone climate control dual-zone climate control Id function map lights interior light cargo area light auto up/down function (driver and front passenger) auto up/down function (driver and all passengers) rear passenger area day/night	• • • • • • • • • • • • • • • • • • •			0 0	
Cruise control and adjustable speed limiter Eco Assist and ECON Mode Driver Information Interface with colour displa Steering wheel-mounted controls COMFORT AND CONVENIENCE Accessory power outlet (12v): Air conditioning: Electric parking brake with automatic brake ho Front console (with 2 cup holders) Interior lighting: Power windows with: Privacy glass: Rear view mirror:	trip meter (A/B) instant and average fuel economy range average speed elapsed time outside temperature display phone radio turn-by-turn navigation front single-zone climate control dual-zone climate control dual-zone climate control Id function map lights interior light cargo area light auto up/down function (driver and front passenger) auto up/down function (driver and all passengers) rear passenger area				0 0	
Cruise control and adjustable speed limiter Eco Assist and ECON Mode Driver Information Interface with colour displa Steering wheel-mounted controls COMFORT AND CONVENIENCE Accessory power outlet (12v): Air conditioning: Electric parking brake with automatic brake ho Front console (with 2 cup holders) Interior lighting: Power windows with: Privacy glass: Rear view mirror: Rear seat armrest with two cup holders	trip meter (A/B) instant and average fuel economy range average speed elapsed time outside temperature display phone radio turn-by-turn navigation front single-zone climate control dual-zone climate control dual-zone climate control Id function map lights interior light cargo area light auto up/down function (driver and front passenger) auto up/down function (driver and all passengers) rear passenger area day/night	• • • • • • • • • • • • • • • • • • •			0 0	
Cruise control and adjustable speed limiter Eco Assist and ECON Mode Driver Information Interface with colour displa Steering wheel-mounted controls COMFORT AND CONVENIENCE Accessory power outlet (12v): Air conditioning: Electric parking brake with automatic brake ho Front console (with 2 cup holders) Interior lighting:	trip meter (A/B) instant and average fuel economy range average speed elapsed time outside temperature display phone radio turn-by-turn navigation front single-zone climate control dual-zone climate control dual-zone climate control idd function map lights interior light cargo area light auto up/down function (driver and front passenger) auto up/down function (driver and all passengers) rea passenger area day/night auto-dimming driver and front passenger	 <			0 0	
Cruise control and adjustable speed limiter Eco Assist and ECON Mode Driver Information Interface with colour displa Steering wheel-mounted controls COMFORT AND CONVENIENCE Accessory power outlet (12v): Air conditioning: Electric parking brake with automatic brake ho Front console (with 2 cup holders) Interior lighting: Power windows with: Privacy glass: Rear view mirror: Rear seat armrest with two cup holders Smart keyless entry and push button start Sunvisor vanity mirror:	trip meter (A/B) instant and average fuel economy range average speed elapsed time outside temperature display phone radio turn-by-turn navigation front single-zone climate control dual-zone climate control Id function map lights interior light cargo area light auto up/down function (driver and front passenger) auto up/down function (driver and all passengers) rear passenger area day/night auto-dimming				0 0	
Cruise control and adjustable speed limiter Eco Assist and ECON Mode Driver Information Interface with colour displa Steering wheel-mounted controls COMFORT AND CONVENIENCE Accessory power outlet (12v): Air conditioning: Electric parking brake with automatic brake ho Front console (with 2 cup holders) Interior lighting: Power windows with: Privacy glass: Rear view mirror: Rear seat armrest with two cup holders Smart keyless entry and push button start Sunvisor vanity mirror: Filt and telescopic steering column	trip meter (A/B) instant and average fuel economy range average speed elapsed time outside temperature display phone radio turn-by-turn navigation front single-zone climate control dual-zone climate control dual-zone climate control idd function map lights interior light cargo area light auto up/down function (driver and front passenger) auto up/down function (driver and all passengers) rea passenger area day/night auto-dimming driver and front passenger				0 0 0 0 0 </td <td></td>	
Cruise control and adjustable speed limiter Eco Assist and ECON Mode Driver Information Interface with colour displa Steering wheel-mounted controls COMFORT AND CONVENIENCE Accessory power outlet (12v): Air conditioning: Electric parking brake with automatic brake ho Front console (with 2 cup holders) Interior lighting: Power windows with: Privacy glass: Rear view mirror: Rear seat armrest with two cup holders Smart keyless entry and push button start Sunvisor vanity mirror: Tilt and telescopic steering column SEATING AND INTERIOR 50/40 split fold rear seats	trip meter (A/B) instant and average fuel economy range average speed elapsed time outside temperature display phone radio turn-by-turn navigation front single-zone climate control dual-zone climate control dual-zone climate control Id function map lights interior light cargo area light auto up/down function (driver and front passenger) auto up/down function (driver and all passengers) rear passenger area day/night auto-dimming driver and front passenger illuminated			 • •<	0 0 0	
Cruise control and adjustable speed limiter Eco Assist and ECON Mode Driver Information Interface with colour displa Steering wheel-mounted controls COMFORT AND CONVENIENCE Accessory power outlet (12v): Air conditioning: Electric parking brake with automatic brake ho Front console (with 2 cup holders) Interior lighting: Power windows with: Privacy glass: Rear view mirror: Rear seat armrest with two cup holders Smart keyless entry and push button start Survisor vanity mirror: Tilt and telescopic steering column SEATING AND INTERIOR	trip meter (A/B) instant and average fuel economy range average speed elapsed time outside temperature display phone radio turn-by-turn navigation front single-zone climate control dual-zone climate control dual-zone climate control idd function map lights interior light cargo area light auto up/down function (driver and front passenger) auto up/down function (driver and all passengers) rear passenger area day/night auto-dimming driver and front passenger illuminated manual height adjustment					
Cruise control and adjustable speed limiter Eco Assist and ECON Mode Driver Information Interface with colour displa Steering wheel-mounted controls COMFORT AND CONVENIENCE Accessory power outlet (12v): Air conditioning: Electric parking brake with automatic brake ho Front console (with 2 cup holders) Interior lighting: Power windows with: Privacy glass: Rear view mirror: Rear seat armrest with two cup holders Smart keyless entry and push button start Sunvisor vanity mirror: Tilt and telescopic steering column SEATING AND INTERIOR 50/40 split fold rear seats	trip meter (A/B) instant and average fuel economy range average speed elapsed time outside temperature display phone radio turn-by-turn navigation front single-zone climate control dual-zone climate control dual-zone climate control Id function map lights interior light cargo area light auto up/down function (driver and front passenger) auto up/down function (driver and all passengers) rear passenger area day/night auto-dimming driver and front passenger illuminated			 • •<	0 0	

CIVIC HATCH SPECIFICATIONS

DESCRIPTION eated front seats		VTi	VTi-S	VTi-L	RS	VTi-L>
eather-wrapped gear shift knob		-	-	-	_	•
eather-wrapped steering wheel		-	۰	۰	۰	٠
rilled alloy sports pedals		-	-	-	٠	-
TORAGE						
everage holders (x8)		٠	•	•	•	•
unvisor ticket holder (driver side)		۰	۰	•	۰	٠
onneau cover		•	•	•	•	•
etractable cargo cover		•	•	•	•	
IULTIMEDIA						
dvanced Display Audio (7-inch colour touchscre	AM/FM radio	•	٠	•	•	•
	Bluetooth [®] connectivity with audio streaming [°]	•	•	•		
	Digital radio (DAB+)^	_	_	_	•	
	Apple CarPlay® with Siri® Eyes Free mode‡	•	•	•	•	•
	Android Auto ^{≠™} with Google Assistant	٠	•	•	•	•
	Garmin® satellite navigation~	_	_	_	_	•
SB port (x2)	(with SUNA≠ live traffic updates)	•	٠	•	•	•
DMI port		•	•	•	•	•
peakers:	160W sound system (4 speakers and 4 tweeters)	•	•	•	_	
peakers.	452W premium sound system (12 speakers inc. subwoofer)		_		•	•
peed-sensitive Volume Compensation (SVC)		٠	•	•	•	•
CTIVE SAFETY onda Sensing [†] :	Forward Collision Warning (FCW)	_	_	•	•	•
and adding .	Collision Mitigation Braking System (CMBS)			•	•	•
	Lane Departure Warning (LDW)	_		•	•	•
	Lane Keeping Assist System (LKAS)	_	_	٠	٠	•
	Road Departure Mitigation System (RDM)	-	-	٠	۰	•
	Adaptive Cruise Control (ACC) with Low-Speed Follow (LSF)	-	-	٠	٠	٠
	High Beam Support System (HBSS)	-	-	•	•	٠
gile Handling Assist System (AHAS)		•	۰	•	•	۰
aneWatch		-	•	•	•	•
traight Driving Steering Assist ehicle Stability Assist (VSA)		•	•	•	•	•
action Control System (TCS)		•	•	•	•	•
nti-lock Braking System (ABS)		•	•	•	•	
ectronic Brake-force Distribution (EBD)		•	•	•	•	•
rake Assist System (BA)		•	•	•	•	•
mergency Stop Signal (ESS)		•	•	•	•	•
ill Start Assist (HSA)		•	•	•	•	•
re Deflation Warning System (DWS)		•	•	•	•	•
ASSIVE SAFETY						
RS airbags:	front (x2)	•		•	•	•
0	side (x2)	٠	•	•	•	•
	full-length curtain (x2)	•		•	•	•
hild restraint anchorages:	ISOFIX (x2)		0	•	•	•
	child anchorage point (x3)	•	•	•	•	•
hild proof rear door locks			0	•	•	•
ead restraints (x5)		•	•	•	•	•
eatbelts:	Emergency Locking Retractors (ELR) – all seats	•	•	•	•	•
eatbelt reminder:	Automatic Locking Retractors (ALR) – rear driver and all passengers	•	•	•	•	•
ide impact protection	unver and an passengers	•	•	•	•	•
/hiplash mitigating front head restraints		•	•	•	•	•
ARKING AIDS arking sensors:	front		•	•	•	•
arking sensors.	front rear	-	•	•	•	
lulti-angle reversing camera (3 modes):	dynamic or fixed guidelines	•	•	•	•	•
utomatic walk-away door locking			•	•	•	•
ngine immobiliser		•	•	•	•	•
ecurity alarm system		•		•	•	•
IMENSIONS, WEIGHTS AND CAPACITIES						
verall length (mm)		4515	4515	4515	4515	4515
verall width (mm)		1799	1799	1799	1799	1799
verall height (mm)		1421	1421	1421	1421	1421
/heelbase (mm)		2700	2700	2700	2700	2700
ront track (mm)		1547	1547	1547	1537	1547
ear track (mm)		1575	1575	1575	1566	1575
round clearance – unladen (mm)		142.6	142.6	142	142	142
linimum turning radius at wheel centre (m)		5.33	5.33	5.33	5.52	5.33
Jel tank capacity (L)		47	47	47	47	47
erb weight (kg)	trailer with brokes (kg)	1262	1261	1322 800	1354	1347 800
Towing capacity:	trailer with brakes (kg) trailer without brakes (kg)	800 500	800	500		500
	ball down force (kg)	50	500	500		50
oot capacity (litres in VDA standard):	rear seat up	414	414	414	340	414
eating capacity	.00.000t up	5	5	5	5	5
		<u> </u>	~	Ŭ	-	
/HEELS AND TYRES /heel type:	steel	•			_	_
nicer type.	alloy	-	•	•	•	•
	0.101	•	•	•	•	•
nace saver snare wheel		215/55 R16	215/55 R16	215/50 R17	235/40Z R18	215/50 R1
pace saver spare wheel /re size				=		
pace saver spare wheel yre size /heel size		16"	16"	17"	18"	17"
re size /heel size			16"	17"	18"	17
re size	12 months/10,000km or when the engine oil monitor light		16"	17"		•

• Standard feature. - Not available. **#**Accessory option. *The figures quoted are based on ADR81/02 test results. [±]Leather-appointed seat trim means some parts of the seats may contain non-leather material. ^oRequires compatible device. The Bluetooth word mark is owned by The Bluetooth SIG, Inc. and use of such mark by Honda is under licence. ^ADigital radio station coverage dependent on vehicle location. ⁺Apple CarPlay[®], iPhone and Siri are trademarks of Apple Inc. CarPlay and Siri requires iPhone 5 model and above running 105 7.1 or higher. #Google, Android and Android Auto are trademarks of Google LLC. To use Android Auto on your car display, you'l need an Android phone running to or higher. #Google, Android and Sarmin Ltd. or its subsidiaries, registered in the USA and other countries. *SUNA is a registered trademark of Intelematics Pty. Ltd. Coverage includes Melbourne, Sydney, Brisbane, Gold Coast, Adelaide, Perth and Canberra metropolitan areas. Refer to sunatraffic.com.au for full details. ¹Honda Sensing technologies are driver-assist technologies and should not be used in place of safe driving practices. Drivers should continue to monitor the road at all times. The accuracy and operation of Honda Sensing technologies may vary based on weather, speed, traffic, road conditions, markings and other for 1.5L Urbo variants, more required if vehicle is subjected to certain driving conditions. To more information wish thona c.orm.au/driving-conditions ⁼5-year unlimited kilometre warranty available on all vehicles except those used for a Commercial Purpose, where a 5-year/140,000 kilometre (whichever occurs first) warranty is applicable. Accurate as of January 2020.

BOLD. BOLDER.

Accessorise your hatch to suit your style and your everyday with Honda Genuine Accessories. Each one is crafted to keep your Civic Hatch looking and performing its best, so you can get more joy out of every kilometre.



ACCESSORIES AVAILABLE

KEY:

- 1. Tow bar kit⁺ 2. 17" Alloy Wheel Red Stripe*
- 3. Cargo Organiser Box
- 4. Deluxe Tailored Mat Set RS





*Not available on RS. *When applied to VTi and VTi-S 17* alloy wheels require upsize types (sold separately). #40kg capacity; in the interest of aerodynamics, Honda recommends that the Roof Rack Set be removed when not in use. ^Front illuminated. °Standard on VTi-LX. *Must be purchased with roof racks. See your Honda Dealer for advice regarding Honda Genuine Accessories. Pictured accessories are all sold separately. Props are for illustration purposes only and do not come standard with the vehicle. All Honda Genuine Accessories installed at the time of retail sale of a new motor vehicle are covered by Honda's 5-year Warranty. If installed after retails ale, they are covered for the remainder of the warranty or a minimum of 12 months – whichever is greater – provided that the coverage is fitted whet the exist is for which is presided to Australia Australia Australia Devices and a set of a set of the s the accessory is fitted only to the vehicle for which it was intended by Honda Australia Pty Ltd.

- 5. Sports Pedal Set
- 6. Roof Racks[‡]
- 7. Illuminated Door Sill Garnish Set[^]
- 8. Door Lining Illumination Set

OTHER ACCESSORIES INCLUDE:

- Rear Window Shades
- Luggage Area Protector Tray
- Rear Bumper & Bootlip Protector
- Auto Dimming Rear View Mirror°
- Ski Roof Attachment[±]





CIVIC HATCH











ACN 004 759 611 ABN 66 004 759 611 95 Sharps Road, Tullamarine, Victoria, 3043 1800 804 954 honda.com.au/cars Honda Australia Pty. Ltd.

f facebook.com/HondaAustralia 📓 youtube.com/HondaAustralia 🔘 instagram.com/HondaAustralia



Every Honda vehicle purchased helps raise money for The Honda Foundation, who've contributed over \$11 million back into the Australian community to date. Visit thehondafoundation.com.au



The specifications and major features listed herein apply to 20YM Civic Hatch models and are accurate as at the date of printing (September 2020). 20YM vehicles expected to be available at Honda Dealers from January 2020; you can check with your Honda Dealer to confirm availability. However, Honda Australia Pty. Ltd. reserves the right to change or modify specifications and major features at any time without prior notice. Due to ordering, shipping and freight factors, some colour, model, option and accessory availabilities may vary from time to time. Check with your Honda Dealer for current information. Only Honda Genuine Accessories are made to fit Honda vehicles. The fuel consumption figures quoted in this brochure are based on ADR81/02 test results. You may experience different results depending on driving conditions and the condition of the vehicle. 5-year unlimited kilometre warranty available on all vehicles except those used for commercial purposes, where a 5-year/140,000 kilometre (whichever occurs first) warranty is applicable. Please visit honda.com.au/warranty for full terms and conditions. Honda warranties apply where due care is exercised by the owner and the vehicle is maintained in accordance with the vehicle's owner's manual. Please refer to Honda's warranty documentation for exclusions and conditions. Honda Australia Pty. Ltd. recommends careful examination of all official Honda warranty documentation before purchasing. This brochure is printed on Pacesetter Satin. Pacesetter Coated is an FSCR Mix Certified paper, which ensures that all virgin pulp is derived from well-managed forests and controlled sources. It contains elemental chlorine free bleached pulp and is manufactured by an ISO 14001 certified mill. Displayed paint and trim colours are indicative only and may vary from actual. Civic Hatch RS shown in Phoenix Orange Pearlescent on cover.