MAZDA3 HATCH

ZOOM-ZOOM






- 03 Introduction
- 04 Exterior Design
- 05 Interior Design
- 06 Interior Craftsmanship
- 07 Technology
- 08 Connectivity
- 09 Performance
- 10 Safety as Standard
- 11 Vision Technology
- 12 Exterior Colours

CONTENTS

- 13 G20 Pure
- 14 G20 Evolve
- 15 G20 Touring
- 16 G25 Evolve
- 17 G25 GT
- 18 G25 Astina
- 19 Specifications
- 28 Mazda Care
- 29 Contact





MAZDA3, DRIVING IS BELIEVING

Mazda3 represents the beginning of a new era for Mazda. A car that takes every element of design, performance and technology beyond anything that's come before. Winner of the prestigious World Car Design of the Year 2020, Mazda3 is a drive you need to feel to believe.



In designing Mazda3 Hatch the goal was to create a car that was sportier and more exciting than any other. The evolution of Mazda's Kodo – Soul of Motion design philosophy sees light and shadow shift beautifully across the body. This, combined with a low roofline and wide stance delivers a powerful presence.







CREATED TO MAKE A MOMENT LAST







BEAUTY IN SUBTRACTION

Every element of Mazda3 Hatch has been created with the intention to further strengthen the connection between car and driver. A less is more approach has been followed to develop a cabin that's as beautiful as it is functional.



NEW LEVEL OF INTERIOR CRAFTSMANSHIP

Quality is abundant from top to bottom. Beautifully crafted detailing covers key components like the dashboard, centre console and door panelling. While the luxurious and immersive leather seats at higher grades are now heated.





Black cloth (G20 Pure)

Black cloth (G20 Evolve and G25 Evolve)

• Burgundy leather interior only available in models with Snowflake White Pearl Mica, Sonic Silver Metallic, Polymetal Grey Metallic, Machine Grey Metallic, Deep Crystal Blue Mica and Jet Black Mica exterior colours.

Leather interior includes some Maztex material on selected high-impact surfaces.

Black leather (G20 Touring, G25 GT and G25 Astina)[#] Burgundy leather ● (G25 Astina Hatch only)[#]

INSTINCTIVE TECHNOLOGY

Every piece of driving technology has been honed to provide an unparalleled sense of control and enjoyment. The Active Driving Display has been carefully designed to present only the most relevant information in the simplest fashion. The meter cluster now features a vibrant 7-inch LCD screen. While on the steering wheel, switches are streamlined and better integrated for superior functionality and beauty.







CONNECTED IN EVERY WAY

Enjoy the latest in connectivity with an all-new Mazda Connect system displayed in stunning clarity on the 8.8-inch widescreen display. With Apple CarPlay® and Android® Auto as standard, you can access your compatible smartphone's contacts, social media, music and more at the touch of a button.



controllability, while Skyactiv-G petrol engines deliver exhilarating performance.

THE EVOLUTION OF SAFETY

True peace of mind is at the forefront of Mazda3. A higher concentration of ultra-high tensile steel reinforces the chassis, while a newly developed knee airbag for the driver's seat is not only a first for Mazda, but comes as standard equipment. Paired with the latest in safety technology, like Smart Brake Support (SBS), Lane-keep Assist System (LAS), and Mazda Radar Cruise Control (MRCC), every grade of Mazda3 takes safety to another level.















AN INTUITIVE EXPERIENCE

Consisting of 5 intuitive features, the Vision Technology package transforms your drive into a truly effortless one. It includes a 360° View Monitor, for superior visibility during low speed manoeuvres. Cruising and Traffic Support (CTS) assists with the accelerator, brake and steering while stuck in traffic. Driver Monitoring uses infrared cameras to detect driver drowsiness and deliver an alert when needed. Front Cross Traffic Alert (FCTA) checks for approaching vehicles in blind spots at T-intersections, and Front Parking Sensors help you handle parking with ease. Vision Technology is standard on G25 Astina and available to purchase on all other grades.





Polymetal Grey Metallic^{^+}

INTRODUCING NEW POLYMETAL GREY METALLIC

Fusing the hard appearance of metal with a glossy smoothness, the newly developed Polymetal Grey Metallic comes exclusive to the hatch and changes colour depending on the light, accentuating beautiful lines of bodywork.



Snowflake White Pearl Mica




Titanium Flash Mica

Sonic Silver Metallic

Deep Crystal Blue Mica

Jet Black Mica






Machine Grey Metallic[^]

Soul Red Crystal Metallic[^]









MAZDA3 G20 PURE FEATURES – STANDARD ACROSS EVERY GRADE

- 16-inch alloy wheels (silver finish) \gg
- 7-inch TFT LCD multi-information meter display
- 8.8-inch widescreen colour display (Mazda Connect)
- Advanced keyless push-button >>> engine start
- Airbags SRS: front (driver and passenger), side (front), knee (driver) and curtain (front and rear)
- Air-conditioning
- Apple CarPlay[®] and Android[®] Auto
- Audio system with: AM/FM tuner, DAB+ Digital Radio and 8 speakers
- Blind Spot Monitoring (BSM)[†]
- Bluetooth® (hands-free compatible)§
- Bluetooth[®] audio (MP3 compatible)§
- Driver Attention Alert (DAA)⁺

POWERTRAIN

2.0 litre in-line 4 cylinder 16 valve DOHC S-VT petrol with i-stop

¹ Stop & Go function on Automatic model only. § Please check the compatibility of your device (particularly your mobile phone) with the specific Mazda vehicle you intend to purchase as not all devices operate correctly. Visit www.mazda.com.au/Bluetooth or consult your Mazda Dealer for further information. † Driver assist technology only and should not be used in place of skilled and safe driving practices. It is the driver's sole responsibility to monitor vehicle surroundings and conditions and comply with all applicable laws at all times. *Fuel consumption figures are based on ADR 81/02 test results. They are useful in comparing the fuel consumption of different vehicles. They may not be the fuel consumption achieved in practice. This will depend on traffic and road conditions and how the vehicle is driven.

- Electric parking brake with Auto Hold
- Emergency Stop Signal (ESS) >>>
- Forward Obstruction Warning (FOW)
- Headlamps (LED) with auto on/ off function
- High Beam Control (HBC) >>>
- Hill Launch Assist (HLA) **>>**
- Lane Departure Warning (LDW)⁺ >>>
- Lane-keep Assist System (LAS)⁺ >>>
- Mazda Radar Cruise Control >> (MRCC)[†] with Stop & Go¹
- Multi-function commander control
- Parking sensors (rear) >>>
- Exterior mirrors with power adjustment and auto folding function
- Power windows with auto up/ down (all windows)
- Rear Cross Traffic Alert (RCTA)[†]

- Rear spoiler **>>**
- Reverse camera >>>
- Satellite navigation >>>
- Seat trim: black cloth **>>**
- Seats (rear) with: 60/40 split-fold backrest
- Smart Brake Support (SBS)[†]
- Smart Brake Support Reverse $(SBS-R)^{\dagger}$
- Smart Brake Support Rear Crossing (SBS-RC)⁺
- Tilt and telescopic adjustable steering wheel
- Traffic Sign Recognition (TSR)⁺ >>>
- Tyre Pressure Monitoring System (TPMS)⁺
- USB input (iPod[®] compatible)
- Wiper (rear) with intermittent function
- Wipers (front) 2-speed with rain-sensing function

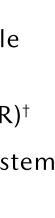
114kW @ 6,000rpm (max. power)

200Nm @ 4,000rpm (max. torque)
















MAZDA3 G20 EVOLVE FEATURES – ADDITIONAL TO G20 PURE

- 18-inch alloy wheels (metallic **>>** grey finish)
- Air-conditioning (dual-zone **>>** climate control) with rear vents
- **>>** mirror
- Leather-wrapped: gear shift knob **>>** and steering wheel

POWERTRAIN

2.0 litre in-line 4 cylinder **>>** 16 valve DOHC S-VT petrol with i-stop



THE IDEAL CLIMATE

*Fuel consumption figures are based on ADR 81/02 test results. They are useful in comparing the fuel consumption of different vehicles. They may not be the fuel consumption achieved in practice. This will depend on traffic and road conditions and how the vehicle is driven.

Auto dimming interior rear-view

114kW @ 6,000rpm **>>** (max. power)

200Nm @ 4,000rpm **》** (max. torque)

Everyone can enjoy a comfortable cabin environment all year round with dual-zone climate control and rear vents.

WHERE TO NEXT?

Relax and enjoy the drive with satellite navigation that's mapped out the journey for you.

Feel a higher level of quality with the beautifully detailed leather wrapped gear shift and steering wheel.

ARTFUL DESIGN

- Paddle shift gear control **>>** (auto only)
- » Seats (rear) with centre fold down armrest







MAZDA3 G20 TOURING FEATURES – ADDITIONAL TO G20 EVOLVE

- Advanced keyless entry **>>**
- Exterior mirror with auto >>> dimming function (driver side)
- Exterior mirrors with reverse >>> tilt down function

POWERTRAIN

 \gg with i-stop



GO KEY FREE either front door.

*Fuel consumption figures are based on ADR 81/02 test results. They are useful in comparing the fuel consumption of different vehicles. They may not be the fuel consumption achieved in practice. This will depend on traffic and road conditions and how the vehicle is driven. [#]Leather interior includes some Maztex material on selected high impact surfaces.

- Exterior mirrors with position >>> memory
- Overhead sunglass storage box **>>**
- Seat trim: Black leather[#] >>
- Driver's seat with 10-way power **》** adjustment, including lumbar adjustment and 2-position memory
- Vanity mirrors (front) with **>>** illumination

2.0 litre in-line 4 cylinder 16 valve DOHC S-VT petrol

114kW @ 6,000rpm >> (max. power)

200Nm @ 4,000rpm **>>** (max. torque)

Advanced keyless entry means when you're carrying the remote locking unit, you enter just by pressing a button on

STAY BETWEEN THE LINES

If you drift from your lane, Lane-keep Assist System (LAS) uses a series of alerts then gentle steering torque to help guide you back.

HEADS UP


Traffic Sign Recognition (TSR) which detects speed limit, no entry and stop signs is projected on the Active Driving Display, which gives you all the important information you need.











MAZDA3 G25 EVOLVE FEATURES – ADDITIONAL TO G20 EVOLVE

- Advanced keyless entry **>>**
- **>>**
- Exterior mirror with auto **>>** dimming function (driver side)
- >>>

POWERTRAIN

2.5 litre in-line 4 cylinder **>>** 16 valve DOHC S-VT petrol with i-stop



FEEL THE POWER The updated Skyactiv-G 2.5 petrol engine with i-stop and cylinder deactivation, delivers a superior performance.

*Fuel consumption figures are based on ADR 81/02 test results. They are useful in comparing the fuel consumption of different vehicles. They may not be the fuel consumption achieved in practice. This will depend on traffic and road conditions and how the vehicle is driven.

- Cylinder deactivation
- Exterior mirrors with reverse tilt down function
- Exterior mirrors with position >>> memory
- Driver's seat with 10-way power adjustment, including lumbar adjustment and 2-position memory

139kW @ 6,000rpm **》** (max. power)

252Nm @ 4,000rpm **》** (max. torque)



TAKE CONTROL

Put yourself in command with the paddle shift gear control, available on auto only.



SPORT A NEW LOOK 18-inch alloy wheels not only look dynamic, they also add to the already superb ride and handling.





MAZDA3 G25 GT FEATURES – ADDITIONAL TO G25 EVOLVE

- **>>** function
- Front seats with heating function >>>
- Premium Bose® amplifier and **>>** 12 speakers

POWERTRAIN

2.5 litre in-line 4 cylinder **>>** 16 valve DOHC S-VT petrol with i-stop



HI-FIDELITY Enjoy powerful performance with amazing clarity through the Bose® amplifier and 12 speakers, placed strategically throughout the cabin.

*Fuel consumption figures are based on ADR 81/02 test results. They are useful in comparing the fuel consumption of different vehicles. They may not be the fuel consumption achieved in practice. This will depend on traffic and road conditions and how the vehicle is driven. #Leather interior includes some Maztex material on selected high impact surfaces.

- Exterior mirrors with heating
- >> Seat trim: Black leather[#]
- Steering wheel with heating **>>** function

139kW @ 6,000rpm **》** (max. power)

252Nm @ 4,000rpm **》** (max. torque)

A WARM WELCOME


Sit back and soak up the heated front seats, providing optimum comfort during the cooler months.



CLEAR VIEW

The auto dimming interior and driver side exterior, rear-view mirrors actively reduce headlight glare to ensure greater visibility.





MAZDA3 G25 ASTINA FEATURES – ADDITIONAL TO G25 GT

- 18-inch alloy wheels (black **>>** finish)
- 360° View Monitor[†] >>>
- Adaptive LED Headlights (ALH)⁺ **>>**
- Cruising & Traffic Support (CTS)⁺ >>>
- Driver Monitor[†] >>

POWERTRAIN

>> with i-stop



SEE IN 360 avoid obstacles.

† Driver assist technology only and should not be used in place of skilled and safe driving practices. It is the driver's sole responsibility to monitor vehicle surroundings and conditions and comply with all applicable laws at all times. *Fuel consumption figures are based on ADR 81/02 test results. They are useful in comparing the fuel consumption of different vehicles. They may not be the fuel consumption achieved in practice. This will depend on traffic and road conditions and how the vehicle is driven. #Leather interior includes some Maztex material on selected high impact surfaces.

- Front Cross Traffic Alert (FCTA)⁺ **>>**
- Parking sensors (front) >>>
- Glass sunroof with power tilt and **>>** slide
- Seat trim: Black leather or >> optional Burgundy leather[#]

2.5 litre in-line 4 cylinder 16 valve DOHC S-VT petrol

139kW @ 6,000rpm >> (max. power)

252Nm @ 4,000rpm **》** (max. torque)

Four separate cameras give you a complete 360° view around the vehicle, helping you minimise blind spots and

LET THE SUN SHINE IN Enjoy the elements with a poweroperated sliding glass sunroof including tilt function.

Adaptive LED Headlights (ALH) broadens visibility at low speeds, avoids dazzling others on high beam, and extends vision at highway speeds.

LIGHT THE WAY









Bore and stroke (mm) 83.5 x 91.2 89.0 x 100.0 Compression ratio 13.0 : 1 13.0 : 1 Emissions standard 13.0 : 1 13.0 : 1 Emissions standard 1.998 2.488 Engine capacity (cc) 2.0 litre in-line 4 cylinder 16 valve DOHC 5 VT petrol (Skyactiv-Ci) with 1-stop and cylinder descivation (Skyactiv-Ci) with 1-stop 2.5 litre in-line 4 cylinder 16 valve DOHC 5 VT petrol (Skyactiv-Ci) with 1-stop and cylinder descivation (Skyactiv-Ci) with 1-stop Puel consumption (I/100km)* Manual (cetra-urban) 5.4 5.1 Manual (combined) 6.2 6.6 6.3 Auto (combined) 6.2 6.6 6.6 Auto (combined) 6.2 6.6 6.6 Auto (combined) 6.2 6.6 6.6 Fuel system Fact system S.3 S.4 5.2 Fuel system 13.00 / 1.37 S.2 S.2 S.2 Fuel system 1.300 / 1.37 S.2 S.2 S.2 Fuel system 1.300 / 1.37 S.2 S.2 S.2 Fuel system S.366 / 3.552 S.2	Powertrain		2.0L I4 Petrol	2.5L I4 Petrol			
Emissions standard	Bore and stroke (mm)		83.5 x 91.2	89.0 x 100.0			
Engine capacity (cc) 1,998 2,488 Engine type 2,0 litre in: lin. 4 cylinder 16 valve DOHC S VT petrol (Skyactiv-G) with i-stop and cylinder 16 valve DOHC S VT petrol (Skyactiv-G) with i-stop and cylinder deactivation 2,5 litre in: lin. 4 cylinder 16 valve DOHC S VT petrol (Skyactiv-G) with i-stop and cylinder deactivation Fuel consumption (I/100km)*: Manual (combined) 6,4 6,3 Manual (curban) 8,2 8,3 6,3 Auto (curban) 8,2 6,6 6,6 Auto (curban) 8,2 6,4 6,6 Auto (curban) 8,2 6,6 6,6 Auto (curban) 7,8 8,6 6 Fuel system T T T T Fuel system 1st 3,63 / 3,552 3,272 / 3,552 3,272 / 3,552 Gear ratio - Manual / Auto: 1st 3,363 / 0,745 0,880 / 0,745 6 Auth 6,4 0,837 / 0,745 0,880 / 0,745 6 Auth 0,997 / 0,900 0,909 / 1,000 1,997 / 3,467 Auth 0,837 / 0,745 0,880 / 0,745 6,86 / 0,599	Compression ratio		13.0:1	13.0:1			
Engine type 2,0 litrc in line 4 cylinder 16 valve DOHC 5 VT petrol (Skyactiv-G) with i-stop and cylinder deactivation (Skyactiv-G) with i-stop and cylinder deactivatin (Skyactiv-G) with i-stop and cylinder deactivation (Skyactiv-G)	Emissions standard		Eu	ro stage 5			
[styactiv-G] with i-stop (styactiv-G) with i-stop and cylinder deactivation Fele Consumption (I/100km)*: Manual (combined) 6.4 6.3 Manual (uctra-urban) 8.2 8.3 Matu (combined) 6.2 6.6 Auto (combined) 6.2 6.6 Auto (combined) 6.2 6.6 Auto (combined) 6.2 6.6 Auto (combined) 7.3 8.6 Auto (urban) 7.8 8.6 Fuel star S.3 8.3 Fuel star 1.300 (urban) 3.363 / 3.552 3.272 / 3.552 Grar atio - Manual / Auto; 1.4 1.947 / 2.022 3.552 Auto (urban) 1.300 / 1.347 1.379 / 1.347 Auto (urban) 0.887 / 0.745 0.880 / 0.745 Stan Gamma S.355 / 3.052 3.365 / 3.052 Auto (urban) 3.385 / 3.052 3.365 / 3.052 Auto (urban) 4.105 / 3.850 4.105 / 4.367 Marian torque (two @ rpm) 1.44W @ 6.000rpm 3.38K / 0.000rpm Maximu torque (Nm @ rpm) 1.	Engine capacity (cc)		1,998	2,488			
Manual (extra-urban) 5.4 5.1 Manual (urban) 8.2 8.3 Auto (combined) 6.2 6.6 Auto (extra-urban) 6.2 6.6 Auto (extra-urban) 7.8 8.6 Fuel system	Engine type		, , , , , , , , , , , , , , , , , , , ,	2.5 litre in-line 4 cylinder 16 valve DOHC S-VT petrol (Skyactiv-G) with i-stop and cylinder deactivation			
Manual (urban) 8.2 8.3 Auto (combined) 6.2 6.6 Auto (combined) 5.3 5.4 Auto (urban) 7.3 8.6 Fuel system	Fuel consumption (I/100km)*:	Manual (combined)	6.4	6.3			
Auto (combined) 6.2 6.6 Auto (extra-urban) 5.3 5.4 Auto (urban) 7.8 6 Fuel system		Manual (extra-urban)	5.4	5.1			
Auto (extra-urban) 5.3 5.4 Auto (urban) 7.8 8.6 Fuel system		Manual (urban)	8.2	8.3			
Auto (urban) 7.8 8.6 Fuel system		Auto (combined)	6.2	6.6			
Fuel system Image: System		Auto (extra-urban)	5.3	5.4			
Fuel tank capacity (litres) International / Auto: Ist 3.363 / 3.552 3.272 / 3.552 Gear ratio - Manual / Auto: Ist 3.363 / 3.552 3.272 / 3.552 1.000 Auto: Ist 3.363 / 3.552 1.947 / 2.022 1.947 / 2.022 1.947 / 2.022 Ard 1.300 / 1.347 1.379 / 1.347 1.379 / 1.347 Ath 1.029 / 1.000 1.090 / 1.000 5th 0.680 / 0.599 0.680 / 0.599 6th 0.680 / 0.599 0.680 / 0.599 Fuel ratio: Final drive 4.105 / 3.850 4.105 / 4.367 Maximum power (kW @ rpm) 14kW @ 6,000rpm 139kW @ 6,000rpm Maximum torque (Nm @ rpm) 200Nm @ 4,000rpm 252Nm @ 4,000rpm Recommended fuel		Auto (urban)	7.8	8.6			
Gear ratio - Manual / Auto: 1st 3.363 / 3.552 3.272 / 3.552 Provide Field Fi	Fuel system		Electroni	Electronic direct injection			
Product 1947 / 2.022 1.947 / 2.022 3rd 1.300 / 1.347 1.379 / 1.347 4th 1.029 / 1.000 1.090 / 1.000 5th 0.837 / 0.745 0.880 / 0.745 6th 0.680 / 0.599 0.680 / 0.599 Reverse 3.385 / 3.052 3.385 / 3.052 Maximum power (kW@ rpm) 114kW@ 6,000rpm 1.940 K - 0.000rpm Maximum torque (Nm @ rpm) 200Nm @ 4,000rpm 1.940 K - 0.000rpm Recommended fuel	Fuel tank capacity (litres)			51			
Ard 1.300 / 1.347 1.379 / 1.347 Ath 1.029 / 1.000 1.090 / 1.000 5th 0.837 / 0.745 0.880 / 0.745 6th 0.680 / 0.599 0.680 / 0.599 Reverse 3.385 / 3.052 3.385 / 3.052 Final drive 1.4000rpm 4.105 / 4.367 Maximum power (kW@ rpm) 114kW@ 6,000rpm 139kW@ 6,000rpm Maximum torque (Nm@ rpm) 200Nm @ 4,000rpm 252Nm @ 4,000rpm Recommended fuel	Gear ratio - Manual / Auto:	1st	3.363 / 3.552	3.272 / 3.552			
4th 1.029 / 1.000 1.090 / 1.000 5th 0.837 / 0.745 0.880 / 0.745 6th 0.680 / 0.599 0.680 / 0.599 Reverse 3.385 / 3.052 3.385 / 3.052 Final drive 4.105 / 3.850 4.105 / 4.367 Maximum power (kW@ rpm) 114kW @ 6,000rpm 139kW @ 6,000rpm Maximum torque (Nm @ rpm) 200Nm @ 4,000rpm 52Nm @ 4,000rpm Recommended fuel		2nd	1.947 / 2.022	1.947 / 2.022			
5th 0.837 / 0.745 0.880 / 0.745 6th 0.680 / 0.599 0.680 / 0.599 Reverse 3.385 / 3.052 3.385 / 3.052 Final drive 4.105 / 3.850 4.105 / 4.367 Maximum power (kW@ rpm) 114kW@ 6,000rpm 139kW@ 6,000rpm Maximum torque (Nm@ rpm) 200Nm @ 4,000rpm 52Nm @ 4,000rpm Recommended fuel		3rd	1.300 / 1.347	1.379 / 1.347			
6th 0.680 / 0.599 0.680 / 0.599 Reverse 3.385 / 3.052 3.385 / 3.052 Final drive 4.105 / 3.850 4.105 / 4.367 Maximum power (kW@ rpm) 114kW @ 6,000rpm 139kW @ 6,000rpm Maximum torque (Nm @ rpm) 200Nm @ 4,000rpm 252Nm @ 4,000rpm Recommended fuel		4th	1.029 / 1.000	1.090 / 1.000			
Reverse 3.385 / 3.052 3.385 / 3.052 Final drive 4.105 / 3.850 4.105 / 4.367 Maximum power (kW @ rpm) 114kW @ 6,000rpm 139kW @ 6,000rpm Maximum torque (Nm @ rpm) 200Nm @ 4,000rpm 252Nm @ 4,000rpm Recommended fuel		5th	0.837 / 0.745	0.880 / 0.745			
Final drive4.105 / 3.8504.105 / 4.367Maximum power (kW @ rpm)114kW @ 6,000rpm139kW @ 6,000rpmMaximum torque (Nm @ rpm)200Nm @ 4,000rpm252Nm @ 4,000rpmRecommended fuelUnleaded or E10 Unleaded or		6th	0.680 / 0.599	0.680 / 0.599			
Maximum power (kW @ rpm)114kW @ 6,000rpm139kW @ 6,000rpmMaximum torque (Nm @ rpm)200Nm @ 4,000rpm252Nm @ 4,000rpmRecommended fuel		Reverse	3.385 / 3.052	3.385 / 3.052			
Maximum torque (Nm @ rpm)200Nm @ 4,000rpm252Nm @ 4,000rpmRecommended fuel		Final drive	4.105 / 3.850	4.105 / 4.367			
Recommended fuel Unleaded or E10 (91RON or higher) Throttle control Electronic (drive-by-wire)	Maximum power (kW @ rpm)		114kW @ 6,000rpm	139kW @ 6,000rpm			
Throttle control	Maximum torque (Nm @ rpm)		200Nm @ 4,000rpm	252Nm @ 4,000rpm			
	Recommended fuel		Unleaded or E	10 (91RON or higher)			
Transmission: Manual6-speed Skyactiv-MT6-speed Skyactiv-MT	Throttle control		Electroni	c (drive-by-wire)			
	Transmission:	Manual	6-spee	d Skyactiv-MT			
Auto 6-speed Skyactiv-Drive		Auto					

* Fuel consumption figures are based on ADR 81/02 test results. They are useful in comparing the fuel consumption of different vehicles. They may not be the fuel consumption achieved in practice. This will depend on traffic and road conditions and how the vehicle is driven.



Model Availability

G20 Pure

Hatch:	2.0L I4 Petrol 6-speed Manual	•
	2.0L I4 Petrol 6-speed Auto	•
	2.5L 14 Petrol 6-speed Manual	—
	2.5L I4 Petrol 6-speed Auto	-

• = Standard, - = Not available.

G20 Evolve	G20 Touring	G25 Evolve	G25 GT	G25 Astina
•	•	—	—	—
•	•	—	—	—
—	—	•	•	•
—	—	•	•	•



Chassis and Powertrain Technologies		G20 Pure	G20 Evolve	G20 Touring	G25 Evolve	G25 GT	G25 Astina	
Active Air Shutter		—	_	_	\bullet	•		
Automatic transmission drive selection								
Automatic transmission kickdown swi	tch						•	
Electric Parking Brake with Auto Hold							•	
Electric power assist steering					\bullet		•	
Hill Launch Assist (HLA)					\bullet	\bullet	•	
i-stop				\bullet	\bullet			
Cylinder deactivation		_	_	_	\bullet		•	
Skyactiv-Body				\bullet	\bullet	•	•	
Skyactiv-Chassis				\bullet	\bullet		•	
Skyactiv-Vehicle Dynamics G-Vectoring Control Plus (GVC-Plus)							•	
Chassis		G20 Pure	G20 Evolve	G20 Touring	G25 Evolve	G25 GT	G25 Astina	
Brake diameter (mm):	Front		295					
	Rear				- 265			
Brake type:	Front			Ven	tilated disc			
	Rear			So	olid disc			
Steering type				Electric po	ower assist steering			
Suspension:	Front		MacPherson strut					
	Rear			Tors	sion beam			
Turning circle kerb to kerb (m)				10.6				
Tyre size		205/60R16	215/45R18	215/45R18	215/45R18	215/45R18	215/45R18	
Tyre index		92V	89W	89W	89W	89W	89W	
Wheel size		16x6.5J	18x7.0J	18x7.0J	18x7.0J	18x7.0J	18x7.0J	
Wheel type	Alloy							
Tyre size (spare) T125/70D16								
Wheel type (spare)				Temp	oorary (steel)			

Chassis and Powertrain Technologies		G20 Pure	G20 Evolve	G20 Touring	G25 Evolve	G25 GT	G25 Astina
Active Air Shutter		—	-	—	•	•	•
Automatic transmission drive selection		•	•	•	•	•	•
Automatic transmission kickdown switch		•	•	•	•	•	•
Electric Parking Brake with Auto Hold		•					\bullet
Electric power assist steering		•					\bullet
Hill Launch Assist (HLA)		•					•
i-stop		•				\bullet	•
Cylinder deactivation		_	_	_	\bullet	\bullet	•
Skyactiv-Body		•		•	•	\bullet	•
Skyactiv-Chassis		•		•		\bullet	•
Skyactiv-Vehicle Dynamics G-Vectoring Con	trol Plus (GVC-Plus)	•					
Chassis		G20 Pure	G20 Evolve	G20 Touring	G25 Evolve	G25 GT	G25 Astina
Brake diameter (mm):	Front	295					
blake diameter (min).	Rear	265					
		Ventilated disc					
Brake type:	Front			Venti	lated disc		
Brake type:	Front Rear			Venti So			
Brake type: Steering type					lid disc		
				So	lid disc wer assist steering -		
Steering type	Rear			So Electric po	lid disc wer assist steering erson strut		
Steering type	Rear Front			So Electric po MacPh	lid disc wer assist steering erson strut on beam		
Steering type Suspension:	Rear Front			So Electric po MacPh Torsi	lid disc wer assist steering erson strut on beam		
Steering type Suspension: Turning circle kerb to kerb (m)	Rear Front			So Electric po MacPh Torsi	lid disc wer assist steering erson strut on beam 10.6		
Steering type Suspension: Turning circle kerb to kerb (m) Tyre size	Rear Front	 	215/45R18	So Electric por MacPh Torsi 215/45R18	lid disc wer assist steering erson strut on beam 10.6 215/45R18	 215/45R18	215/45R18
Steering type Suspension: Turning circle kerb to kerb (m) Tyre size Tyre index	Rear Front	 	215/45R18 89W 18x7.0J	So Electric por MacPh Torsi 215/45R18 89W	lid disc wer assist steering erson strut on beam 10.6 215/45R18 89W 18x7.0J	215/45R18 89W 18x7.0J	215/45R18 89W 18x7.0J
Steering type Suspension: Turning circle kerb to kerb (m) Tyre size Tyre index Wheel size	Rear Front	 	215/45R18 89W 18x7.0J	So Electric por MacPh Torsi 215/45R18 89W 18x7.0J	lid disc wer assist steering erson strut on beam 10.6 215/45R18 89W 18x7.0J Alloy	215/45R18 89W 18x7.0J	215/45R18 89W 18x7.0J

• = Standard, - = Not available.



Weights and Capacities

Hatch		G20 Pure
Cargo room volume VDA (litres)		295
Kerb weight (kg):	Manual	1317
	Auto	1338
Towing capacity [¶] (kg):	Braked	1200
	Unbraked	600
Tow-ball download maximum (kg)		80

Dimensions

Hatch		G20 Pure	G20 Evolve	G20 Touring	G25 Evolve	G25 GT	G25 Astina
Ground clearance laden (mm)		150	150	150	150	150	150
Overall length (mm)		4460	4460	4460	4460	4460	4460
Overall width (mm)		1795	1795	1795	1795	1795	1795
Overall height (mm)		1435	1435	1435	1435	1435	1435
Track (mm):	Front	1570	1570	1570	1570	1570	1570
	Rear	1580	1580	1580	1580	1580	1580
Wheelbase (mm)		2725	2725	2725	2725	2725	2725

G20 Evolve	G20 Touring	G25 Evolve	G25 GT	G25 Astina
295	295	295	295	295
1317	1317	1339	1339	1351
1338	1338	1368	1368	1380
1200	1200	1200	1200	1200
600	600	600	600	600
80	80	80	80	80

¶ When fitted with a Mazda genuine towing kit. Subject to State and Territory regulations.



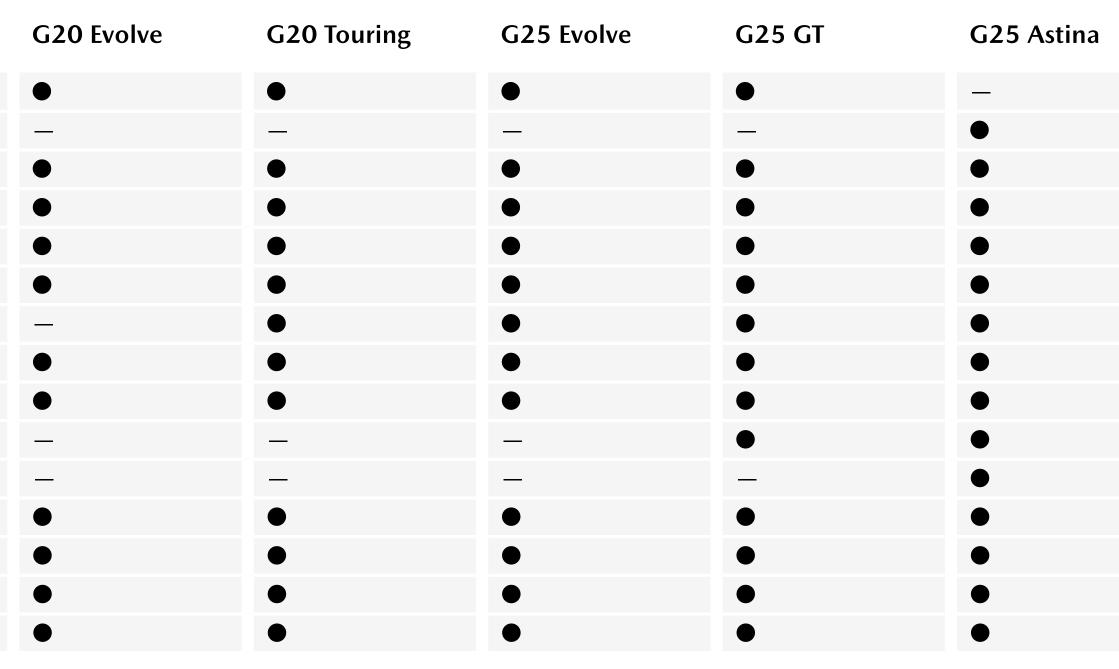
Exterior G2	20 Pure
Daytime running lamps (halogen)	
Daytime running lamps (LED) -	
Exhaust extension (chrome)	
Green-tinted windscreen, side and rear windows	
Headlamps/Tail-lamps (LED)	
Headlamps auto on/off function	
Exterior mirror (driver side) with auto dimming function —	
Exterior mirrors with power adjustment	
Exterior mirrors with auto folding function	
Exterior mirrors with heating function –	
Power sliding and tilt glass sun-roof —	
Power windows with auto up/down (all windows)	
Rear spoiler	
Wipers (front) 2-speed with rain-sensing function	
Wiper (rear) with intermittent function	


Seats

G20 Pure

Seat trim:	Black cloth	•
	Black leather [#]	—
	Burgundy leather ^{#†}	—
Front seats with:	10-way power adjustment (driver)	—
	Heating function	_
	Height adjustment (driver)	•
	Height adjustment (passenger)	—
	Lumbar adjustment (driver)	—
	Rake and slide adjustment	•
Rear seats with:	60/40 split fold backrest	•
	Centre fold down armrest	—

• = Standard, O = Option, – = Not available.



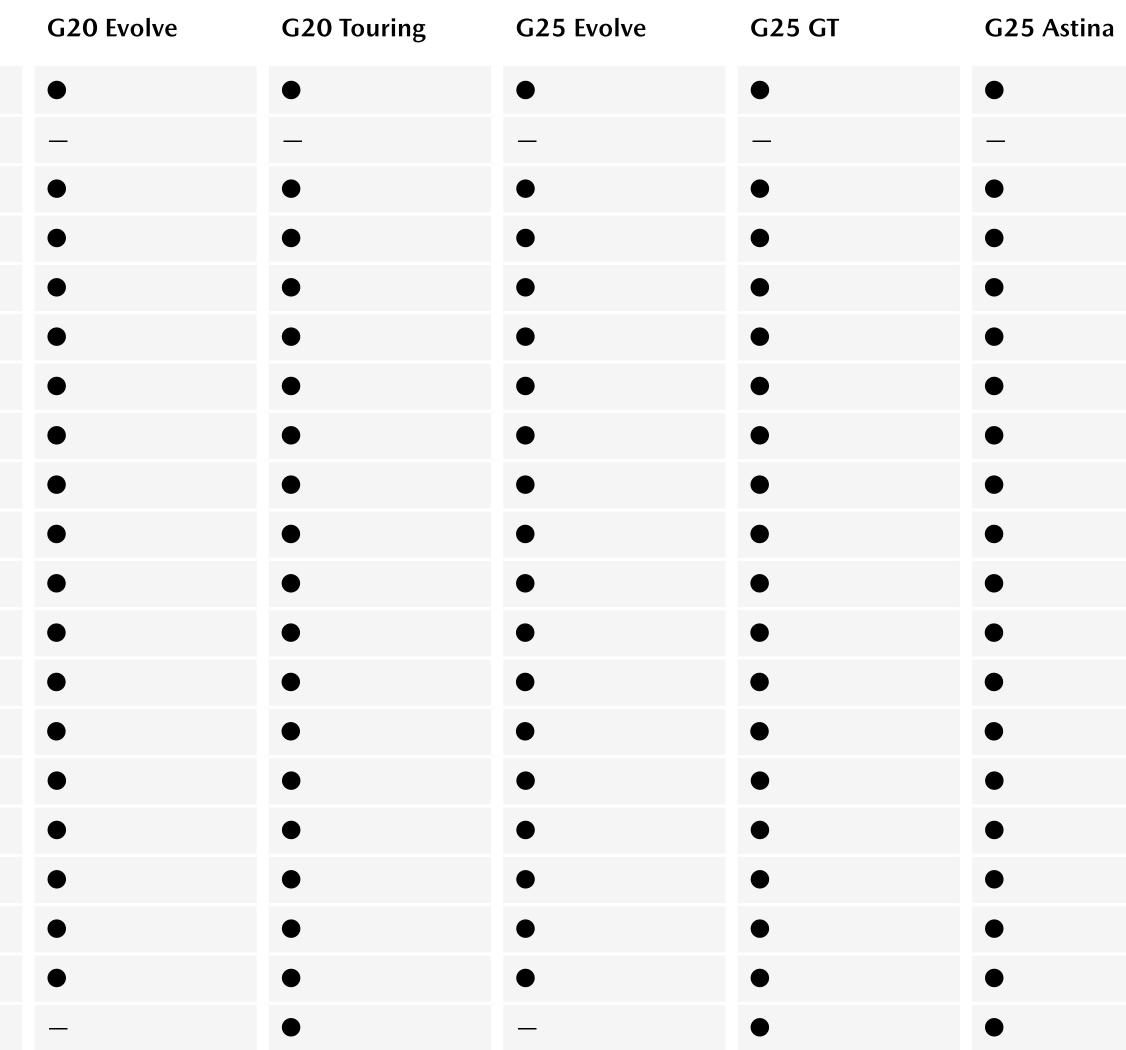


Leather interior includes some Maztex material on selected high impact surfaces. +Burgundy leather only available in hatch models.



Interior	Interior		
Active Driving Display			
Air-conditioning		•	
Air-conditioning (dual-zone	climate control) with rear vents	—	
Ambient temperature displa	У		
Cupholders			
Door bottle holders (front a	nd rear)		
Electric Parking Brake with A	uto Hold		
Interior illumination:	Cargo room lamp		
	Entry system with delayed fade		
	Map reading spot lamps		
Leather-wrapped:	Gear shift knob	—	
	Steering wheel	—	
Overhead sunglass storage b	OX	—	
Paddle shift gear control (au	to only)	—	
Mazda Radar Cruise Contro	I (MRCC) [†] with Stop & Go ¹		
Rear-view mirror with auto o	Rear-view mirror with auto dimming function		
Tilt and telescopic adjustable steering wheel			
Trip Computer			
Vanity mirrors (driver and pa	issenger)		
Vanity mirror illumination (d	river and passenger)	—	
• = Standard, $-$ = Not available.			

function on Automatic model only. [†] Driver assist technology only and should not be used in place of skilled and safe driving practices. It is the driver's sole responsibility to monitor vehicle surroundings and conditions and comply with all applicable laws at all times.







Infotainment	G20 Pure
8.8-inch widescreen display	•
AM/FM tuner	•
Apple CarPlay [®] and Android [®] Auto	•
Bluetooth [®] hands-free phone and audio capability [§]	•
DAB+ digital radio	•
Multi-function commander control	•
Premium Bose [®] amplifier and speakers	—
Radio Data System (RDS) program information	•
Satellite navigation	•
Speakers (8)	•
Speakers (12)	—
Steering wheel-mounted audio controls	•
USB-audio input port (iPod [®] compatible)	•

• = Standard, - = Not available.

§ Please check the compatibility of your device (particularly your mobile phone) with your Mazda Dealer as not all devices support connectivity or use all available features.

G20 Evolve	G20 Touring	G25 Evolve	G25 GT	G25 Astina
\bullet	•	•	•	•
•		•	•	•
\bullet		•	•	•
•		•	•	•
\bullet	•	•	•	•
\bullet	•	•	•	•
_	_	_	•	•
\bullet		•	•	•
\bullet		•	•	•
\bullet		•	_	_
_	—	_	•	•
•		•	•	•
•	•	•	•	•



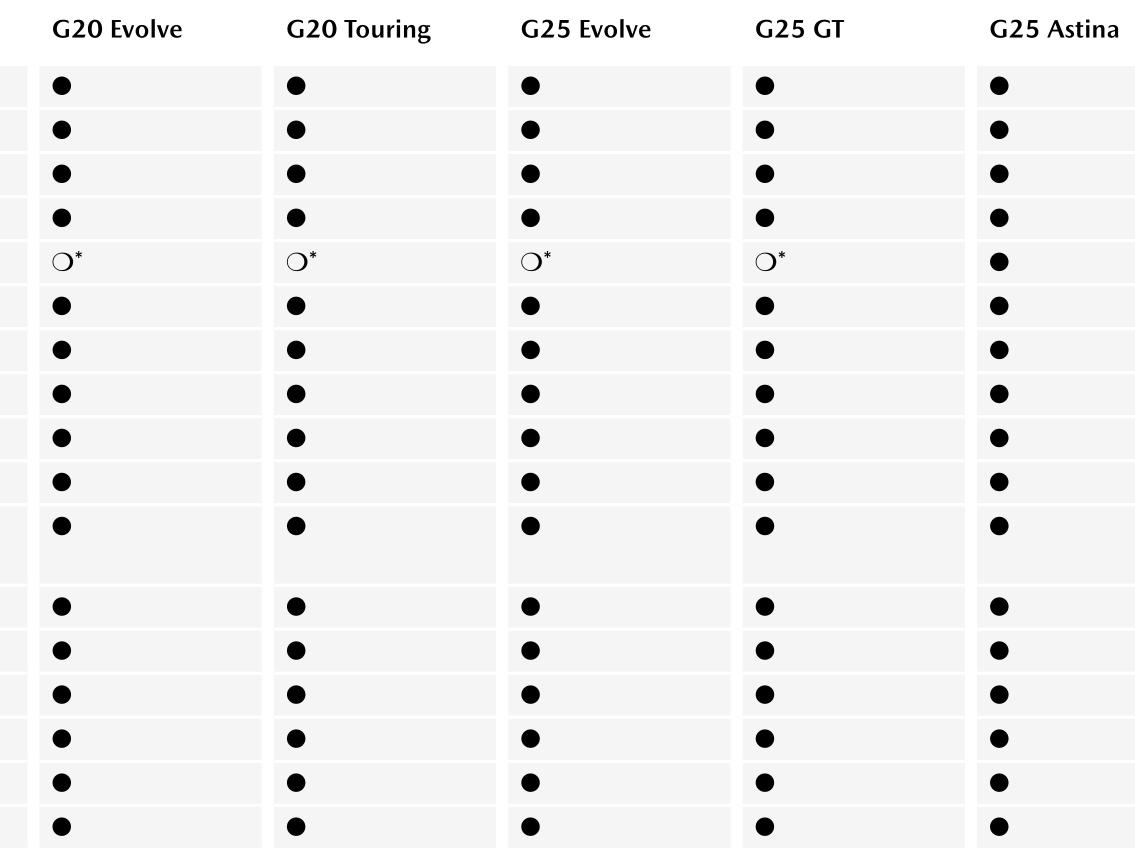
Safety and Security			
360° View Monitor [†]			
Adaptive LED Headlights (Al	Adaptive LED Headlights (ALH) [†]		
Advanced keyless entry			
Advanced keyless push-button engine start		•	
Airbags SRS:	Front (driver and passenger)	•	
	Side (front)	•	
	Curtain (front and rear)	•	
	Knee (driver)	•	
Anti-lock Braking System (ABS)		•	
Blind Spot Monitoring (BSM) ⁺			
Cruising & Traffic Support (CTS) ⁺			
Driver Attention Alert (DAA) [†]			
Driver Monitoring [†]			
Dynamic Stability Control (DSC)			
Engine immobiliser			
Forward Obstruction Warning (FOW) [†]			
Front Cross Traffic Alert (FCTA) [†]			
High Beam Control (HBC) [†]			

• = Standard, O = Option, - = Not available. *Available as part of optional Vision Technology. [†]Driver assist technology only and should not be used in place of skilled and safe driving practices. It is the driver's sole responsibility to monitor vehicle surroundings and conditions and comply with all applicable laws at all times.

G20 Evolve	G20 Touring	G25 Evolve	G25 GT	G25 Astina
O^*	O*	O^*	O *	•
—	—	—	—	•
—	•	•	•	•
•	•	\bullet	•	•
	•	•	•	•
•	•	•	•	•
•	•	•	•	•
	•	•	•	•
	•	•	•	•
	•	•	•	•
O^*	O^*	O^*	O^*	•
	•	•	•	•
O^*	O^*	O^*	O^*	•
	•	•	•	•
	•	•	•	•
	•	•	•	•
O^*	O^*	O^*	O^*	•
		•	•	•



Safety and Security	G20 Pure
Hill Launch Assist (HLA)	•
ISOFIX child restraint anchor points and top tethers	•
Lane-keep Assist System (LAS) [†]	•
Left-hand-side convex (wide angle) exterior mirror	•
Parking sensors (front)	O^*
Parking sensors (rear)	•
Rear Cross Traffic Alert (RCTA) [†]	•
Remote central locking (2 transmitters)	•
Reverse camera	•
Seat-belt warning (front and rear)	•
Seat-belts (front) with pretensioners, load-limiters and height adjustable shoulder anchorages	•
Smart Brake Support (SBS) with pedestrian and cycle detection [†]	•
Smart Brake Support [Rear Crossing] (SBS-RC) ⁺	•
Smart Brake Support - Reverse (SBS-R) [†]	•
Traction Control System (TCS)	•
Traffic Sign Recognition (TSR)	•
Tyre Pressure Monitoring System (TPMS)	•
● = Standard, ○ = Option, — = Not available. *Available as part of optional Vision Technology.	[†] Driver assist teo conditions and c



technology only and should not be used in place of skilled and safe driving practices. It is the driver's sole responsibility to monitor vehicle surroundings and d comply with all applicable laws at all times.











REST ASSURED - YOUR WARRANTY

The quality built into Mazda3 is backed up by a 5 year, unlimited kilometre factory warranty and 6 year panel protection warranty.

HELP IS AT HAND - MAZDA ROADSIDE ASSISTANCE

Mazda Premium Roadside Assistance is now included with the purchase of all new Mazda vehicles. Whether it's a flat battery, locked-in keys, accident support and flat or damaged tyres, we've got you covered, day or night, city or country. With Mazda Premium Roadside Assistance, help is always there when you need it. (Terms and conditions apply.)

MAZDA FINANCE – FINANCE, YOUR WAY

Mazda Finance offers flexible finance options to suit you or your business. You can choose from a Mazda Finance Fixed Rate Car Loan or Mazda Assured^{*}, a loan option that enables you to enjoy a new Mazda more often. Each finance option comes with the reassurance of a Mazda Tailored Rate – an interest rate tailored to your individual circumstances.

MAINTAIN THAT ZOOM-ZOOM

Your Mazda3 deserves the best in care. Servicing with Mazda Service Select gives your car the advantage of factory trained Service Technicians and advanced computer diagnostic systems. As well as maintaining your Mazda in A1 condition, you'll also be protecting your vehicle's outstanding resale value.

*Terms, conditions, fees and charges apply. Mazda Assured Guaranteed Future Value products are available to approved customers of Mazda Finance, a division of Australian Alliance Automotive Finance Pty Limited ABN 63 002 407 703, Australian Credit Licence 513747. At participating dealerships only. *New 5 year unlimited kilometre warranty available on all brand new vehicles purchased from 1 August 2018. For full terms and conditions please visit https://www.mazda.com.au/owners/warranty/





For further information, visit mazda.com.au or Freecall 1800 034 411

All care is taken to ensure the accuracy of this brochure and availability of vehicles and features at the time of publication, however, to the extent permitted bylaw, Mazda Australia Pty Ltd will not be liable for any loss suffered or incurred by a purchaser or prospective purchaser if the content is inaccurate or not up to date, or if it withdraws any vehicles or features referred to in the brochure from the market. Specifications, features and model availability may vary from state to state and may change without notice. Please refer to mazda.com.au or consult your Mazda Dealer prior to placing an order to ascertain current information on model availability, specifications, options, features and prices. Mazda Australia Pty Ltd ABN 78 004 690 804. 211A Wellington Road, Mulgrave, Victoria 3170. iPod is a trademark of Apple Inc., registered in the US and other countries. Published April 2020. MAZ14507