



# BUILT FOR ADVENTURE

Mitsubishi Pajero's high quality features, ultimate performance and revolutionary technology have made it a legend since 1983. With all the elegance and luxury you desire, its unstoppable nature has been tested to triumph over and over in the most gruelling conditions in the Dakar Rally. Whatever you put in front of Pajero, it will prevail. Comfortable and inviting, tough and reliable, Pajero will give you the confidence to go anywhere your heart and spirit desires. This is not just an SUV, it's a way of life.

#### PAJERO, BUILT FOR THE TIME OF YOUR LIFE

Since 1917 Mitsubishi Motors has been at the forefront of technological innovation, having launched the innovative Super-Select 4WD system and the world's first Plug-in hybrid electric SUV our vehicles have been tested and triumphed in some of the most gruelling and toughest terrain on earth including the Dakar rally. These engineering milestones and our commitment to reliability and ingenuity set us apart from the competition. As we continue to move forward, pushing the boundaries of innovation, you can rest assured your Mitsubishi has been built for the time of your life.

Pajero, is part of the all-thrilling, ever reliable Mitsubishi SUV range.













ASX

**Eclipse Cross** 

Outlander

Pajero Sport

Pajero

Triton





# TO BE ACTIVE, YOU NEED PLENTY OF ROOM



- + Smartphone Link Display Audio (SDA)# Pajero's Smartphone Link Display Audio (SDA) technology is a true extension of your smartphone via Android Auto™1 or Apple CarPlay². Connected to Pajero's 7" touchscreen, you can access your phone's compatible apps and get directions, make calls, send and receive messages and listen to music. To ensure safety while you drive, the primary call and music streaming functions can be controlled by voice command or by steering wheel controls, so your eyes stay focused on the road ahead.
- + Pajero GLS and Exceed's Rockford Acoustic Design™
  premium sound system\* will turn your cabin into a concert
  hall. This system delivers an impressive 860 watts, with
  12 surround-sound speakers and an integrated 10-inch
  subwoofer. It has HDMI and two USB inputs along with
  AM/FM/DAB radio to really amplify your driving experience.
- + Pajero offers generous head and leg room for up to seven occupants with versatile seating arrangements to match your carrying needs. Third row seats are easily stowed under the cargo floor to create a wide, flat storage space or removed completely to give you a convenient underfloor compartment. Second row seats can also be folded to provide space for nearly anything you want to bring along for the ride.

- + Both Exceed and GLS feature power adjustment and heated front seats for that extra piece of indulgence.
- + The silver and leather gearshift knob, meter detailing, soft dash panel, door trims and rich materials add elements of prestige.
- + The leather four-spoke steering wheel with cruise control, phone and audio controls provide effortless freedom for smoother driving.
- + The Multi-Information Display keeps you in touch with essential information including outside temperature, trip computer, average fuel consumption, altimeter, barometer, date and time.
- Automatic climate control with rear seat controls allow passengers from the second row seats to set both air flow speed and temperature for the rear section, providing a more comfortable ride for everyone.
- + Electric sunroof\* with slide and tilt on Exceed makes the sky the limit, inviting in the light, space and awe of the great outdoors.





# STYLE, PERFORMANCE AND ATTITUDE





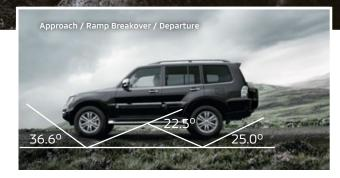
Pajero is king of the road with its striking exterior featuring a chrome radiator grille, 18" alloy wheels", side steps, a bold bumper, while integrated fog lights and LED Daytime Running Lights are intelligent companions in the most difficult terrain. This is a vehicle that looks as tough as the environment it rules, with style of its own that is at home anywhere.

- + LED Daytime Running Lights, two front fog lights, a rear fog light and HID main beam headlights with auto levelling help keep you visible and light the way ahead.
- + 18" alloy wheels# add to the appeal of Pajero's bold exterior.
- + Stylish and practical, side steps give you a welcome lift.
- + Chrome# heated door mirrors will clear fog, and approach lights and side turn-indicators clearly highlight your every move.
- + Pajero's keyless entry system makes it easier to lock and unlock the doors and tailgate and can even fold and unfold the door mirrors.









Incline Angle (Degrees)

#### Powerful fuel efficient common rail turbo diesel engine

As a Pajero driver you expect a responsive, reliable engine with enough strength and muscle to conquer the most punishing terrain. The advanced 3.2 litre Common Rail Direct Injection Diesel (DiD) engine gives you the power, in the most fuelefficient way, to go anywhere quickly, smoothly and quietly delivering 141kW of power and 441Nm of torque.

#### Monocoque body with built-in ladder frame

There are many benefits of owning a Pajero, not least the unprecedented combination of all-terrain control and luxury sedan comfort that the intelligent combination of a lightweight and highly rigid monocoque body with built in ladder frame delivers.

#### **INVECS II with Sports Mode**

45°

The intelligent and Innovative Vehicle Electronic Control System (INVECS II) is Pajero's smooth, smart-thinking five speed automatic gearbox. When Sports Mode is engaged the transmission delivers the excitement of a manual shift with responsive, sporty and dynamic performance offering superior acceleration and overtaking with the touch of the shifter.



#### Independent rear suspension

Pajero's rally-proven front double wishbone and multi-link rear suspensions use coil springs and stabiliser bars to ensure each wheel moves independently of its pair on the opposite side of the axle. The result is impressive road handling and great stability even over the toughest off-road conditions.

#### 3 tonne towing

Towing your boat, caravan or trailer is a breeze with Pajero's impressive power and torque providing a comfortable 3,000kg^ towing capacity.

### **4WD CAPABILITY**



**2H (2WD High Range)**For normal road conditions.\*



4HLC (4WD High Range with locked centre differential)
For rugged terrain with

low-grip surfaces.\*



**4H (Full Time 4WD)**For rough roads and hazardous conditions.\*



locked centre differential)

For steep hills, sand, deep snow, etc.

### **SUPER SELECT II 4WD**



With its Super Select II 4WD system, staying in control is second nature to Pajero. Delivering performance under the most challenging driving conditions and rugged terrains, this advanced

technology provides the option of four driving modes: 2WD High Range, Full Time 4WD and High and Low Range 4WD with locked centre differential.

#### Rear differential lock

For extreme and low traction surfaces including sand, thick mud, snow-covered or rocky ground, Pajero's rear differential lock delivers the traction and handling needed to prevent wheel slip and navigate treacherous situations.

<sup>^</sup>Subject to state regulations and towbar designs. A Weight Distribution Hitch (WDH) is recommended for towball downloads exceeding 135kg. For further information please refer to the Pajero Owner's manual.

<sup>\*</sup>Pajero's advanced SS4 II lets you shift between 2H, 4H and 4HLC modes at speeds of up to 100kph. 4WD operation requires special driving skills. Please read the owner's manual and drive safely.

# **GUIDE. PROTECT. CONNECT.**

# MITEC

Mitsubishi Motors Intuitive Technology or MiTEC, is an integrated system^ of brilliant innovations in action, working in unison to guide and protect, alert and connect, even entertain. It thinks like you, reacts like you, before you even know it. MiTEC delivers unsurpassed safety and next generation features to the modern-day driver.

These significant safety features coupled with Mitsubishi's Reinforced Impact Safety Evolution (RISE) body have earned Pajero the maximum ANCAP safety rating of 5 stars so you can rest assured you're driving one of the safest cars on the road.



#### **Active Stability Control**

Mitsubishi's Active Stability Control intuitively recognises when you over-steer or under-steer and applies brake force to appropriate wheels to keep you stable through corners.



#### Auto Dusk Sensing Headlights\*

Mitsubishi's Dusk Sensing Headlights automatically illuminate in fading light or when travelling through a tunnel, allowing you to keep your hands on the wheel and your focus on the road ahead.



#### Reverse Camera & Sensors\*

Mitsubishi's Reverse Camera and Parking sensors assist when parking in tight spots. Sensors detect and warn you if you're getting too close to objects behind you when reversing into a parking space.



#### **Active Traction Control**

Mitsubishi's Active Traction Control helps maintain traction on most slippery or rugged surfaces. Active Traction Control automatically controls the engine output – so driving wheels are prevented from spinning. Sensing loss of traction in independent wheels it then applies braking force to that particular wheel and sends extra power and torque to other wheels with traction, to keep the vehicle moving and in control.



#### **Auto Rain Sensing Wipers\***


Mitsubishi's Rain Sensing Wipers activate automatically when moisture is detected on the windscreen, allowing you to keep your hands on the wheel and your focus on the road ahead.





#### **Auto High Beam**

Mitsubishi's Auto High Beam detects both the headlights of oncoming vehicles and the tail lights of vehicles ahead, automatically switching between high or low beams.



#### Multi-mode ABS with EBD and EBA

Pajero's Anti-lock Braking System is fitted with Electronic Brakeforce Distribution and Emergency Brake Assist ensuring even, efficient distribution of braking power to each wheel, regardless of cargo or passenger load and road surface. It's all about maximising braking power and driving stability for your care.

\*GLS and Exceed only.

# **KEY SPECIFICATIONS AND FEATURES**

•	Standard Not available			GLX	GLS	EXCEED	
_	NOL available			4WD AUTO	4WD AUTO	4WD AUTO	
Fna	ine					111571616	
	Engine			3.7	3.2L 4M41 DID Turbo Diesel		
	Type Size (L)			5.2	3.2L 41441 DID Tulbo Diesei		
	Compression ratio Displacement (cc) Bore x Stroke (mm) Maximum Power (kW@rpm) Maximum Torque (Nm@rpm)			16.0:1			
				3200 98.5 x 105.0 141 @ 3800 441 @ 2000			
Max							
Max							
Fue	Fuel Type		Diesel				
Fue	Fuel consumption (ADR 81/02 per 100km)*			9.1			
	CO <sub>2</sub> – g/km			240			
Fue	rel tank capacity (L)			88			
Tran	nsmission						
Тур	Туре			Auto			
Nun	nber of speeds			5			
Mar	Manual shift mode			•			
Gea	Gear ratio 1st			3.520			
2nd					2.042		
3rd				1.400			
4th				1.000			
5th				0.716			
Rev	Reverse			3.224			
Final drive ratio					3.692		
4W[	4WD transfer box – High / Low ratio			1.000 / 1.900			
Sup	er Select II 4WD				-	-	
Rea	r differential lock			•	-	•	
Cha	ssis						
Fron	nt brakes				Ventilated disc		
Rea	r brakes			Ventilated disc			
Fror	nt suspension			Double wishbone, coil spring & stabiliser bar			
Rea	r suspension			Multi-lii	nk, coil spring & stab	oilser bar	
Whe	eels and Tyres						
Whe	Wheel type			Alloy			
Whe	eel size (inches)			17 x 7.53	18 x 7.5J	18 x 7.53	
Tyre	e size			265/65R17 112H	265/60R18 110H	265/60R18 110	
Spa	re wheel type				Full size - Alloy		

VD AUTO		
25.0		
22.5		
225		
700		
1004		
1482		
956		
1451 961		
2375		
655		
1780		
170		
1429		
846		
1396		
1028		
-		
-		
•		
•		
•		
•		
•		

	GLX	GLS	EXCEED				
	4WD AUTO	4WD AUTO	4WD AUTO				
Airbags							
Driver & front passenger SRS airbags	-	_					
Driver & front passenger side SRS airbags	-	_	_				
Curtain SRS airbags	-		-				
Seat Belts	_	-	_				
Front seat belt pretensioners	-	_					
Auto Locking Retractor (ALR) seatbelts on outboard 2nd row seats		-					
Child Safety  ISO-Fix child seat anchorage 2							
Child restraint top tether		3					
Child proof rear door locks			-				
Power window lock driver control – passenger windows	-						
Driver Assistance	<u> </u>	_	_				
Cruise control	_	_					
Electrochromatic rear view mirror	-		-				
Automatic dusk sensing headlights							
Speed sensitive intermittent windscreen wipers	-	_	_				
Automatic rain sensing wipers		_	_				
Intermittent rear wiper and washer	-	_	-				
Parking Assistance		_					
Rear view camera		-					
Rear parking sensors		_					
Security		_					
Theft protection alarm		_	_				
Encrypted engine immobiliser	_	-					
Audio & Multimedia							
Smartphone link Display Audio (SDA) with touch screen	•	•	-				
Screen size (inches)		7.0					
Android Auto							
Apple CarPlay							
Premium audio	_						
Speakers	6	12	12				
Subwoofer	_						
Bluetooth connectivity with voice control & audio streaming							
Digital Audio Broadcast (DAB) radio			•				
AM/FM radio	_		-				
USB input		2					
HDMI input		1					
Comfort & Convenience							
Keyless entry with central door locking		•	•				
Multifunction steering wheel controls	•	•	•				
Tilt adjustable steering column	•	•					
Auto up/down driver control - driver side window	•	•	•				
Side and rear window demisters			•				
Electric sunroof with slide and tilt	-	-	•				
Cargo Cover	-	Retractable	Retractable				
Accessory socket (12V)		3					
Air Conditioning							
Climate control (No of zones)		1					
Rear zone air conditioning control		•	•				
Rear air conditioner		-	•				
Rear air conditioning vents		•	•				
Dust and pollen filter	•						

		GLX	GLS	EXCEED				
		4WD AUTO	4WD AUTO	4WD AUTO				
	Exterior							
	Door handles	Body Colour	Chrome	Chrome				
	Privacy glass	-	•	-				
	Roof rails	-	-	-				
	Rear spoiler	Body Colour						
	Side steps			•				
	Wheel arch moulding Body Colour							
	Lights							
	Headlights low beam HID							
œ	Headlights high beam	Halogen						
EXTERIOR	Headlight levelling function	Auto						
Ĕ	Headlight washers	•		•				
	Daytime Running Lights (DRL)	LED						
	Fog lights (front)		Halogen					
	Fog lights (rear)	Halogen						
	Brake lights		Incandescent					
	Door Mirrors							
	Electric adjustment	•	•	-				
	Electric fold control	•	•	-				
	Heating function	•	•	-				
	Integrated turn indicator	•	•	-				
	Finish	Body Colour	Chrome	Chrome				
	Styling							
	Leather bound steering wheel	•	-	-				
	Leather bound gearshift	•	-	-				
	Leather bound park brake	-	-	-				
	Carpet floor covering	•	•	-				
	Seating							
	Leather appointed seats	-	-	-				
	Fabric seat trim with synthetic leather bolster	-	•	-				
	Fabric seat trim	•	-	-				
	Heated front seats	-	•	-				
	Driver's seat power adjustment	-	-	-				
IOR	Driver's seat manual adjustment	-	-	-				
INTERIOR	Driver's seat lumbar adjustment	-	-	-				
≅	Front passenger's seat power adjustment	-	•	-				
	Front passenger's seat manual adjustment	•	-	-				
	2nd row centre armrest with cupholders	•	•	-				
	2nd row split folding function	60:40						
	2nd row recline adjustment	•	-	•				
	3rd row recline adjustment	•	-	•				
	3rd row removable from vehicle	•	-	•				
	Storage							
	Centre console with storage box and lid	•	-	•				
	Cup holders		4					
	Door pockets – front and rear	•	-	-				
	Seat back pocket - driver and passenger	-	-	-				





# MITSUBISHI DIAMOND **GENUINE ACCESSORIES**

### **NOT GENUINE?** DON'T RISK IT.



Nudge Bar



Front Protection Bar (Alloy or Steel)



Towball - Chrome Towball Cover sold separately



Towball



Driving lights



Rear Spare Wheel Lifter



**Bonnet Protector** 



Headlight Protector



Weathershield



Vinyl Spare Wheel Cover



Thule Bike Carrier



Thule Luggage Carrier



Thule Ski Carrier



Cargo Barrier



Cargo Liner (Hard Plastic)



Cargo Carpet Mat



Neoprene Seat Covers -Front, Rear and Third Row Seats



Rubber Mats



Carpet Mats

Mitsubishi genuine accessories have been designed to maintain the integrity of your vehicle and work with all driving systems. Please ensure if fitting non-genuine accessories that they do not interfere with any of the vehicle safety sensors as this may lead to system malfunction and/or false activation. Some accessories are not offered by Mitsubishi on certain models as they interfere with vehicle safety sensors. GENUINE ACCESSORY WARRANTY Mitsubishi Motors Australia Limited warrant's that Genuine Accessories are fitted prior to the owner taking delivery of the vehicle, Genuine Accessories are covered by a 36 months or 100,000km Warranty. When Genuine Accessories are fitted after the owner has taken delivery of the new Vehicle, Genuine Accessories are warranted for whichever is the greater of the following • The balance of 36 months or 100,000km (whichever occurs first) from date of vehicle delivery; or • 12 months or 20,000km (whichever occurs first) from date of fitment. Pictures shown for illustration purpose and may not be product specific. Please check with 15 your Mitsubishi dealer for specific model application.

## **COLOUR**



White (S)



Sterling Silver (M)



Warm White (P)



Graphite (M)



Terra Rossa (P)



Pitch Black (P)



Deep Bronze (M)

(M) Metallic (P) Pearlescent Optional extras





# **BOOK A TEST DRIVE**

GLS - Sports cloth with leather look bolster

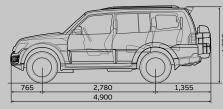
**UPHOLSTERY** 

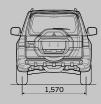


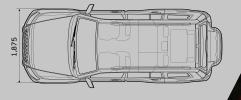
Exceed - Leather seat facing

# **EXTERIOR DIMENSIONS (MM)**









## AUSTRALIA'S FIRST







All Mitsubishi Motors vehicles come with the Mitsubishi Diamond Advantage# - 10 Years Warranty\* and 10 Years Capped Price Servicing<sup>^</sup> and Roadside Assistance so that no matter where the road takes you, we will be there with you. Ask your Dealer or visit mitsubishi-motors.com.au to find out more.

\*Conditions apply. Excludes Government, Rental and National Business customers. See Mitsubishi-motors.com.au for further details. \*10 Year/200,000km New Car Warranty (whichever occurs first and when all scheduled services are completed at a Mitsubishi Dealership). \*10 Year/150,000 Capped Price Servicing (whichever occurs first). Includes the first 10 regular services (at 15,000km/12 month scheduled intervals). Some items excluded or subject to separate warranty. Any non-regular service/repair items are at an additional cost, Servicing must be completed by a Mitsubishi Dealer within 7,500kms or 6 months of the service due date. Valid from date of vehicle registration. Always consult your authorised Mitsubishi Dealer for the latest details, options, availability and conditions on New Vehicle warranty. All product illustration and specifications referred to herein are believed to be correct at the time of publication approval. Subject to any applicable Federal, State or Territory Laws or ordinances, which may apply from time to time. Mitsubishi Motors Australia Limited reserves the right, without notice, or obligation, to discontinue or make changes to designs, specifications, colours and material of the options and products referred herein at any time without incurring any liability to any purchase thereof. Mitsubishi Motors Australia Limited. ABN 53 007 870 395 Mitsubishi Motors Australia Limited. ABN 53 007 870 395 Mitsubishi Motors Australia Limited. ABN 53 007 870 395 PAJ1020 21MY MMA1899