



### MAZDA3 G20 PURE FEATURES – STANDARD ACROSS EVERY GRADE

- 16-inch alloy wheels (silver finish) **>>**
- 7-inch TFT LCD multi-information >>> meter display
- 8.8-inch widescreen colour display >>> (Mazda Connect)
- Advanced keyless push-button **>>** engine start
- Airbags SRS: front (driver and >>> passenger), side (front), knee (driver) and curtain (front and rear)
- Air-conditioning **>>**
- Apple CarPlay<sup>®</sup> and Android<sup>™</sup> Auto >>>
- Audio system with: AM/FM tuner, >>> DAB+ Digital Radio and 8 speakers
- Blind Spot Monitoring (BSM)<sup>+</sup> >>>

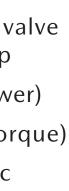
- Bluetooth<sup>®</sup> (hands-free compatible)§
- Bluetooth<sup>®</sup> audio (MP3 compatible)§
- Driver Attention Alert (DAA)<sup>†</sup> >>>
- Electric parking brake with >>> Auto Hold
- Emergency Stop Signal (ESS) >>>
- Forward Obstruction Warning >> (FOW)
- Headlamps (LED) with auto on/off function
- High Beam Control (HBC)
- Hill Launch Assist (HLA) **>>**
- Lane Departure Warning (LDW)<sup>†</sup> **>>**
- Lane-keep Assist System (LAS)<sup>+</sup> **>>**

- Leather-wrapped: gear shift knob and steering wheel
- Mazda Radar Cruise Control (MRCC)<sup>†</sup> with Stop & Go<sup>1</sup>
- Multi-function commander control >>
- Parking sensors (rear) >>>
- Exterior mirrors with power adjustment and auto folding function
- Power windows with auto up/down (all windows)
- Rear Cross Traffic Alert (RCTA)<sup>†</sup>
- Reverse camera
- Satellite navigation
- Seat trim: Black cloth **>>**

<sup>1</sup> Stop & Go function on Automatic model only. § Please check the compatibility of your device (particularly your mobile phone) with the specific Mazda vehicle you intend to purchase as not all devices operate correctly. Visit www.mazda.com.au/Bluetooth or consult your Mazda Dealer for further information. † Driver assist technology only and should not be used in place of skilled and safe driving practices. It is the driver's sole responsibility to monitor vehicle surroundings and conditions and comply with all applicable laws at all times.

- Seats (rear) with: 60/40 split-fold >>> backrest
- Smart Brake Support (SBS)<sup>+</sup> >>
- Smart Brake Support Reverse >>> (SBS-R)<sup>†</sup>
- Smart Brake Support Rear >>> Crossing (SBS-RC)<sup>†</sup>
- Tilt and telescopic adjustable steering wheel
- Traffic Sign Recognition (TSR)<sup>+</sup>
- Tyre Pressure Monitoring System **>>** (TPMS)<sup>+</sup>
- USB input **>>**
- Wiper (rear) with intermittent **>>** function
- Wipers (front) 2-speed with >> rain-sensing function

- 2.0 litre in-line 4 cylinder 16 valve **>>** DOHC S-VT petrol with i-stop
- 114kW @ 6,000rpm (max. power) >>>
- 200Nm @ 4,000rpm (max. torque) >>
- 6-speed Manual or Automatic transmission







# MAZDA3 G20 EVOLVE FEATURES – ADDITIONAL TO G20 PURE

- > 18-inch alloy wheels (silver finish)
- Air-conditioning (dual-zone climate control) with rear vents
- » Auto dimming interior rear-view mirror
- Paddle shift gear control (auto only)
- Seats (rear) with centre fold down armrest

- 2.0 litre in-line 4 cylinder 16 valve DOHC S-VT petrol with i-stop
- » 114kW @ 6,000rpm (max. power)
- » 200Nm @ 4,000rpm (max. torque)
- Solution Strange St




# MAZDA3 G20E EVOLVE FEATURES - ADDITIONAL TO G20 EVOLVE

- » Advanced keyless entry
- Exterior mirror with auto dimming function (driver side)
- Exterior mirrors with reverse tilt down function
- Exterior mirrors with position memory
- Seats (front) with: 10-way power adjustment (driver) including lumbar adjustment (driver) and 2-position memory

- » 360° View Monitor
- » Cruising & Traffic Support (CTS)<sup>†</sup>
- » Driver monitoring<sup>†</sup>
- >> Front Cross Traffic Alert (FCTA)<sup>+</sup>
- » Parking sensors (front)

<sup>†</sup>Driver assist technology only and should not be used in place of skilled and safe driving practices. It is the driver's sole responsibility to monitor vehicle surroundings and conditions and comply with all applicable laws at all times. <sup>#</sup>Leather interior includes some Maztex material on selected high impact surfaces.

- 2.0 litre in-line 4 cylinder 16 valve DOHC S-VT petrol M Hybrid with i-stop
- » 114kW @ 6,000rpm (max. power)
- » 200Nm @ 4,000rpm (max. torque)
- > Automatic transmission



### MAZDA3 G20 TOURING FEATURES – ADDITIONAL TO G20 EVOLVE

- Advanced keyless entry **》**
- Exterior mirror with auto dimming **>>** function (driver side)
- Exterior mirrors with heating **>>** function
- Exterior mirrors with reverse tilt **>>** down function
- Exterior mirrors with position **>>** memory

- > Overhead sunglass storage box
- Seat trim: black leather<sup>#</sup> >>
- Seats (front) with: 10-way power **>>** adjustment (driver) including lumbar adjustment (driver) and 2-position memory
- Vanity mirrors (front) with >> illumination

<sup>#</sup>Leather interior includes some Maztex material on selected high impact surfaces.

- >> 2.0 litre in-line 4 cylinder 16 valve DOHC S-VT petrol with i-stop
- 114kW @ 6,000rpm (max. power) **》**
- 200Nm @ 4,000rpm (max. torque) **》**
- 6-speed Manual or Automatic **>>** transmission



### MAZDA3 G25 EVOLVE SP - ADDITIONAL TO G20 EVOLVE

- 18-inch alloy wheels **》** (black metallic finish)
- Advanced keyless entry **》**
- Cylinder Deactivation **》**
- Exterior mirrors with auto dimming **》** function (driver side)
- Exterior mirrors with reverse tilt **>>** down function

- Black exterior mirrors >>>
- Exterior mirrors with position >>> memory
- Seats (front) with: 10-way power >>> adjustment (driver) including lumbar adjustment (driver) and 2-position memory

- >> 2.5 litre in-line 4 cylinder 16 valve DOHC S-VT petrol with i-stop
- 139kW @ 6,000rpm (max. power) **》**
- 252Nm @ 4,000rpm (max. torque) >>>
- 6-speed Manual or Automatic **》** transmission



# MAZDA3 G25 GT FEATURES - ADDITIONAL TO G25 EVOLVE SP

- > 18-inch alloy wheels (silver finish)
- Exterior mirrors with heating function
- » Front seats with heating function
- >> Seat trim: Black leather<sup>#</sup>
- Steering wheel with heating function

<sup>#</sup>Leather interior includes some Maztex material on selected high impact surfaces.

- 2.5 litre in-line 4 cylinder 16 valve DOHC S-VT petrol with i-stop
- » 139kW @ 6,000rpm (max. power)
- » 252Nm @ 4,000rpm (max. torque)
- Solution Strange St



# MAZDA3 G25 ASTINA FEATURES - ADDITIONAL TO G25 GT

- > 18-inch alloy wheels (bright finish)
- » 360° View Monitor<sup>†</sup>
- » Adaptive LED Headlights (ALH)<sup>†</sup>
- > Cruising & Traffic Support (CTS)<sup>+</sup>
- » Driver Monitor<sup>†</sup>
- » Front Cross Traffic Alert (FCTA)<sup>†</sup>

- » Parking sensors (front)
- Solution Solution
- Seat trim: Black leather or optional Pure White leather<sup>#</sup>
- » Premium Bose<sup>®</sup> amplifier and 12 speakers

† Driver assist technology only and should not be used in place of skilled and safe driving practices. It is the driver's sole responsibility to monitor vehicle surroundings and conditions and comply with all applicable laws at all times. #Leather interior includes some Maztex material on selected high impact surfaces.

- 2.5 litre in-line 4 cylinder 16 valve DOHC S-VT petrol with i-stop
- » 139kW @ 6,000rpm (max. power)
- » 252Nm @ 4,000rpm (max. torque)
- Solution Strange St



## MAZDA3 X20 ASTINA FEATURES – ADDITIONAL TO G25 GT

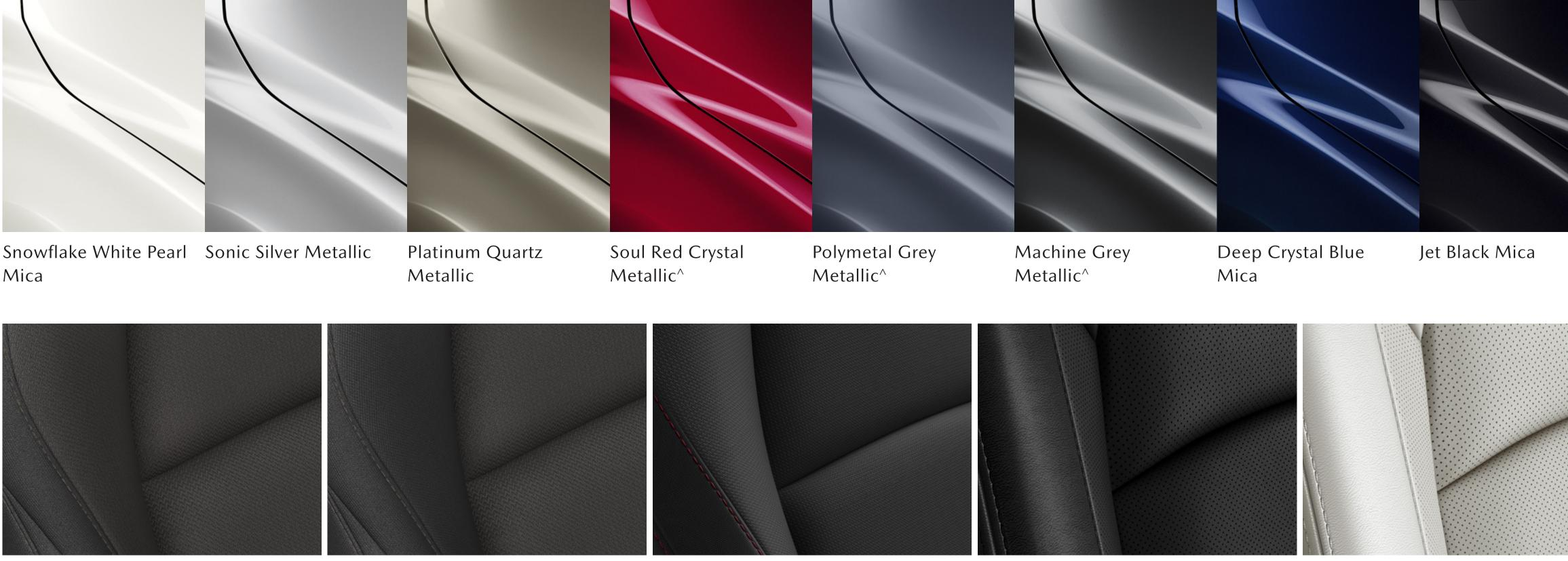
- 18-inch alloy wheels (bright **》** finish)
- 360° View Monitor<sup>†</sup> >>>
- Adaptive LED Headlights (ALH)<sup>†</sup> **>>**
- Cruising & Traffic Support (CTS)<sup>+</sup> **>>**
- Driver Monitor<sup>†</sup> **》**

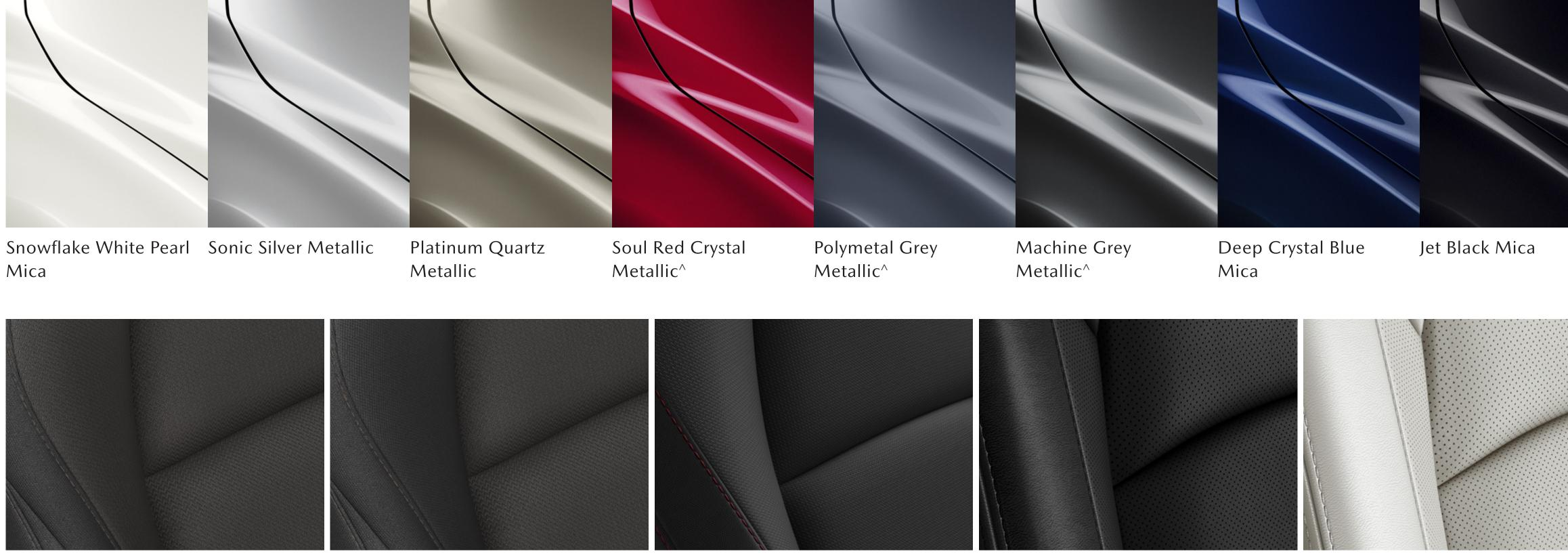
- >> Front Cross Traffic Alert (FCTA)<sup>+</sup>
- Parking sensors (front) >>>
- Glass sunroof with power tilt **》** and slide
- Seat trim: Black leather<sup>#</sup> >>>
- Premium Bose<sup>®</sup> amplifier and >>> 12 speakers

<sup>†</sup>Driver assist technology only and should not be used in place of skilled and safe driving practices. It is the driver's sole responsibility to monitor vehicle surroundings and conditions and comply with all applicable laws at all times. <sup>#</sup>Leather interior includes some Maztex material on selected high impact surfaces.

- 2.5 litre in-line 4 cylinder 16 valve **》** DOHC SPCCI petrol M Hybrid with i-stop
- 132kW @ 6,000rpm (max. power) **》**
- 224Nm @ 3,000rpm (max. torque) >>>
- 6-speed Automatic transmission **>>**

### CHOOSE YOUR COLOUR AND INTERIOR TRIMS





Black cloth (G20 Pure)

Black cloth (G20 Evolve and G20e Evolve)

Black cloth with red stitch (G25 Evolve SP)

Pure White leather (G25 Astina)<sup>#</sup> Black leather (G20 Touring, G25 GT, G25 Astina and X20 Astina)<sup>#</sup>





Powertrain		Skyactiv-G 2.0	e-Skyactiv G 2.0	Skyactiv-G 2.5	e-Skyactiv X 2.0				
Bore and stroke (mm)		83.5 x 91.2	83.5 x 91.2	89.0 x 100.0	83.5 x 91.2				
Compression ratio		13.0:1	13.0 : 1	13.0:1	15.0:1				
Emissions standard			Euro s	stage 5					
Engine capacity (cc)		1,998	1,998	2,488	1,998				
Engine type		2.0 litre in-line 4 cylinder 16 valve DOHC S-VT petrol with i-stop	2.0 litre in-line 4 cylinder 16 valve DOHC S-VT petrol M Hybrid with i-stop2.5 litre in-line 4 cylinder 16 valve DOHC S-VT petrol with i-stop an cylinder deactivation		2.0 litre in-line 4 cylinder 16 va DOHC SPCCI petrol M Hybrid with i-stop				
Fuel consumption (I/100km)*:	Manual (combined)	6.3	-	6.2	-				
	Manual (extra-urban)	5.3	-	5.0	-				
	Manual (urban)	8.1	-	8.2	-				
	Auto (combined)	6.1	5.9	6.5	5.5				
	Auto (extra-urban)	5.2	5.1	5.3	4.9				
	Auto (urban)	7.6	7.5	8.5	6.5				
Fuel system			Electronic d	irect injection					
Fuel tank capacity (litres)		51 51							
Gear ratio - Manual / Auto:	1st	3.363 / 3.552	- / 3.552	3.700 / 3.552	- / 3.552				
	2nd	1.947 / 2.022	- / 2.022 1.947 / 2.022		- / 2.022				
	3rd	1.300 / 1.347	- / 1.347	1.379 / 1.347	- / 1.347				
	4th	1.029 / 1.000	- / 1.000	1.029 / 1.000	- / 1.000				
	5th	0.837 / 0.745	- / 0.745	0.837 / 0.745	- / 0.745				
	6th	0.680 / 0.599	- / 0.599	0.680 / 0.599	- / 0.599				
	Reverse	3.385 / 3.052	- / 3.052	3.724 / 3.052	- / 3.052				
	Final drive	4.105 / 3.850	- / 3.850	3.850 / 3.850	- / 4.367				
Maximum power (kW @ rpm)		114kW @ 6,000rpm	114kW @ 6,000rpm	139kW @ 6,000rpm	132kW @ 6,000rpm				
Maximum torque (Nm @ rpm)		200Nm @ 4,000rpm	200Nm @ 4,000rpm	252Nm @ 4,000rpm	224Nm @ 3,000rpm				
Recommended fuel		Unleaded or E10 (91RON or higher)	Unleaded or E10 (91RON or higher)	Unleaded or E10 (91RON or higher)	Unleaded (95RON or higher)				
Throttle control			Electronic (	drive-by-wire)					
Transmission:	Manual	6-speed Skyactiv-MT	N/A	6-speed Skyactiv-MT	N/A				
	Auto		6-speed Sk	yactiv-Drive					

\* Fuel consumption figures are based on ADR 81/02 test results. They are useful in comparing the fuel consumption of different vehicles. They may not be the fuel consumption achieved in practice. This will depend on traffic and road conditions and how the vehicle is driven.



Model Avai	lability	G20 Pure	G20 Evolve	G20e Evolve	G20 Touring	G25 Evolve SP	G25 GT	G25 Astina	X20 Astina
Sedan:	2.0L I4 Skyactiv-G Petrol 6-speed Manual	•	•	_	•	—	—	—	_
	2.0L I4 Skyactiv-G Petrol 6-speed Auto	•	•	_		—	—	—	_
	2.0L I4 e-Skyactiv G Petrol 6-speed Auto	—	_	•	_	—	—	_	_
	2.5L I4 Skyactiv-G Petrol 6-speed Manual	_	_	—	—				—
	2.5L I4 Skyactiv-G Petrol 6-speed Auto	_	_	_	_	•			_
	2.0L I4 e-Skyactiv X Petrol 6-speed Auto	—	—	_	_	_	_	—	•

Chassis and Powertrain Technologies	G20 Pure	G20 Evolve	G20e Evolve	G20 Touring	G25 Evolve SP	G25 GT	G25 Astina	X20 Astina
Active Air Shutter	-	—	—	—	•	•		•
Automatic transmission drive selection	•	•	•	•	•		•	•
Automatic transmission kickdown switch		•						•
Cylinder Deactivation	-	—	—	—				—
Electric Parking Brake with Auto Hold								•
Electric power assist steering								•
Hill Launch Assist (HLA)								•
i-stop								•
Skyactiv-Body		•						•
Skyactiv-Chassis		•						•
Skyactiv-Vehicle Dynamics G-Vectoring Control Plus (GVC-Plus)	•	•	•	•	•	•	•	•
Paddle shift gear control	—	•			•		•	•
M Hybrid	-	—	•	—	—	—	_	•

• = Standard, - = Not available.



Chassis		G20 Pure	G20 Evolve	G20e Evolve	G20 Touring	G25 Evolve SP	G25 GT	G25 Astina	X20 Astina		
Brake diameter (mm):	Front					295					
	Rear					265					
Brake type:	Front				Ventil	ated disc					
	Rear		Solid disc Solid disc								
Steering type				Electric pov	ver assist steering						
Suspension:	Front		MacPherson strut								
	Rear		Torsion beam								
Turning circle kerb to kerb (m)		10.6									
Tyre size		205/60R16	215/45R18	205/60R16	215/45R18	215/45R18	215/45R18	215/45R18	215/45R18		
Tyre index		92V	89W	92V	89W	89W	89W	89W	89W		
Wheel size		16x6.5J	18x7.0J	16x6.5J	18x7.0J	18x7.0J	18x7.0J	18x7.0J	18x7.0J		
Wheel type											
Tyre size (spare)	T125/70D16										
Wheel type (spare)					Tempo	orary (steel)					

8

#### Weights and Capacities

Sedan		G20 Pure	G20 Evolve	G20e Evolve	G20 Touring	G25 Evolve SP	G25 GT	G25 Astina	X20 Astina			
Cargo room volume VDA (litres)		444										
Kerb weight (kg):	Manual	1,316	1,316	_	1,316	1,350	1,350	1,362	-			
	Auto	1,339	1,339	1,359	1,339	1,376	1,376	1,388	1,439			
Towing capacity <sup>¶</sup> (kg):	Braked	1,200										
	Unbraked		600									
Tow-ball download maximum (kg)						80						

#### Dimensions

Sedan		G20 Pure	G20 Evolve	
Ground clearance laden (mm)				
Overall length (mm)				
Overall width (mm)				
Overall height (mm)				
Track (mm):	Front			
	Rear			
Wheelbase (mm)				

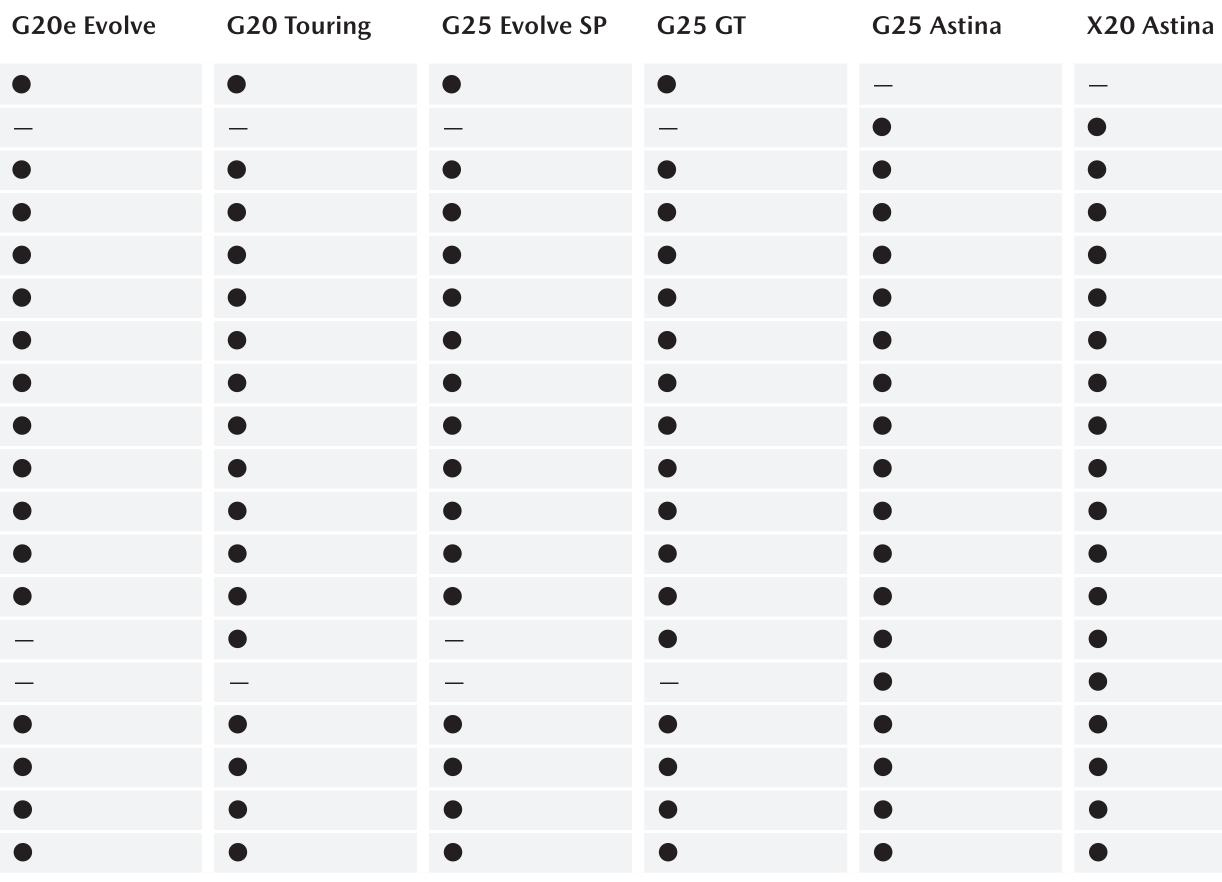
¶ When fitted with a Mazda genuine towing kit. Subject to State and Territory regulations.


G20e Evolve	G20 Touring	G25 Evolve SP	G25 GT	G25 Astina	X20 Astina
	1	50			
	4,4	460			
	1,7	795			
	1,4	440			
	1,5	570			
	1,5	580			
		725			



Exterior	G20 Pure	G20 Evolve
Daytime running lamps (halogen)	•	•
Daytime running lamps (LED)	_	—
Door handles (body coloured)		•
Exhaust extension (chrome)		•
Front and rear bumpers (body coloured)	•	•
Green-tinted windscreen, side and rear windows	•	•
Headlamps (LED)	•	•
Headlamps auto on/off function	•	•
Exterior mirror (driver side) with auto dimming function	_	_
Exterior mirror with reverse tilt down function	_	_
Exterior mirrors with power adjustment	•	•
Exterior mirrors with 2-position memory function	_	_
Exterior mirrors with auto folding function	•	•
Exterior mirrors with heating function	_	_
Power sliding and tilt glass sun-roof	_	_
Power windows with auto up/down (all windows)	•	•
Tail-lamps (LED)	•	•
Window demister (rear)	•	•
Wipers (front) 2-speed with rain-sensing function	•	•

• = Standard, - = Not available.





Seats		G20 Pure	G20 Evolve	G20e Evolve	G20 Touring	G25 Evolve SP	G25 GT	G25 Astina	X20 Astina
Seat trim:	Black cloth	•	•	•	—	—	—	_	—
	Black cloth with red trim	—	—	—	—	•	—	—	_
	Black leather <sup>#</sup>	_	_	_		—	•	•	•
	Pure white leather <sup>#^</sup>	—	_	—	—	—	—	Ο	—
Front seats with:	2-position memory function	—	—	•		•	•	•	•
	10-way power adjustment (driver)	—	_	•			•	•	•
	Adjustable head restraints	•	•				•	•	•
	Heating function	—	_	_	—	—		•	•
	Height adjustment (driver)	•	•				•	•	•
	Height adjustment (passenger)	—	•	•		•	•	•	•
	Lumbar adjustment (driver)	_	_	•		•	•	•	•
	Rake and slide adjustment	•	•	•		•	•	•	•
	Seat back pocket (passenger)	•	•	•			•	•	•
Rear seats with:	60/40 split fold backrest	•	•	•			•	•	•
	Adjustable head restraints	•	•	•		•	•	•	•
	Centre fold down armrest	_	•	•	•	•	•	•	•

• = Standard,  $\bigcirc$  = Option, - = Not available.

# Leather interior includes some Maztex material on selected high impact surfaces. ^ White leather only available in sedan models.



Interior		G20 Pure	G20 Evolve	G20e Evolve	G20 Touring	G25 Evolve SP	G25 GT	G25 Astina	X20 Astina
Active Driving Displa	у	•	•	•	•	•	•	•	•
Air-conditioning		•	—	—	—	—	—	—	—
Air-conditioning (dual-zone climate control) with rear vents		—	•	•	•	•	•	•	•
Ambient temperature	e display	•	•	•	•	•	•	•	•
Centre armrest conso	ole with tray	•	•	•	•	•	•	•	•
Critical function war	ning lights/chimes	•	•	•	•	•	•	•	•
Cruise control		•	•	•	•	•	•	•	•
Cupholders		•	•	•	•	•	•	•	•
Door bottle holders (	(front and rear)	•	•	•	•	•	•	•	•
Electric Parking Brake	e with Auto Hold	•	•	•	•	•	•	•	•
Glove box		•	•	•	•	•	•	•	•
Instrument panel ligh	nt dimmer	•	•	•	•	•	•	•	•
Interior illumination:	Cargo room lamp	•		•	•	•	•		•
	Entry system with delayed fade			•		•	•		•
	Map reading spot lamps	•			•	•	•		•
Leather-wrapped:	Gear shift knob	•			•	•	$ \begin{array}{c} \\ \\ \\ \\ \\ \\ \\ \\ \\ \\ \\ \\ \\ \\ \\ \\ \\ \\ \\$	•	
	Steering wheel	•			•	•	•		•
One touch (up and c	down) power windows (all)			•	•	•	•		•
Overhead sunglass st	torage box	—			•	•	•		•
Paddle shift gear con	trol (auto only)	—			•	•	•		•
Mazda Radar Cruise	Control (MRCC) with Stop & Go <sup>1</sup>	•	•	•		•	•	•	•
Rear-view mirror with	h auto dimming function	—	•	•	•	•	•	•	•
Tachometer and elec	tronic odometer/ tripmeter	•	•	•	•	•	•	•	•
Tilt and telescopic ad	justable steering wheel	•	•	•		•	•	•	•
Trip Computer		•		•		•	•		•
Vanity mirrors (front)		•		•		•	•		•
Vanity mirrors (front)	with illumination	_	_	_	•	•	•	•	•

• = Standard, - = Not available.

1 Stop & Go function on Automatic model only. <sup>†</sup>Driver assist technology only and should not be used in place of skilled and safe driving practices. It is the driver's sole responsibility to monitor vehicle surroundings and conditions and comply with all applicable laws at all times.



Infotainment	G20 Pure	G20 Evolve	G20e Evolve	G20 Touring	G25 Evolve SP	G25 GT	G25 Astina	X20 Astina
8.8-inch widescreen colour display (Mazda Connect)		•	•	•		•		•
AM/FM tuner	•	•	•	•		•		•
Apple CarPlay <sup>®</sup> and Android <sup>™</sup> Auto	•	•	•	•	•	•	•	•
Bluetooth <sup>®</sup> hands-free phone and audio capability <sup>§</sup>					•	•		•
DAB+ digital radio	•				•	•		•
Multi-function commander control		•	•	•	•	•		•
Premium Bose <sup>®</sup> amplifier and speakers	—	—	—	—	—	—		•
Radio Data System (RDS) program information		•	•	•		•	•	•
Satellite navigation						•		•
Speakers (8)			•			•	—	_
Speakers (12)	—	—	—	—	—	—		
Steering wheel-mounted audio controls			•	•		•		•
USB-audio input port		•	•	•		•		•
Vision Technology*	G20 Pure~	G20 Evolve~	G20e Evolve~	G20 Touring~	G25 Evolve SP~	G25 GT~	G25 Astina	X20 Astina
360° View Monitor	$O^*$	$O^*$	•	$O^*$	$O^*$	O*	•	•
Cruising & Traffic Support (CTS)	$O^*$	$O^*$	•	$O^*$	$O^*$	O*	•	•
Driver monitoring	$O^*$	$O^*$		$O^*$	$O^*$	O*	•	•
Front Cross Traffic Alert (FCTA)	$O^*$	$O^*$	•	$O^*$	$O^*$	$O^*$		•
Front parking sensors	O*	$O^*$	•	$O^*$	$O^*$	O*	•	•

Infotainment	G20 Pure	G20 Evolve	G20e Evolve	G20 Touring	G25 Evolve SP	G25 GT	G25 Astina	X20 Astina
8.8-inch widescreen colour display (Mazda Connect)		•	•			•	•	•
AM/FM tuner	•	•	•	•		•	•	•
Apple CarPlay <sup>®</sup> and Android <sup>™</sup> Auto		•	•			•	•	•
Bluetooth <sup>®</sup> hands-free phone and audio capability <sup>§</sup>	•		•		•	•	•	•
DAB+ digital radio	•	•	•	•	•	•	•	•
Multi-function commander control		•	•			•		•
Premium Bose <sup>®</sup> amplifier and speakers	—	—	—	—	—	_		•
Radio Data System (RDS) program information	•	•	•			•	•	•
Satellite navigation						•		•
Speakers (8)		•	•			•	—	—
Speakers (12)	—	—	—	—	—	_		•
Steering wheel-mounted audio controls		•				•		•
USB-audio input port		•	•			•	•	•
Vision Technology*	G20 Pure~	G20 Evolve~	G20e Evolve~	G20 Touring~	G25 Evolve SP~	G25 GT~	G25 Astina	X20 Astina
360° View Monitor	$O^*$	O*	•	$O^*$	$O^*$	O*	•	•
Cruising & Traffic Support (CTS)	$O^*$	$O^*$	•	$O^*$	$O^*$	$O^*$	•	•
Driver monitoring	$O^*$	$O^*$		$O^*$	O*	$O^*$		•
Front Cross Traffic Alert (FCTA)	$O^*$	$O^*$	•	$O^*$	$O^*$	$O^*$	•	•
Front parking sensors	O*	O*	•	$O^*$	O*	O*	•	•

• = Standard, O = Option, - = Not available.

 $\sim$  Auto only.

\* Available as part of optional Vision Technology with auto transmission only.

§ Please check the compatibility of your device (particularly your mobile phone) with your Mazda Dealer as not all devices support connectivity or use all available features.




Safety and Security		G20 Pure	G20 Evolve	G20e Evolve	G20 Touring	G25 Evolve SP	G25 GT	G25 Astina	X20 Astina
360° View Monitor <sup>†</sup>		O*	$O^*$	•	$O^*$	O*	O*		•
Adaptive LED Headlights (ALH) <sup>†</sup>		-	—	—	—	_	—		•
Advanced keyless entry		-	_				•		•
Advanced keyless push-button engine start			•	•			•		
Airbags SRS:	Front (driver and passenger)		•	•			•		
	Side (front)		•	•			•		
	Curtain (front and rear)						•		
	Knee (driver)		•			•	•		•
Anti-lock Brakin	Anti-lock Braking System (ABS)		•				•		•
Blind Spot Moni	itoring (BSM) <sup>†</sup>						•		•
Childproof rear	door locks						•		•
Cruising & Traffi	c Support	$O^*$	$O^*$		$O^*$	$O^*$	$O^*$		•
Driver Attention Alert (DAA) <sup>+</sup>							•		•
Driver Monitoring		$O^*$	$O^*$		$O^*$	$O^*$	$O^*$		•
Dynamic Stability Control (DSC)							•		•
Electronic Brake-force Distribution (EBD) <sup>†</sup>							•		•
Emergency Brake Assist (EBA) <sup>+</sup>						•	•		•
Emergency Stop	Signal (ESS) <sup>†</sup>						•		•
Engine immobili	iser						•		•
Forward Obstruction Warning (FOW) <sup>†</sup>			•	•			•		•
Front Cross Traffic Alert (FCTA) <sup>+</sup>		O*	$O^*$	•	O*	O*	O*		
G-Vectoring Control Plus (GVC-Plus) <sup>†</sup>			•	•	•	•	•	•	•
High Beam Control (HBC) <sup>†</sup>			•	•			•	•	
High mount stop lamp		•	•	•	•		•	•	•

• = Standard, O = Option, - = Not available.

<sup>†</sup> Driver assist technology only and should not be used in place of skilled and safe driving practices. It is the driver's sole responsibility to monitor vehicle surroundings and conditions and comply with all applicable laws at all times.

\* Available as part of optional Vision Technology with auto transmission only.



Safety and Security	G20 Pure	G20 Evolve	G20e Evolve	G20 Touring	G25 Evolve SP	G25 GT	G25 Astina	X20 Astina
Hill Launch Assist (HLA) <sup>†</sup>						•		
ISOFIX child restraint anchor points and top tethers	•	•		•	•	•	•	•
Lane-keep Assist System (LAS) <sup>+</sup>	•	•			•	•	•	•
Left-hand-side convex (wide angle) exterior mirror	•	•			•	•	•	•
Parking sensors (front)	$O^*$	$O^*$		$O^*$	$O^*$	$O^*$	•	•
Parking sensors (rear)	•	•				•	•	•
Rear Cross Traffic Alert (RCTA) <sup>†</sup>							•	•
Remote central locking (2 transmitters)						•	•	•
Reverse camera	•	•			•	•	•	•
Seat-belt warning (front and rear)					•	•	•	•
Seat-belts (front) with pretensioners, load-limiters and height adjustable shoulder anchorages	•	•	•	•	•	•	•	•
Seat-belts 3-point lap-sash (all seats)	•	•			•	•	•	•
Side impact door beams	•	•			•	•	•	•
Smart Brake Support (SBS) with front pedestrian and cycle detection <sup>†</sup>	•	•	•	•	•	•	•	•
Smart Brake Support - Rear (SCS-R) <sup>†</sup>	•	•		•	•	•	•	•
Smart Brake Support - Rear Crossing (SBS-RC) <sup>†</sup>	•	•			•	•	•	•
Traction Control System (TCS)	•					•	•	•
Traffic Sign Recognition (TSR)					•	•	•	
Triple H safety construction with front and rear crumple zones	•	•	•	•	•	•	•	•
Tyre Pressure Monitoring System (TPMS)	•	•	•	•	•	•	•	•
Whiplash-minimising front seats	•	•	•	•	•	•	•	•

• = Standard, O = Option, - = Not available.

<sup>†</sup> Driver assist technology only and should not be used in place of skilled and safe driving practices. It is the driver's sole responsibility to monitor vehicle surroundings and conditions and comply with all applicable laws at all times.

\* Available as part of optional Vision Technology with auto transmission only.





#### For further information, visit mazda.com.au or Freecall 1800 034 411

All care is taken to ensure the accuracy of this brochure and availability of vehicles and features at the time of publication, however, to the extent permitted by law, Mazda Australia Pty Ltd will not be liable for any loss suffered or incurred by a purchaser or prospective purchaser if the content is inaccurate or not up to date, or if it withdraws any vehicles or features referred to in the brochure from the market. Specifications, features and model availability may vary from state to state and may change without notice. Please refer to mazda.com.au or consult your Mazda Dealer prior to placing an order to ascertain current information on model availability, specifications, options, features and prices. Mazda Australia Pty Ltd ABN 78 004 690 804. 211A Wellington Road, Mulgrave, Victoria 3170. Published March 2022. MAZ14974

