#### easy purchase options

#### Finance

SmartChoices, provided by GMAC Financial Services, is an array of automotive finance products designed to help the dream of driving a new Holden become a reality. Just select the product, term and payment structure that best suits your lifestyle and your Holden Dealer can provide more information.

#### Insurance

Holden Insurance offers a range of competitively priced insurance products, providing tailor-made protection, at whatever level of cover you need.

For more information, call the Holden Insurance hotline on 1300 784 026.

#### Holden Leasing

Businesses of all sizes are now accessing vehicle leasing options with Holden Leasing. We operate nationally through the Holden Dealer Network and our dedicated service and support team. Our people are responsive professionals who understand your business and what it means to deliver total fleet management solutions. To find out how Holden Leasing can help you, call us on (03) 9693 0400.

## Holden MasterCard

Holden MasterCard can assist you to get into a new Holden sooner. 10% of your credit card purchases go towards a Rebate of up to \$3,000 on your new Holden<sup>1</sup> (depending on model). That's up to \$1 saving on your new Holden for every \$10 spent. There are a range of extra features including up to 45 days interest free<sup>2</sup> on credit card purchases and a competitive interest rate. Apply<sup>3</sup> online at www.holden.com.au/mastercard, or call MasterCard's 24hr helpline on 131 200.

#### ownership benefits

#### Holden Service

With over 300 Holden Dealers, Holden can supply an enviable level of customer care. Our Service Network is one of the largest in the country. Only Holden Dealership technicians have access to regular Holden factory training and equipment.

### Holden New Vehicle Warranty

Every new Holden comes with a New Vehicle Warranty, covering your Holden for 3 years<sup>4</sup> or 100,000 kilometres, whichever comes first. This factory backed warranty covers items including the engine, transmission, interior and exterior components. Refer to your Owner's handbook or see your Holden Dealer for full terms, conditions and exclusions.

# Holden PLUS Extended Factory Warranty

Holden also offers Holden PLUS Extended Factory Warranty. Holden PLUS is a complete extension of your New Vehicle Warranty, giving you peace of mind because your car is factory backed for up to 3 additional years. The very same items covered under the New Vehicle Warranty will continue to be covered under Holden PLUS, without exclusion. Simply select a 1, 2 or 3 year Holden PLUS Extended Factory Warranty at the time you purchase your new Holden.

See your Holden Dealer or call 1300 308 062 for full terms and conditions.

### 24 Hour Roadside Assistance

Provided for the first one year of your new Holden's life<sup>4</sup>. Holden's Roadside Assistance is one of the most comprehensive roadside assistance packages with over 3000 Roadside Assistance patrols nationwide<sup>5</sup>. There to help with even the smallest service, the toll free Roadside Assistance hotline is always open, 1800 817 100.

#### For more information contac

Holden Customer Assistance on 1800 033 349 Monday to Friday 8am to 7pm or Saturday 9am to 1pm EST or visit www.holden.com.au holden.com.au



Holden Captiva

**go** to new heights

A word about this catalogue. We have tried to make this catalogue as comprehensive and factual as possible. However, since the time of printing some of the information you'll find here may have been updated. Also, some of the equipment shown or described through this catalogue may have been changed and / or is available at extra cost. Further, GM Holden Ltd, reserves the right to make changes at any time without notice, in prices, colours, materials, equipment and models. Your Holden Dealer has details, and before ordering, you should ask them to bring you up to date. No Holden Dealer or other person is authorised or permitted to give or make any statement, assertion or undertaking in relation to the quality, performance characteristics, descriptions or fitness for any purpose of any Holden product which is at variance with any written statement, assertion or undertaking on any of these subjects given or made by GM Holden Ltd ABN 84 006 893 232 in its published sales literature, and GM Holden Ltd does not accept any liability for any such unauthorised action. GM Holden Ltd has authorised dealers in many parts of Australia for the sale of service parts and the provision of service to owners of Holden's products. Every endeavour is made to ensure that such dealers carry adequate stocks of service parts, but GM Holden Ltd doesn't make any promise other than that contained in the New Vehicle Warranty given by GM Holden Ltd that such parts or service facilities will be available at any specific location or at any particular time. Express warranties offered for Holden products are subject to the conditions set out in all vehicle handbooks. Details also available from GM Holden Ltd on request. Copyright GM Holden Ltd. February 2007. emerystudio CAPT1006 AD12200

<sup>&</sup>lt;sup>1</sup> A total of \$3000 in the form of Holden Card 'Core Rebate' (plus additional 'Bonus Rebate' accumulated via the Partner Program) accrued over a maximum of five years may be applied per eligible vehicle purchased. Vehicle sales for which a fleet allowance is paid are not eligible for Holden MasterCard Rebate. Earning and redemption of Rebate towards a new Holden is subject to the Holden Card Rebate Program Rules. <sup>2</sup> The interest-free period applies where the card account is fully paid by the due date each month. <sup>3</sup> Applications are subject to Westpac's normal lending criteria. <sup>4</sup> From date of first registration. <sup>5</sup> In remote or sparsely populated areas you may experience delay in obtaining Roadside Assistance. Refer to the Roadside Assistance brochure in your glovebox for full terms and conditions











# A superbly realised cabin

It's an easy climb into the driver's seat, but the views from Captiva are breathtaking.

Ahead, there's more road than you could ever hope to see from a sedan. In front, a dash of style and substantial thoughtfulness. And all around you, the wide open spaces and craftsman-like attention to detail of the superbly realised cabin.

Fusing classic and modern design cues, Captiva displays primary driver information via a cluster of easy-to-read analogue instruments, and faultless logic in the dramatic cascade of its centre console controls – close for easy reach, large for easy grip and clearly defined for ease of operation, they make it easy to adjust your driving environment without losing focus on the road.

Driving safety is further enhanced by steering mounted paddles, which allow you to operate Captiva's MP3 compatible CD audio system and cruise control without taking your hands from the wheel. Controls for lamps, indicators, door and tailgate locks, wipers, side mirrors and windows are also placed intuitively and within easy reach.

Numerous other features are also close at hand, including vanity mirrors, map lamps, sunglasses holder and adjustable headrests for the driver and front passenger; three 12-volt power outlets; load tie-down hooks in the cargo area; and a plethora of on-board storage compartments. All standard across all models.

Setting new standards in value for money, the five seat Captiva SX also includes air conditioning, while the seven seat CX, includes air conditioning and a six speaker, six CD audio system.

Anything but standard, the luxurious Captiva LX and sports luxury Captiva MaXX also include a six CD audio system, plus twin-needle stitched leather faced seating, leather wrap steering wheel, eight way power driver's seat with adjustable lumbar support, electronic climate control and multi-function driver information display – the whole box and dice.

Designed to please. Built to last. Inside and out. On road and off. Holden Captiva takes sports utility motoring to new heights in every way.

Captiva LX









Captiva MaXX

# Safety

From simple yet critical features – like large side mirrors, lap/sash seatbelts for every seat position, anchorages for three child restraints and childproof rear door locks - to advanced active and passive safety technology, Captiva goes to new heights to help prevent collisions and protect you from injury in the event of collision.

### **Active safety**

To help make your every journey as safe as it is enjoyable, Captiva monitors on-road dynamics every moment that you're driving. Everything from the vehicle's speed, lateral acceleration and rotation, to the steering wheel angle and brake force you apply.

When normal tolerances are exceeded, one or more active safety systems initiate non-intrusive counter measures to help you retain maximum control of the vehicle.

Co-ordination of active safety features Fully co-ordinated and tightly integrated, new Captiva's active safety systems provide you with 360° support:

- Active Rollover Protection (ARP) and Electronic Stability Program (ESP®) assist you during turning, cornering and lane changes.
- The Traction Control System (TCS) works with Captiva's Active All Wheel Drive to reduce wheel slip when accelerating.
- The Anti-lock Braking System (ABS), Brake Assist (BA) and Electronic Brakeforce Distribution (EBD) help you stop as quickly as possible.

ARP Active Rollover Protection Should it detect excessive body roll during cornering or a lane change, ARP applies braking to each wheel as required, with extra brake force directed to those wheels with the most grip. The vehicle's speed reduces, and with it, the amount

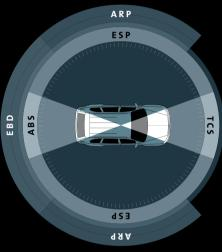
ESP® Electronic Stability Program ESP® constantly compares the vehicle's movements with the steering wheel angle to determine if the vehicle is moving in the direction you intend. If skidding appears imminent, ESP® applies brake pressure to individual wheels as appropriate and, if necessary, trims engine power. This dramatically increases turning and cornering safety, especially in 'evasive action' situations.

TCS Traction Control System TCS is designed to minimise slippage during acceleration. If either front wheel has insufficient grip, TCS works in conjunction with Captiva's Active All Wheel Drive system to adjust drive force, front/rear torque distribution and brake force accordingly. It reduces wheel spin when accelerating on wet and icy roads, and also in 'split' conditions, such as when a vehicle has two wheels on bitumen and two on a gravel verge.

**ABS** Anti-lock Braking System If wheel 'lock up' is detected under forceful braking, ABS momentarily reduces brake pressure at the affected wheel(s). This improves braking efficiency – reducing stopping distances on most surfaces – and helps the vehicle to remain steerable and directionally stable

**BA** Brake Assist In emergency braking situations, few drivers actually press the brake pedal firmly enough to achieve adequate braking performance. BA is designed to sense how fast you hit the brake pedal in an emergency, and increases braking pressure to achieve the best possible braking performance.

**EBD** Electronic Brakeforce Distribution When a vehicle brakes, weight transfers to the front wheels. By regulating the brakeforce applied to each wheel, EBD helps ensure the best possible balance between front and rear brakes, which helps minimise stopping distances.



So what if You have to avoid an unexpected obstacle in the road, end up with two wheels on the gravel verge then need to brake suddenly. Detecting excessive body roll, ARP brakes all four wheels, with extra force applied to the front

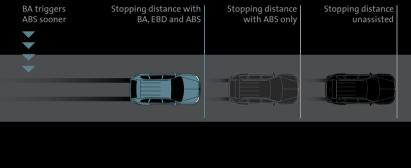
outside wheel; the rear left wheel is then braked

momentarily by the ESP® to counter understeer.

TCS reduces torque to the left front wheel to reduce slip, while AWD directs a proportion of torque to the rear wheels to increase grip.

ESP® brakes the front right wheel momentarily and reduces engine power to all four wheels to correct oversteer, and AWD directs all engine torque to the front wheels.

Sensing an emergency stop, BA initiates maximum brakeforce, ABS improves brake efficiency and EBD achieves the best possible front/rear brake balance.



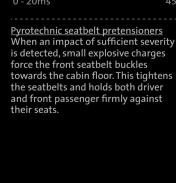
# Passive safety

In an accident, it's the impact energy of the collision versus your vehicle's safety systems. That's why Captiva puts all these features on your side:

- Dual front airbags
- Full length curtain airbags on Captiva CX, LX and Captiva MaXX\*
- Front and rear crumple zones
- Multiple load paths to channel impact energy away from the vehicle's high strength steel safety cell
- A petrol tank mounted forward of the rear axle
- Reinforced front doors, B pillars and rear section

Co-ordination of passive safety features Captiva uses forward and side sensors to detect the direction and severity of a collision, then co-ordinates and deploys, if necessary, the appropriate safety measures – all in just a few thousandths of a second. Which is roughly the same time it takes to snap your fingers.

- 1 Standard driver and front passenger airbags
- 2 Curtain airbags
- 3 Front seatbelt sash height adjustment and front seatbelt force limiter
- 4 Pyrotechnic front seatbelt pre-tensioners
- 5 Childproof rear door locks
- 6 Three rear seat child restraint anchorages
- 7 Rear Park Assist (accessory)











0 - 20ms

45 - 55ms

60 - 65ms

Front airbags For maximum protection in certain frontal collisions, Captiva will deploy front airbags for the driver and passenger

Curtain airbags

Full length curtain airbags\* provide head and upper body protection for front seat occupants and left and right second row passengers in certain side-on collisions.



**Load limiters** Following airbag deployment, load limiters unspool the front seatbelts incrementally to minimise the risk of seatbelt related injury.

85ms +

Pedal safety

In a severe frontal impact, the brake pedal detaches to help prevent lower limb injury to the driver. Further protection to the driver is provided by an energy-absorbing knee guard.

Height adjustable rear seat head restraints For greater protection against whiplash injuries caused by rear collisions, second row passengers are able to adjust the position


Height adjustable lap/sash

of their head restraints.

To maximise seatbelt effectiveness, the driver and front passenger can each lower or raise their seatbelt sash to ensure it sits correctly in the point between their neck and the point of their shoulder.

\*Curtain airbags are standard on and optional on Captiva SX. ESP® is a registered trademark of

Diagrams not to scale



# **Power**

Two exceptional new engines. One endlessly exhilarating driving experience. Whether you have the 3.2 litre Alloytec V6 petrol engine under the bonnet of your Captiva, or the 2.0 litre Common Rail Turbo Diesel, you can look forward to motoring that's every bit as free-spirited as you are.

### Alloytec V6

Holden's legendary Alloytec range includes some of the most sophisticated and advanced production engines ever manufactured in Australia. And the all new, high output 3.2 litre Alloytec V6 - purposedesigned for Captiva - is no exception.

Maximum power: 167/169kW^ Maximum torque: 297Nm Maximum driving pleasure guaranteed thanks to an array of performanceenhancing technology:

- Aluminium construction means a better power-to-weight ratio, and also allows the engine to withstand higher combustion temperatures for optimal efficiency and minimal emissions.
- Dual continuous variable cam phaser and a variable intake manifold improve performance and torque, while at the same time reducing fuel consumption.
- Electronic Throttle Control, for improved launch and sportier acceleration with optimal fuel efficiency.
- Adaptive spark control, enabling the engine to run with maximum efficiency on either unleaded or premium unleaded fuel (91 or 95 RON).
- A transverse, four point neutral torque axis mounting system to minimise engine noise and vibration, especially when idling.
- Euro IV compatibility means exhaust emissions are below that currently required by Australian legislation.

On road or off, with its extra wide torque curve and effortless, sports-like response across a broad range of revs, the Alloytec V6 will never miss an opportunity to delight the driver

^ Maximum power output is 169kW for Captiva SX, CX and LX models; and 167kW for Captiva MaXX

Power and Torque figures as per ECE regulations using 95 RON fuel

5-speed automatic transmission with **Active Shift Control and Active Select** (standard on all petrol models) Complete with Active Shift Control, which monitors the way you drive and adapts shift ranges accordingly, this 5-speed automatic transmission delivers fast, virtually seamless gear changes, and is the perfect mate to Captiva's 3.2 litre Alloytec V6.

For a more hands on driving experience, you also have the option to engage Active Select, which allows you to manually power up and down Captiva's exquisitely spaced gear ratios.



### **Common Rail Turbo Diesel**

New era diesel technology for a new generation of savvy SUV drivers, Captiva's Common Rail Turbo Diesel engine offers all the benefits of diesel power with none of the traditional downsides.

Quiet. Smooth. Responsive. Reliable. Incredibly fuel efficient. Euro IV emission standard compliant. The 2.0 litre four cylinder delivers potent turbocharged performance with enormous torque on tap from low revs through to high. Hill ascents, overtaking and towing couldn't be easier or more enjoyable.

It's the state-of-the-art common rail fuel delivery that makes the difference. By keeping fuel under constant pressure within the engine system, it enables electronic fuel injectors to release precisely the right amount of fuel into the engine cylinders at precisely the right time.

This results in vastly more efficient fuel combustion, producing an enormous boost in engine torque and power across a wide rev range, plus substantially reduced engine emissions.

All of which helps explain why common rail diesel is the fastest growing engine technology in the world. Just as numbers like these explain why Captiva's new turbo diesel is likely to attract the same interest in Australia:

- Maximum power of 110Kw at 4000rpm
- Maximum torque of 320Nm at 2000 rpm
- 24% more fuel efficient than Captiva's Alloytec V6\*
- 25% less CO₂ emissions than Captiva's Alloytec V6^
- \* Captiva Diesel 2.0 litre auto compared
- Fuel consumption figures based on

Power and Torque figures as per ECE regulations

5-speed automatic transmission with **Active Shift Control and Active Select** (optional on SX, standard on CX and LX diesel models)

Captiva's 5-speed automatic transmission is equally at home as the turbo diesel's running mate, and its gear changes just as precise and silky smooth.

5-speed manual transmission (SX only) If your choice of Captiva is an SX, and your preferred engine is the Common Rail Turbo Diesel, you have the option of completing your Captiva powertrain with a short throw, sweet shifting 5-speed manual transmission.

It's the ultimate way to experience the turbo diesel's seemingly endless torque



Engine hardware varies

## All Wheel Drive

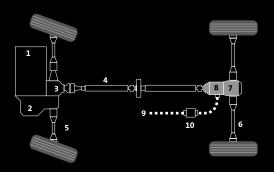
**AWD** Active All Wheel Drive Captiva's Active All Wheel Drive System automatically divides engine torque instantly and seamlessly between the front and rear wheels, depending upon driving

Normally, Captiva is driven from the front wheels only, resulting in greatly improved fuel economy compared with traditional four wheel drive systems. However, the moment the vehicle's sensors detect a situation where four wheel drive would be preferable, up to 50% of engine torque is directed to the rear wheels.

As a result, the vehicle's full power is transferred to the road, even in tight corners, during hill starts or on slippery surfaces, such as wet or icy roads.

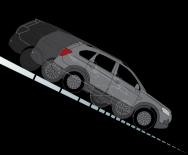
Captiva's Active All Wheel Drive is also fully integrated with the vehicle's Electronic Stability Program and Anti-lock Braking System and can be deployed automatically to counteract vehicle instability in a range of situations.

- 2 Transmission
- 3 Power Transfer Unit (PTU)
- 4 Cardan shaft
- 5 Front axle 6 Rear axle
- 7 Rear Drive Module (RDM)
- 8 Electromagnetic clutch 9 Data bus connection
- 10 Control unit



**DCS** Descent Control System Activated with the touch of a button. Captiva's Descent Control System uses engine control and automatic braking to limit downhill speed.

A pre-requisite for any truly capable off-roader, it enables smooth, controlled hill descents and allows drivers to concentrate primarily on steering.





This is where the fun begins. Where sports utility motoring heads to bold new heights. Where you belong. Easy to get into, impossible to walk away from, Captiva SX combines head-turning good looks with a practical yet stylish five-seat interior, V6 or turbo diesel power and the very latest in engine, transmission and safety technology. Capable off road. Sedan-like on road. Never has there heen a better value for money SLIV been a better value for money SUV.

- Standard features include:

   3.2 litre high performance V6 Alloytec engine, or

   2.0 litre Common Rail Turbo Diesel engine

   5-speed automatic transmission with Active Select and adaptive shift control, or

   5-speed manual transmission (Diesel only)

   Seating for five, with fold-flat second row seats

   Driver and front passenger airbags (with optional curtain airbags)

   Air conditioning with particle filter

   4-speaker stereo with in-dash CD, MP3 compatibility and radio

   17 inch, five-spoke alloy wheels

   Active All Wheel Drive

   Cruise control



Hard wearing cloth trim seats combine comfort and practicality with contemporary style.



The SX lets you team Captiva's Common Rail Turbo Diesel with a sweet shifting 5-speed manual transmission for maximum driving pleasure.



Rain or shine, the under floor wet and dry storage compartments help you keep Captiva SX clean and tidy.



Captiva's remote key lets you lock and unlock all four doors, fuel filler door and/or the tailgate window.



For added convenience, you can open the tailgate window on Captiva SX, CX and LX independently of the tailgate.





Places to see? People to go with? Captiva CX gives you the capacity to seat seven in real comfort and the power to take them off-road. All in a vehicle no larger than the average sedan, but infinitely more rewarding to drive. In Captiva CX, everyone can come along for the ride – and enjoy it.

- 3.2 litre high performance V6 Alloytec engine, or
- 3.2 litre high performance V6 Alloytec engine,
   2.0 litre Common Rail Turbo Diesel engine
   5-speed automatic transmission with Active Select and adaptive shift control
   Seating for seven, with fold-flat second and third row seats
   Driver and front passenger airbags, plus curtain airbags
   Air conditioning with particle filter
   6-speaker stereo with six-disc in-dash CD,
   MP3 compatibility and radio

- MP3 compatibility and radio

   Centre console with dual lid and

Centre console with dual lid and sliding armrest
 17 inch, six-spoke alloy wheels
 Level Ride Suspension
 Active All Wheel Drive
 Cruise control
 Electronic Stability Program (ESP®) incorporating:

 Anti-lock Braking System (ABS)
 Electronic Brakeforce Distribution (EBD)
 Brake Assist (BA)



Steering mounted paddles let you operate Captiva's intuitive cruise control without taking your hands from the wheel.



With a flick of the wrist, Captiva's Active Select lets you switch from automatic to manual gear shifting.



The split folding second and third row seats on Captiva CX give you the flexibility to carry seven in comfort, or a small mountain of cargo.



With three 12-volt outlets located throughout the cabin, Captiva has the power to operate all your personal and vehicle accessories.



Smart storage solutions abound within the Captiva's clever cabin – some are large, others are compact, all are close at hand and easily accessed.



Family limousine. Mobile five-star resort.

Journey and destination rolled into one. The new Captiva LX is not just a step up, it's a whole new class of SUV. Leather trim faced seating for seven. Space for up to 1,565 litres of cargo. Every time you drive, your every need anticipated and catered for in luxury and exhilarating style. The LX is more than an SUV, it's a way of life.

- Standard features include:

   3.2 litre high performance V6 Alloytec engine, or

   2.0 litre Common Rail Turbo Diesel engine

   5-speed automatic transmission with Active
  Select and adaptive shift control

   Double-stitched, leather trim faced seating for
  seven, with fold-flat second and third row seats
- Electronic climate control with air conditioning and air quality sensor
   8-speaker stereo with six-disc in-dash CD, MP3 compatibility and radio
   Multi-function driver information display, complete with electronic compass
   Centre console with dual lid and sliding armrest
   18 inch, seven spoke alloy wheels
   Level Ride Suspension
   8-way adjustable power driver's seat
   Leather wrap steering wheel
   Front and rear fog lamps
   Roof rails



Twin chrome oval exhaust tips and the stylish rear decorative skid plate ensure Captiva is as distinctive and recognisable from behind as it is from the front and side.



Integrated into the centre second row seat is a convenient fold down armrest, which also doubles as a discreet storage box.



While Captiva's climate control system is keeping you and your passengers cool on hot days, its cooled glovebox will be doing the same for your drinks and travel snacks.



The eight speaker, six disc audio system in Captiva LX plays CDs, MP3 tracks and also includes an auxiliary input jack for MP3 player connectivity.



In addition to displaying electronic climate control settings, the driver information display on Captiva LX includes a handy electronic compass.



The eight way adjustable leather trim faced power driver's seat makes it easy for you to find your perfect driving position.





Same DNA. Different SUV. With its elegant, same DNA. Different SUV. With its elegant, sports-inspired exterior, sports-tuned ride and handling and luxurious, cockpit-like interior, the new Captiva MaXX sets a stunning new benchmark in high performance sports utility motoring. At home in the fast lane. At ease on and off the road less travelled. With room for five adults and a capacity to delight beyond all expectation, this is truly a Heldon to be held. expectation, this is truly a Holden to behold.

Standard features include:

- Standard features include:

   3.2 litre high performance V6 Alloytec engine

   5-speed automatic transmission with
  Active Select and adaptive shift control

   Double-stitched, leather trim faced seating for
  five adults, with fold-flat second row seat

   Driver and front passenger airbags, plus
  curtain airbags

   Electronic climate control with air quality sensor

   7-speaker stereo with six-disc in-dash CD,
  MP3 compatibility and radio

   Multi-function driver information display

   Centre console with dual lid and sliding armrest

   Storage tray under the front passenger seat



The leather wrap steering wheel ensures maximum grip, while the steering mounted controls enable you to operate the sound system without moving your hands from the wheel.



The eight way power driver's seat in Captiva MaXX enables fingertip control of slide and recline adjustment, plus individual height control of the front and rear cushions.



Captiva's intuitive climate control operation allows you to set the cabin environment instantly and precisely to your exact requirements.



The concealed tray under the front passenger seat is just one of two dozen storage spaces and compartments provided within the meticulously designed cabin.



, engine		exterior/interior		exterior/interior (continued)		safety/security	
	×		×		×		
	X X X &	_	X X X		X X X		× × ×
engine and transmission		wheels		driver		occupant safety	
3.2 litre High Performance Alloytec V6 petrol engine with	• • • •	17"x7" 5 spoke alloy wheels.235/60 R17 102H (road biased) tyres (4		Steering wheel height and reach adjust	• • • •	Driver and front passenger airbags (full size)	• • •
5-speed automatic transmission with Active Select  2.0 litre common rail turbo diesel engine with	•	17"x7" 6 spoke alloy wheels.235/60 R17 102H (road biased) tyres (4	-	Leather wrap steering wheel	• •	Curtain airbags	0 0 0
5-speed manual transmission	•	18"x7" 7 spoke alloy wheels.235/55 R18 100H (road biased) tyres (4		Cruise control	• • • •	Front seatbelt sash height adjust	• • •
2.0 litre common rail turbo diesel engine with	0 • •	18"x7" 5 spoke alloy wheels. 235/55 R18 100H (road biased) tyres (4		Power mirrors	• • • •	All seatbelts retracting lap/sash	• • •
5-speed automatic transmission with Active Select		16"x6.5" steel spare wheel. 215/70 R16 100T	• • • •	Heated mirrors with auto off function and side turn signal	•	Pyrotechnic front seatbelt pretensioners	• • •
Active All Wheel Drive (AWD)	• • • •	Alloy wheel lock nuts	A A A A	Variable intermittent road speed sensitive wipers	• • • •	Front seatbelt force limiter, controls maximum force on chest	• • •
control and handling		autorior		Rear window wiper/washer	• • • •	Child proof year deep leeks	• • •
Rack and pinion power steering		exterior  Wheel arch mouldings		Variable instrument dimming	A A A A	Child-proof rear door locks	• • •
wheel disc brakes, front and rear ventilated		Side fender vents	• • • •	Rear Parking Sensors  Audible warning if headlamps left on		cocurity	
-channel Anti-lock Braking System (ABS)	• • • •	Front fog lamps	• •	Driver Information Display	• • • •	security  Radio frequency remote key operates:	
lectronic Brakeforce Distribution (EBD)		Rear fog lamps		Digital clock	• • •	Interior lighting	-
Brake Assist (BA)		Rear reflectors	• • • •	Bluetooth mobile phone kit	A A A A	Central locking for keyless entry	-
Traction Control System (TCS)		Centre high-mount stop lamp	• • • •	Portable satellite navigation (Global Positioning System)	A A A A	Tailgate	_
Electronic Stability Program (ESP®)	• • • •	Anti-corrosion protection	• • • •	Trip Computer	•	Fuel filler door	_
Descent Control System (DCS)	• • • •	Side steps	A A A		•	Key has security code	• • •
ctive Rollover Protection (ARP)	• • • •	Headlamp protectors	A A A A	sound system		Engine immobilised automatically when key removed from ignition	
our-link Independent Rear Suspension (IRS)	• • • •	Bonnet protector	A A A A	AM/FM stereo electronic tune radio. Four speakers	•	Audible warning if key left in ignition and driver's door opened	• • •
evel Ride Suspension (petrol)	• •	Metallic paint	0 0 0 0	AM/FM stereo electronic tune radio. Six speakers	•	to exit	
evel Ride Suspension (diesel)	• • •	Towing mirrors	A A A A	AM/FM stereo electronic tune radio. Eight speakers	•	Radio security PIN coding	• • •
		Chrome exhaust tips	•	AM/FM stereo electronic tune radio. Seven speakers	•		
		Licence plate frames, standard height or slimline	A A A A	Sound system remote controls on steering wheel		road safety	
		Nudge bar	A A A A	Single disc in-dash CD player. MP3 compatible	•	Warning triangle for roadway	A A A
		Insect screen	A A A A	6 disc in-dash CD player. MP3 compatible	• • •	First aid kit	A A A
		Moulded mudflaps, front	A A A A	Auxiliary input jack for external music sources	• • •	Anti zap Jumper leads	A A A
		Moulded mudflaps, rear		Radio antenna in rear side window glass	• • •		
		Silver decorative skid plates, front and rear	• •	Roof mounted radio antenna	•		
		cabin comfort		storage and cargo			
I		Air conditioning with particle filter	• • • •	Hot/cold cup holder	A A A A		
		Electronic climate control. Auto/manual mode. Air quality sensor	• •	Glovebox cooling	• •		
		Power windows, front and rear	• • • •	Dashtop storage compartment	• •		
		Overhead DVD player	A A A A	Dashtop storage compartment with lid	•		
		Cigarette lighter and ashtray	A A A A	Centre console compartment with lid	•		
		Vanity mirror, driver and front passenger with cover	• •	Centre console compartment with dual lid and sliding armrest	• • •		
		Vanity mirror, driver and front passenger. Illuminated, with cover	• •	Front and rear door storage bins	• • • •		
		Centre dome lamp	• • • •	Sunglasses holder	• • • •		
		Front reading lamps	• • • •	Coat hooks	• • • •		
		Cargo area lamp	• • • •	60/40 split fold 2nd row rear seat back	• • • •		
		Tinted windows	• • • •	Wet/dry storage compartment	•		
		Front passenger and 2nd row overhead folding assist handles	• • • •	12 Volt power outlet, front, 2nd row and cargo compartment			
		Black still plates	• • •	Car fridge – 31 litres	A A A A		
		Stainless steel sill plates  Carpeted floor mats, front and rear	• A A A A	Rear cargo organiser  Cargo safety barrier	A A A A		
		Carpeted floor mats, triont and rear  Carpeted floor mats, third row rear	A A A A	Flexible cargo tie-down net	A A A A		
		Rubber floor mats, front and rear	A A A A	Load tie-down strap kit	A A A A		
		Slimline front and rear weathershields	A A A A	Cargo liner	A A A A		
		Similine Horic and Tear weathershields	A A A A	Cargo entry protector	A A A A		
		seating		Roof rails	• •		
		Seating capacity	5 7 7 5	Roof cross bars	A A A A		
		Seat trim in full cloth	• •	Roof mounted tray with spare wheel carrier	A A A A		
		Leather faced seat trim	• •	Roof mounted bike carrier	A A A A		
		Seat inserts, lambswool	A A A A	Roof mounted ski carrier. Scissor-type or universal	A A A A		
		Seat inserts, protective fabric	A A A A	Roof pod	A A A A	and the dead	
		Electric 8-way adjustment of driver's seat	• •	Rear cargo tray	A A A A	• standard	
		Slide. Cushion tilt. Height. Recline		Tailgate window opens for quick access, using remote Power Key	• • •	o optional	
		Fold-flat 2nd row seat	• • • •	or button on driver's door		A Holden accessory	
		Fold-flat 3rd row seat	• •	Cargo blind	A A A A	Company the control of the control o	
		Fold-down 2nd row seats allowing access to 3rd row seats	• •	Tow ball cover	A A A A	Some accessory items may not be available at start of sales. Contact your Holden Dealer for more information regarding	
		Two height adjustable 2nd row seat head restraints	• •	Towing package (refer specifications)	A A A A	availability and pricing	
		Three height adjustable 2nd row seat head restraints	• •				

Storage tray under front passenger seat

# technical specifications

_					
	167kW/169kW, 3.2 litre high performance Alloytec V6 engine		110kW, 2.0 litre variable geometry common rail turbo diesel engine		
Engine	3.2L 60-degree Double Overhead	'	In-line SOHC 16 valve 4 cylinder. Cast iron aluminium.		
	cylinder. Sequential fuel injection. High energy, distributorless		High pressure. Direct injection. Variable Geometry		
	ignition. Twin knock control sensors with individual cylinder adaptive control. On-board diagnostics. Electric cooling fan.		Turbocharger. Charge Air Cooler. Diesel particulate filter		
	Stainless steel exhaust. Low restriction air intake with acoustic				
dampening chambers. Continuously variable camshaft phasing					
	for inlet and exhaust cams. Variable intake manifold. Coil-on-plug				
Capacity (cc)	3195		1991		
Compression ratio (:1)	10.3		17.5		
Maximum power (ECE, kW)#	kW)# SX, CX, LX: 169 @ 6600rpm MaXX: 167 @ 6600rpm		110 @ 4000rpm		
Maximum torque (ECE, Nm)#	SX, CX, LX: 297 @ 3200rpm MaXX: 297 @ 3200rpm		320 @ 2000rpm		
Gear ratios	5sp Auto		5sp Auto	5 sp Man	
1st	4.575		4.575	3.820	
2nd 2.979		2.979	1.970		
3rd	1.947		1.947	1.304	
4th 1.318		1.318	0.971		
5th	1.00		1.00	0.767	
Final drive ratio	2.700		2.397	4.357	
Fuel economy (L/100km)^	SX CX IX-11.5	MaXX·11.6	8.7	7.6	

<sup>#</sup> Figures as per ECE regulations

	SX CX LX MaXX							
	3A_CA_LA_Maxx							
Recommended petrol octane rating	91 (ULP) 95 (PULP for slight	tly higher performance)						
Fuel tank (L)	65							
All Wheel Drive (AWD)	The All Wheel Drive system is 'Active Torque On Demand'. An electronically controlled electro-hydraulic differential en							
	possible torque distribution between the front and rear axles. As driving conditions dictate, the rear axle is employed via an electronically controlled electro-magnetic coupling to give increased traction. The torque split ratio between front and rear wheels is variable in real time depending on the driving conditions							
Brakes	Four wheel disc. Ventilated discs – front and rear							
Anti-lock Braking System (ABS)	4-channel, 4 sensor							
Traction Control System (TCS)	When sensors detect imminent wheel spin, engine torque is reduced. If one wheel starts to spin, braking is applied to transfer torque to the wheel(s) with better traction							
Brake Assist (BA)	Provides additional braking assistance by allowing the driver to reach the ABS threshold sooner and therefore help to reduce stopping distances			eshold sooner and therefore				
Electronic Stability Program (ESP®)	Assists the driver in emergency situations by providing correction to the intended vehicle path, which may help the dri to avoid obstacles and reduce slides. This is accomplished via individual brake application and engine torque control. ESP is a registered trademark of Daimler Chrysler AG							
Descent Control System (DCS)	Utilises the active braking capability of the ESP® to maintain a controlled speed when travelling down hill							
Active Rollover Protection (ARP)	ARP is designed to reduce t	he risk of rollover when lane	e changing and cornering; w	vorking in conjunction with the ESP® system				
Suspension	Front: MacPherson Strut, gas pressurised dampers, stabiliser bar Rear: Independent four-link, gas pressurised dampers, stabiliser bar							
Level Ride Suspension	Self contained load-sensitive rear shock absorbers that automatically adjust to load and road conditions							
Steering	Rack and pinion power steering							
Brakes	Front Diameter: 296mm		Rear Diameter: 303mm					
Track (mm)	Front: 1562		Rear: 1572					
Turn circle (kerb to kerb, m)	SX, CX, LX: 11.5		MaXX: 12.4					
Wheelbase (mm)	SX, CX, LX: 2707		MaXX: 2707					
Exterior dimensions (mm)	Length Width (excluding mirrors)		Width (including mirrors) Height					
SX, CX, LX MaXX	4637 4570	1849 1850	2110 2085	1720 1700				
Ground Clearance (mm)	SX, CX, LX: 200	MaXX: 200	2063	1700				
Off road (degrees)	Approach angle	Departure angle	Breakover angle					
SX, CX, LX	24.4	22.2	17.8					
MaXX	24.2	23.3	17.8					
Interior dimensions (mm)	Leg	Shoulder	Head	Hip				
SX, CX, LX Front SX, CX, LX Rear	1036 939	1454 1455	1026 1017	1349 1357				
MaXX Front	1036	1424	1026	1338				
MaXX Rear	939	1422	1003	1344				
Roof Load (kg)	SX, CX: 50	LX, MaXX: 75						
Cargo volume seats up/folded (L)	SX (5 seats)	CX, LX (7 seats)	MaXX (5 seats)					
all seats up right	465	85 465	430					
3rd row seats folded all rear seats folded	- 465 930 930		- 865					
front passenger, all rear seats folded	1565 1565		n/a					
Towing (kg)	750kg unbraked 2000kg braked		Diesel Automatic: 1700kg braked					
Service	3,000km (at no cost) inspection, 15,000km then every 15,000km or 12 months, whichever comes first.							
	Holden Dealer 'Tech 2' computerised analysis available for engine management system							

<sup>•</sup> Fuel consumption figures based on ADR 81/01 tests. These figures are provided to assist you in comparing the fuel consumption of Captiva with other vehicles. The actual fuel consumption will depend, however, on many factors, including your driving habits, the prevailing conditions and your vehicle's equipment, condition and use

vehicle dimensions trims and colours

