





There's no mistaking the new Holden Rodeo. On the road it looks sharper, more imposing and more capable than ever. With its aggressive new front end, bold new headlights and distinctive wheel arches, Rodeo stamps its individuality and authority from the word go.

Passenger vehicle layout and spaciousness ensure the view from behind the wheel is just as impressive. New dashboard, instruments and controls. New deep bolstered seating for comfort and support on even the longest journey. New sophisticated colour scheme. All available across the range.

Biggest news of all is the all new Common Rail Turbo Diesel – the most powerful diesel production engine ever fitted to Rodeo. A new stablemate for the grunty 3.6 litre Alloytec V6 and economical 4-cylinder petrol workhorse, its 120kW maximum power output is a massive 25% higher than its predecessor, and its 360Nm maximum torque an astounding 29% higher\* Teamed with all new 5-speed manual and 4-speed automatic transmissions, it delivers effortless driving and a colossal three tonne braked towing capacity on all diesel 4x4 variants.

What hasn't changed – and will never change – is Rodeo's appetite for the tough stuff. Built like a truck, Rodeo is just as uncompromising and unstoppable as it's always been. And still as nimble to drive – on road and off.

Go tough in a Rodeo or do it tough. With 26 combinations of model, ride height, seating capacity, powertrain and body to choose from, finding the commercial vehicle that fits your exact needs has never been easier.

LT Crew Cab 4x4 pickup Turbo diesel engine Tornade Red 16" Alloy wheels



# Go tough



No job too big. No job too tough. When you go to work in a Rodeo 4x2, you're ready to take on anything.

The vehicle's chassis strength is phenomenal. Courtesy of the additional rear cross member that increases torsional rigidity and more evenly distributes payload forces across the chassis, this inherent strength allows for a longer wheel base on all cab chassis models, and enables fitment of larger customised trays and greater vehicle flexibility.

Rodeo pickups have an equally strong reputation. And little wonder. The tubs are built using an ultra durable three-piece construction method, and the rear tailgates designed with a robust three-piece hinge, and steel rods instead of cables.

Rodeo takes a tough stand on corrosion, too. Floor panels and other undercarriage areas are treated with a highly resistant double-sided galvanisation. Undercoating and wax injection are also utilised which, in addition to limiting the risk of corrosion, combine with the vehicle's other noise, harshness and vibration reduction technologies to maximise ride quietness.

Primary industry. The building trades. Mining. Manufacturing. Maintenance and repairs. Spares and supplies. The needs vary, but not the nameplate. If there's a tough job to be done – city or country, day or night – you'll find a Rodeo 4x2 on site or in sight, making light work of the hard going.

RODEO

DX Single Cab 4x2 chassis 4-cylinder petrol engine Alpine White 14" Steel wheels

**Optional accessories** Holden endorsed tray

# Go anywhere

Your work may or may not rely on Rodeo's 4x4 capabilities, but there's a lot more to life than work. So when the job is done, you'll find Rodeo 4x4 also makes the perfect go anywhere travelling companion.

Need to go where the roads don't for the weekend? Count on your Rodeo 4x4 to get you there safely. With limited slip differential, push-button Shift on the fly, choice of 4-low, 4-high and 2-high gearing, plus its high ground clearance and generous entry and departure angles, Rodeo 4x4s have all the four wheel drive features you expect from a hard core off roader.

Want to take your boat as well? With Holden's new Common Rail Turbo Diesel, your Rodeo 4x4 will haul three tonnes\* worth of your favourite toys without even raising a sweat. Up hills. Down valleys. Through streams. You handle the steering, Rodeo will handle the load.

Like to bring your four best mates, too? Plus supplies? In a Rodeo Crew Cab pickup, there's ample room for five adults to travel in real comfort, wide rear doors that make it easy to get in and out, and a mountain of room in the tub for all of life's necessities – like fishing rods, camping gear, a portable fridge and even a change of clothes.

And if you decide to make your Rodeo 4x4 an LT, so much the better. Because no matter how much you rough it once you arrive, the trip there and back will be first class all the way.

	Braked towing capability (kg)	-
	3.0l turbo diesel 4x4	3000
	3.0l turbo diesel 4x2	2500
ļ	3.6l V6 petrol	2500
ļ	2.4l petrol	2000

LT Crew Cab	Optional accessories
4x4 pickup	Sports bar
Turbo diesel engine	Side steps
Light Quartz Grey	Towing package
16" Alloy wheels	Tow ball



AND PROPERTY OF



**Business and pleasure mix in comfort** 

Behind Rodeo's tough exterior and go anywhere capability, you'll find a spacious cabin where business and pleasure mix in comfort.

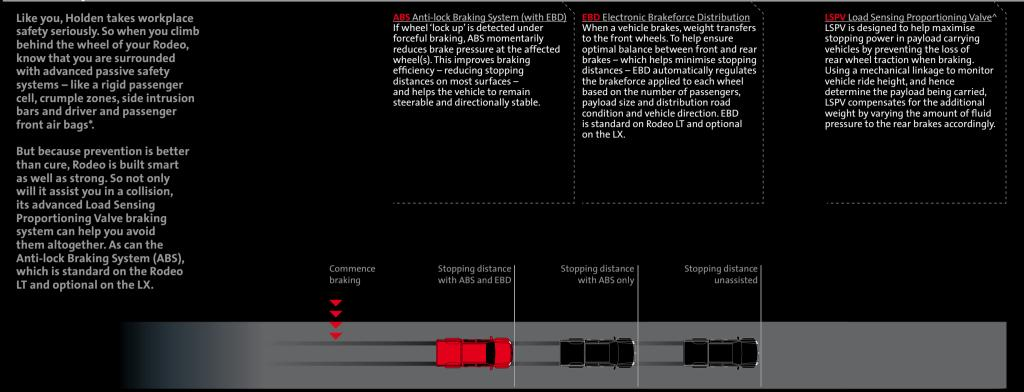
Indeed, with its contemporary charcoal interior, leather grip steering wheel, leather gearshift, sports style instrument cluster, cruise control, trip computer, 6-disc premium CD audio system, deep bolstered seating, power side mirrors, power windows and keyless entry, Rodeo LT has standard features to rival the fanciest luxury sedan.

You're not exactly roughing it in a Rodeo LX, either. The interior is just as roomy as the LT, and the four-way adjustable front seats and adjustable headrests just as comfortable. There's also a CD audio system, dual front airbags, power windows, power side mirrors and the steering wheel tilts to give you the perfect driving position.

Even the Rodeo DX feels more like a sedan than your entry level commercial 4x2 or 4x4. But whereas the LX and LT focus on refinement, the DX is all about hard-working practicality. Treat it mean. Dirty it up. Ultra durable, easy clean surfaces from one end of the cabin to the other help DX scrub up a treat every time.

# Safety and Technology

## Active safety

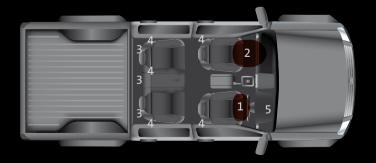


## Passive safety

Safety cell, crumple zones and impact distribution In frontal and rear collisions, impact energy is absorbed by Rodeo's close-section collapsible body structure, then channelled around its rigid passenger safety cell to provide maximum protection for the driver and occupants.

The driver and front passenger are also assisted from a side impact collision by the reinforced side intrusion bars engineered into Rodeo's front doors.

- 1 driver front airbag
- passenger front airbag
   child safety anchor points
- 4 3 point seatbelts
- 5 rack and pinion steering6 reinforced side intrusion bars
- 7 rear cross member
- 8 tough chassis





50ms

0 - 20ms

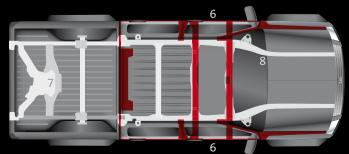
Front airbags For maximum protection in certain frontal collisions, front airbags for the driver and passenger will deploy. The 50-litre driver airbag can fully inflate in 50 milliseconds. While the front passenger airbag can inflate to a full 110 litres in just 80 milliseconds.

<u>Child safety</u> Rodeo may be a tough workhorse, but it's also family friendly. Each Crew Cab has three child restraint anchorage points on the back seat, as well as child proof rear door locks.

# Three point seatbelts

To further protect driver and occupants in the event of a collision, every seat in a Rodeo crew cab features a three point anchored seatbelt. The shoulder anchorage is adjustable in each case, except for the second row centre seat.





and optional on selected DX mode ^ Not available with ABS

### Technology

LSD Limited Slip Differential LSD maximises vehicle control as it enables the torque transferred to each wheel to be varied independently. If LSD detects a wheel spinning, it automatically directs torque away from this wheel and transfers it to either the wheel diagonally opposite – if 4WD drive is engaged – or the opposing rear wheel under 2WD. LSD is standard on all Rodeo 4x4s and selected 4x2s.

<u>Shift on the fly</u> One of the hallmarks of a serious 4WD, shift on the fly allows you to go from two-wheel drive to four on the go. You don't need to stop and lock the front hubs. You don't need to shift a gear lever. In fact, as long as you're doing 100kms/hour or less, you don't even need to slow down when shifting into 4-high. You just push the easy to reach dash-mounted button and keep on driving. It's that easy. Shift on the fly is standard on all Rodeo 4x4s.

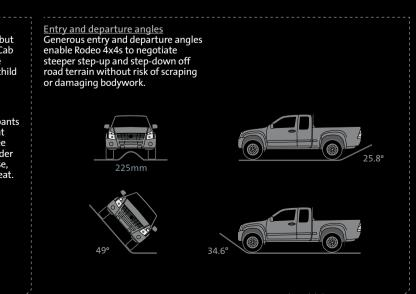
2H	4H	4L
•		

So what if... Road undulations cause the right rear wheel to spin

Under 2WD, LSD diverts torque to the left rear wheel Under 4WD, LSD diverts torque to the left front wheel



80ms



Petrol or diesel? Diesel or petrol? It's a big decision. A big 120 kilowatts of power at 3600rpm\*, in fact, and a huge 360Nm of torque at 1800rpm\*, if you decide on Rodeo's all new 3.0 litre Common Rail Intercooled Turbo Diesel and all new 5-speed manual transmission. With a staggering 29% more torque and 25% more power, this extraordinary new engine will give your manual 4x4 Rodeo a massive three tonne towing capacity and the capability to go off road where others dare not and cannot.

If petrol is your preference, Rodeo's grunty Australian built 3.6 litre Alloytec V6 also produces impressively big numbers – 157 kilowatts of power at 5300rpm and 313Nm of torque at 2800rpm.\*

In both cases, the powertrain specific 5-speed manual and 4-speed automatic transmissions translate the engine's torque into effortless, immensely satisfying driving.

Should fuel economy be your number one priority, you'll also find a powerful ally in Rodeo's 2.4 litre petrol engine.



<u>Common Rail Turbo Diesel</u> Next generation technology for the new model Rodeo's

Rodeo's all new 3.0 litre, 4-cylinder Turbo Diesel is based on Common Rail fuel delivery – next generation automotive technology that keeps fuel under continuous pressure in the fuel supply system.

Doing so enables electronic fuel injectors to release precisely the right amount of fuel into the engine cylinders at precisely the right time. This results in vastly more efficient fuel combustion, producing an enormous boost in engine torque and power across a wide rev range, plus substantially reduced engine emissions.

And that's not all. Because Rodeo's Common Rail Turbo Diesel injects fuel into the engine cylinders more efficiently per power stroke, vibration and harshness are largely removed under all driving conditions.

Put simply, Rodeo's new Common Rail Turbo Diesel lets you benefit from all the advantages of diesel-powered driving.

320

<u>Alloytec V6 petrol engine</u> The local hero taking on the world

Driven the length and breadth of our country. Exported overseas. Holden's renowned Alloytec range includes some of the most sophisticated and advanced production engines ever manufactured in Australia.

Rodeo's purpose-designed 3.6 litre Alloytec V6 is no exception. Offering exceptional performance and towing capabilities, its engineering and technological enhancements include:

- Aluminium construction for a better power-to-weight ratio
- Electronic Throttle Control for improved launch and sportier acceleration with optimal fuel efficiency
- Adaptive spark control, enabling the engine to run with maximum efficiency on either unleaded or premium unleaded fuel (91 or 95 RON)



<u>4-cylinder SOHC petrol engine</u> <u>The economy drive</u>

Holden's locally manufactured 2.4 litre 4-cylinder petrol engine is the power behind Rodeo 4x2 DX Single and Crew Cabs.

Teamed with a 5-speed manual transmission, this ever ready workhorse generates 92 kilowatts of power at 4800rpm, and a handy 207Nm of torque at 3200rpm. More than enough to handle big loads while still delivering the fuel efficiency you demand.



Opt for the 'Convenience Pack' with you Rodeo DX and you'll be sitting pretty in deep-bolstered, four way adjustable cloth-faced seats





And and the second second



RODEO

33

2.4l Single Cab chassis • • 6 Clar Crew Cab pickup . • manual No fuss. No frills. Just a tough as nails workhorse that

4x2

gets the job done – day in, day out – and never lets you down. Single Cab chassis or Crew Cab pickup. Awesomely powerful turbo diesel or outstandingly economical petrol four. Rodeo DX gives you all the important choices – plus coil spring front suspension for sedan-like ride and handling – all in the one great value package.

# Standard features include:

- -2.4 litre OHC 4-cylinder petrol engine (4x2 only) or
- 3.0 litre 4-cylinder Common Rail Turbo Diesel engine (4x4 only)
- 5-speed manual transmission
- Stereo audio system with in-dash CD player and radio
- Load Sensing Proportional Valve braking (LSPV)
- Shift on the fly (4x4 only)
- Limited slip differential (4x4 only)
- Independent front wishbone suspension with coil springs
- Power steering
- Rear child proof door locks (Crew Cab only)
- Engine immobiliser

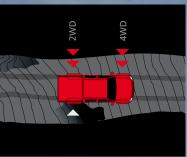
# Plus for Single Cab and Crew Cab 4x2, the optional 'Convenience Pack' comprising:

- Driver and front passenger airbag
- Tilt adjustable steering wheel
- Remote keyless entry
- Deep bolstered, reclining cloth faced bucket seats (Single Cab only)
- Floor mounted hand brake (Single Cab only)

DX Single Cab
4x2 chassis
4-cylinder petrol engi
Alpine White

14" Steel wheel

lolden endorsed tra





The Limited Slip Differential on Ir all LX model Rodeos helps ensure the maximum vehicle control at all ir times, by automatically re-directing by torque away from a driving wheel from that is slipping to one that is not.

In the event of certain frontal collisions, the vehicle's dual front air bags will inflate instantaneously to help protect both the driver and front passenger

22



Whether it's your favourite radio station or your favourite album, you'll hear t loud and clear through the vehicle's n-dash CD player and multi-speaker



Everything is at your fingertips in the Rodeo LX cabin, including controls to the power windows and power side mirrors, which are conveniently located on the driver side door arm rest.



Arms full or empty, you'll find it easy to get in or out and get going, because Rodeo LX gives you all the convenience of remote locking, plus the added security of strengthened door activation cables.





Spend a lot of time behind the wheel? Need your workday ride to double as the family transport or your weekend ticket to freedom? Consider the LX. Additional creature comforts inside. Distinctive styling outside. Extra safety and security throughout. An obvious step up in every respect, your 4x2 or 4x4 LX will confirm its capability, class and value every time you drive it.

## Standard features include:

- -3.0 litre 4-cylinder Common Rail Turbo Diesel engine or
- 3.6 litre DOHC Alloytec V6 petrol engine
- -5-speed manual or optional 4-speed automatic
- transmission (depending on variant)
- Shift on the fly (4x4 only)
- Limited slip differential
- -4-speaker audio system with in-dash CD player and radio (2-speaker on Single Cab)
- 4-way adjustable, deep-bolstered cloth faced driver and front passenger seats
- Front airbags for driver and front passenger
- -Power windows
- Power side mirrors
- Load Sensing Proportional Valve braking (LSPV)
- High rise front suspension with added ground clearance\*
- Power steering
- Tilt adjustable steering wheel
- -Distinctive dark grey body and wheel arch mouldings\*
- -Engine immobiliser
- -Remote keyless entry

# Plus

-Optional ABS Anti-lock Braking System with Electronic Brakeforce Distribution (EBD)

LX Crew Cab 4x4 pickup Turbo diesel engine Black Sapphire 16" steel wheels





The Rodeo LT cabin is full of smart ideas and clever storage spaces, like a convenient overhead console with foldaway sunglasses holder and twin map lights.

Long drive ahead? Just choose your speed, engage cruise control and let Rodeo's new deep-bolstered seating deliver you to your destination with



To help ensure a surer, more positive grip on both the steering wheel and gearshifter, both are covered in hard wearing, double needle stitched leather.



The Multifunction display on LT Rodeos can show a range of real time trip data, including trip A, trip B and outside temperature on petrol variants, as well as instant fuel and average fuel on diesel variants.



The conversation may run dry on long journeys, but not the soundtrack. The 6-speaker 6-disc in-dash audio system fills the LT cabin with brilliant, high fidelity stereo.



0 0 0



## Standard features include:

- 3.0 litre 4-cylinder Common Rail Intercooled Turbo Diesel engine or
- 3.6 litre DOHC Alloytec V6 petrol engine
- 5-speed manual or optional 4-speed automatic transmission
- Shift on the fly (4x4 only)
- Limited slip differential (4x2 and 4x4)
- Projector headlamps
- Front fog lamps
- 16-inch alloy wheels with alloy spare
- 6-speaker audio system with in-dash 6-disc CD player and radio
- -4-way adjustable, deep-bolstered high quality cloth faced driver and front passenger seats
- Leather wrap steering wheel and gear shift knob
- Cruise control
- Multifunction display
- Front airbags for driver and front passenger
- ABS Anti-lock Braking System with Electronic
- Brakeforce Distribution (EBD)
- Carpet floor covering
- Roof storage console with map reading lamp
- Power windows
- Power side mirrors
- Variable intermittent wipers
- Power steering
- Tilt adjustable steering wheel
- Colour coded body and wheel arch mouldings
- Engine immobiliser
- Remote keyless entry

# LT Crew Cab 4x2 pickup V6 petrol engine Light Quartz Grey 16" Alloy wheels

LT Crew Cab 4x4 pickup Turbo diesel engine Tornade Red 16" Alloy wheels

features	Single Cab	Chassis					Space Cab	Chassis	Pickup	Crew Cab	Chassis	Pickup							
	4x2			4x4			4x2	4x4	4x2	4x4		4x2				4x4			
	DX	1XV6	LXTD	DX TD	DX V6	LXTD	9V XJ	LXTD	9VXJ	9VXJ	LXTD	DX	DXV6	LXTD	LT V6	9VXJ	LXTD	LT V6	LTTD
engine and transmission																			
92kW, 2.4 litre 4-cylinder SOHC petrol engine (DIN) 157kW, 3.6 litre Alloytec V6 DOHC petrol engine (DIN)	•	•			•		•		•	•		•	•		•	•		•	
120kW, 3.0 litre 4-cylinder common rail turbo diesel engine (DIN)		-	•	•	-	•		•	-	-	•		-	•	-		•	-	•
5-speed manual transmission	•	•	•	•	•	•	•	•	•	•	•	•	•	•	•	•	•	•	•
4-speed automatic transmission, overdrive top, lock-up torque		0							0				0		0	0	0	0	0
converter clutch																			
4WD selection (Push Button): Shift on the fly		-		•	•	•		•		•	•					•	•	•	•
Limited Slip Differential		-	•	•	•	•	•	•	•	•	•		•	•	•	•	•	•	•
control and handling																			
Rack and pinion power steering	•	•	•	•	•		•	•	•	•	•	٠		•	•	•	•	•	•
Independent double wishbone front suspension	•	•	•	•	•	•	•	•	•	•	•	•	•	•	•	•	•	•	•
High Rise front suspension with added ground clearance		•		٠	٠	٠	•	•	٠	•	•		•		•	•	٠	٠	•
Semi-elliptical leaf spring rear suspension	•	٠	٠	٠	٠	٠	٠	٠	٠	٠	٠	٠	٠	٠	٠	•	٠	٠	٠
Power brakes – ventilated disc front/drum rear	•	•	٠	٠	٠	٠	٠	•	•	•	٠	٠	٠	٠	٠	•	٠	٠	٠
Anti-lock Braking System (ABS) with Electronic Brakeforce		0	0		0	0	0	0	0	0	0		0	0	٠	0	0	٠	٠
Distribution (EBD) Load sensing proportioning valve (not available with ABS)	•															•			
Loss sensing propertioning valve (not available with Abb)	-	•			-	-		-	-		-	-	-	-			-		
wheels																			
14" x 5.5"JJ steel wheels. Black caps. 195R14C (613) tyres	•											٠							
15" x 6.5"JJ steel wheels. Black caps. 215/70R15C (623) tyres			٠											٠					
15" x 6.5"JJ steel wheels. Styled caps. 225/70R15C (Dueler) tyres		•					٠		٠				٠						
16" x 7.0"JJ steel wheels. Styled caps. 245/70R16 (693) tyres				٠	٠	٠		٠		٠	•					٠	٠		
16" x 7.0"JJ alloy wheels. Styled caps. 245/70R16 (693) tyres															•			•	•
Steel spare wheel	•	•	•	•	•	•	٠	•	•	•	•	•	•	•		•	•		
Alloy spare wheel															٠			•	•
															•			•	•
exterior															٠			•	•
exterior One piece resin bumper and grille surround with air dam	•	•	•	•	•	•	•	•	•	•	•	•	•	•	•	•	•	•	•
exterior One piece resin bumper and grille surround with air dam Body colour bumper and grille surround with air dam	•	•	•	•	•	•	•	•	•	•	•	•	•	•		•	•	•	•
exterior One piece resin bumper and grille surround with air dam	•	•	•	•	•	•	•	•	•	•	•	•	•	•		•	•	•	•
exterior One piece resin bumper and grille surround with air dam Body colour bumper and grille surround with air dam Clear multi-reflector headlamps – flush mounted plastic lens	•	•	•	•	•	•	•	•	•	•	•	•	•	•	•	•	•	•	
exterior One piece resin bumper and grille surround with air dam Body colour bumper and grille surround with air dam Clear multi-reflector headlamps – flush mounted plastic lens Fog lamps	•	•	•	•	•	•	•	•	•	•	•	•	•	•	•	•	•	•	•
exterior One piece resin bumper and grille surround with air dam Body colour bumper and grille surround with air dam Clear multi-reflector headlamps – flush mounted plastic lens Fog lamps Halogen projector headlamps	•	•	•	•	•	•	•	•	•	•	•	•	•	•	•	•	•	•	•
exterior One piece resin bumper and grille surround with air dam Body colour bumper and grille surround with air dam Clear multi-reflector headlamps – flush mounted plastic lens Fog lamps Halogen projector headlamps Grey body side moulding Body colour side moulding Power dual exterior mirrors	•	•	•	•	•	•	•	•	•	•	•	•	•	•	•	•	•	•	•
exterior One piece resin bumper and grille surround with air dam Body colour bumper and grille surround with air dam Clear multi-reflector headlamps – flush mounted plastic lens Fog lamps Halogen projector headlamps Grey body side moulding Body colour side moulding Power dual exterior mirrors Power dual exterior mirrors with chrome and turning indicator			•	•	•	•	•	•	•	•	•	•	•	•	•			•	•
exterior One piece resin bumper and grille surround with air dam Body colour bumper and grille surround with air dam Clear multi-reflector headlamps – flush mounted plastic lens Fog lamps Halogen projector headlamps Grey body side moulding Body colour side moulding Power dual exterior mirrors Power dual exterior mirrors with chrome and turning indicator Chrome door handles with body colour surround	•		•	•	•	•	•	•	•	•	•	•	•	•	•			•	•
exterior One piece resin bumper and grille surround with air dam Body colour bumper and grille surround with air dam Clear multi-reflector headlamps – flush mounted plastic lens Fog lamps Halogen projector headlamps Grey body side moulding Body colour side moulding Power dual exterior mirrors Power dual exterior mirrors with chrome and turning indicator Chrome door handles with body colour surround Mudflaps – front (flat)		•	•	•	•	•	•	•	•	•	•	•	•	•	•	•	•	•	•
exterior One piece resin bumper and grille surround with air dam Body colour bumper and grille surround with air dam Clear multi-reflector headlamps – flush mounted plastic lens Fog lamps Halogen projector headlamps Grey body side moulding Body colour side moulding Power dual exterior mirrors Power dual exterior mirrors with chrome and turning indicator Chrome door handles with body colour surround Mudflaps – front (flat) Overfender flares with formed mudflaps – grey	•		•	•	•	•	•	•	•	•	•	•	•	•	•			•	•
exterior One piece resin bumper and grille surround with air dam Body colour bumper and grille surround with air dam Clear multi-reflector headlamps – flush mounted plastic lens Fog lamps Halogen projector headlamps Grey body side moulding Body colour side moulding Power dual exterior mirrors Power dual exterior mirrors with chrome and turning indicator Chrome door handles with body colour surround Mudflaps – front (flat) Overfender flares with formed mudflaps – grey Overfender flare in body colour with formed mudflaps	•	•	•	•	•	•	•	•	• • • •	•	•				•	•	•	•	•
exterior One piece resin bumper and grille surround with air dam Body colour bumper and grille surround with air dam Clear multi-reflector headlamps – flush mounted plastic lens Fog lamps Halogen projector headlamps Grey body side moulding Body colour side moulding Power dual exterior mirrors Power dual exterior mirrors with chrome and turning indicator Chrome door handles with body colour surround Mudflaps – front (flat) Overfender flares with formed mudflaps – grey Overfender flare in body colour with formed mudflaps Rear step – polished alloy	•	•	•	•	•	•	•	•	• • • • •	•	•	• •	• • • •	• • • •	•	•	•	•	•
exterior One piece resin bumper and grille surround with air dam Body colour bumper and grille surround with air dam Clear multi-reflector headlamps – flush mounted plastic lens Fog lamps Halogen projector headlamps Grey body side moulding Body colour side moulding Power dual exterior mirrors Power dual exterior mirrors with chrome and turning indicator Chrome door handles with body colour surround Mudflaps – front (flat) Overfender flares with formed mudflaps – grey Overfender flare in body colour with formed mudflaps	•	•		•	•	• • • •	•	•	•	•				A	•	•	• •	•	•
exterior One piece resin bumper and grille surround with air dam Body colour bumper and grille surround with air dam Clear multi-reflector headlamps – flush mounted plastic lens Fog lamps Halogen projector headlamps Grey body side moulding Body colour side moulding Power dual exterior mirrors Power dual exterior mirrors Power dual exterior mirrors with chrome and turning indicator Chrome door handles with body colour surround Mudflaps – front (flat) Overfender flares with formed mudflaps – grey Overfender flare in body colour with formed mudflaps Rear step – polished alloy	•	•		•	•	•	•	•	• • • •	•				A	•	•	• •	•	• • • • • • •
exterior One piece resin bumper and grille surround with air dam Body colour bumper and grille surround with air dam Clear multi-reflector headlamps – flush mounted plastic lens Fog lamps Halogen projector headlamps Grey body side moulding Body colour side moulding Power dual exterior mirrors Power dual exterior mirrors with chrome and turning indicator Chrome door handles with body colour surround Mudflaps – front (flat) Overfender flares with formed mudflaps – grey Overfender flare in body colour with formed mudflaps Rear step – polished alloy Hood scoop	•	•		•	•	•	•	•	• • • • • • •	•				A	•	•	• •	•	• • • • • • •
exterior One piece resin bumper and grille surround with air dam Body colour bumper and grille surround with air dam Clear multi-reflector headlamps – flush mounted plastic lens Fog lamps Halogen projector headlamps Grey body side moulding Body colour side moulding Power dual exterior mirrors Power dual exterior mirrors with chrome and turning indicator Chrome door handles with body colour surround Mudflaps – front (flat) Overfender flares with formed mudflaps – grey Overfender flare in body colour with formed mudflaps Rear step – polished alloy Hood scoop driver	•	•		•	•	•	•	•	• • • • • • • • • • • • • • • • • • •	•				A	•	•	• •	•	• • • • • • •
exterior One piece resin bumper and grille surround with air dam Body colour bumper and grille surround with air dam Clear multi-reflector headlamps – flush mounted plastic lens Fog lamps Halogen projector headlamps Grey body side moulding Body colour side moulding Power dual exterior mirrors Power dual exterior mirrors with chrome and turning indicator Chrome door handles with body colour surround Mudflaps – front (flat) Overfender flares with formed mudflaps – grey Overfender flare in body colour with formed mudflaps Rear step – polished alloy Hood scoop driver Four spoke soft feel steering wheel Leather wrap steering wheel Steering wheel tilt adjust	•	•		•	•	• • • • •	•	•	• • • • • • • • • • • • • • • • • • •					A	•	•	• •	•	
exterior One piece resin bumper and grille surround with air dam Body colour bumper and grille surround with air dam Clear multi-reflector headlamps – flush mounted plastic lens Fog lamps Halogen projector headlamps Grey body side moulding Body colour side moulding Power dual exterior mirrors Power dual exterior mirrors with chrome and turning indicator Chrome door handles with body colour surround Mudflaps – front (flat) Overfender flares with formed mudflaps – grey Overfender flare in body colour with formed mudflaps Rear step – polished alloy Hood scoop driver Four spoke soft feel steering wheel Leather wrap steering wheel Steering wheel tilt adjust Remote fuel filler door release		•	•	•	•	• • • • •	•	•	• • • • • • • • • • • • • • •					A	•	•	• •	•	
exterior One piece resin bumper and grille surround with air dam Body colour bumper and grille surround with air dam Clear multi-reflector headlamps – flush mounted plastic lens Fog lamps Halogen projector headlamps Grey body side moulding Body colour side moulding Power dual exterior mirrors Power dual exterior mirrors with chrome and turning indicator Chrome door handles with body colour surround Mudflaps – front (flat) Overfender flares with formed mudflaps – grey Overfender flare in body colour with formed mudflaps Rear step – polished alloy Hood scoop driver Four spoke soft feel steering wheel Leather wrap steering wheel Steering wheel tilt adjust Remote fuel filler door release Floor mounted park brake		•		•	•	• • • • • •			• • • • • • • • • • • • • • • • • • •					A		•	• •		
exterior One piece resin bumper and grille surround with air dam Body colour bumper and grille surround with air dam Clear multi-reflector headlamps – flush mounted plastic lens Fog lamps Halogen projector headlamps Grey body side moulding Body colour side moulding Power dual exterior mirrors Power dual exterior mirrors with chrome and turning indicator Chrome door handles with body colour surround Mudflaps – front (flat) Overfender flares with formed mudflaps – grey Overfender flare in body colour with formed mudflaps Rear step – polished alloy Hood scoop driver Four spoke soft feel steering wheel Leather wrap steering wheel Steering wheel tilt adjust Remote fuel filler door release Floor mounted park brake Leather wrap gear selector		•	•	•		<ul> <li>•</li> <li>•&lt;</li></ul>		•	• • • • • • • • • • • • • • • • • • •	•				A	•	• • • • •	• • • • •	•	
exterior One piece resin bumper and grille surround with air dam Body colour bumper and grille surround with air dam Clear multi-reflector headlamps – flush mounted plastic lens Fog lamps Halogen projector headlamps Grey body side moulding Body colour side moulding Power dual exterior mirrors Power dual exterior mirrors with chrome and turning indicator Chrome door handles with body colour surround Mudflaps – front (flat) Overfender flares with formed mudflaps – grey Overfender flare in body colour with formed mudflaps Rear step – polished alloy Hood scoop driver Four spoke soft feel steering wheel Leather wrap steering wheel Steering wheel tilt adjust Remote fuel filler door release Floor mounted park brake Leather wrap gear selector Intermittent wipers		•	•	•	•	• • • • • • • • • •								A		•	• •		
exterior One piece resin bumper and grille surround with air dam Body colour bumper and grille surround with air dam Clear multi-reflector headlamps – flush mounted plastic lens Fog lamps Halogen projector headlamps Grey body side moulding Body colour side moulding Power dual exterior mirrors Power dual exterior mirrors with chrome and turning indicator Chrome door handles with body colour surround Mudflaps – front (flat) Overfender flares with formed mudflaps – grey Overfender flare in body colour with formed mudflaps Rear step – polished alloy Hood scoop driver Four spoke soft feel steering wheel Leather wrap steering wheel Steering wheel tilt adjust Remote fuel filler door release Floor mounted park brake Leather wrap gear selector Intermittent wipers Variable intermittent wipers		•	•	•	•	• • • • • • • • • •				•				A		• • • • •	• • • • •		
exterior One piece resin bumper and grille surround with air dam Body colour bumper and grille surround with air dam Clear multi-reflector headlamps – flush mounted plastic lens Fog lamps Halogen projector headlamps Grey body side moulding Body colour side moulding Power dual exterior mirrors Power dual exterior mirrors with chrome and turning indicator Chrome door handles with body colour surround Mudflaps – front (flat) Overfender flares with formed mudflaps – grey Overfender flare in body colour with formed mudflaps Rear step – polished alloy Hood scoop driver Four spoke soft feel steering wheel Leather wrap steering wheel Steering wheel tilt adjust Remote fuel filler door release Floor mounted park brake Leather wrap gear selector Intermittent wipers Electric rear window demist		•	•	•	•	• • • • • • •				•				A		• • • • •	• • • • •		
exterior One piece resin bumper and grille surround with air dam Body colour bumper and grille surround with air dam Clear multi-reflector headlamps – flush mounted plastic lens Fog lamps Halogen projector headlamps Grey body side moulding Body colour side moulding Power dual exterior mirrors Power dual exterior mirrors with chrome and turning indicator Chrome door handles with body colour surround Mudflaps – front (flat) Overfender flares with formed mudflaps – grey Overfender flare in body colour with formed mudflaps Rear step – polished alloy Hood scoop driver Four spoke soft feel steering wheel Leather wrap steering wheel Steering wheel tilt adjust Remote fuel filler door release Floor mounted park brake Leather wrap gear selector Intermittent wipers Variable intermittent wipers		•	•	•		• • • • • • • • • • • • • • • • •				•				A		• • • • •	• • • • •		
exterior One piece resin bumper and grille surround with air dam Body colour bumper and grille surround with air dam Clear multi-reflector headlamps – flush mounted plastic lens Fog lamps Halogen projector headlamps Grey body side moulding Body colour side moulding Power dual exterior mirrors Power dual exterior mirrors with chrome and turning indicator Chrome door handles with body colour surround Mudflaps – front (flat) Overfender flares with formed mudflaps – grey Overfender flare in body colour with formed mudflaps Rear step – polished alloy Hood scoop driver Four spoke soft feel steering wheel Leather wrap steering wheel Steering wheel tilt adjust Remote fuel filler door release Floor mounted park brake Leather wrap gear selector Intermittent wipers Electric rear window demist Luminescent instrument cluster		•	•	•		<ul> <li>•</li> <li>•&lt;</li></ul>				•			A • • •	A		• • • • •	• • • • •		
exterior         One piece resin bumper and grille surround with air dam         Body colour bumper and grille surround with air dam         Clear multi-reflector headlamps – flush mounted plastic lens         Fog lamps         Halogen projector headlamps         Grey body side moulding         Body colour side moulding         Power dual exterior mirrors         Power dual exterior mirrors with chrome and turning indicator         Chrome door handles with body colour surround         Mudflaps – front (flat)         Overfender flares with formed mudflaps – grey         Overfender flare in body colour with formed mudflaps         Rear step – polished alloy         Hood scoop         driver         Four spoke soft feel steering wheel         Leather wrap steering wheel         Steering wheel tilt adjust         Remote fuel filler door release         Floor mounted park brake         Leather wrap gear selector         Intermittent wipers         Variable intermittent wipers         Variable intermittent wipers         Electric rear window demist         Luminescent instrument cluster         Tachometer         Multifunction display - trip A, trip B, outside temperature <td></td> <td>•</td> <td>•</td> <td>•</td> <td></td> <td></td> <td></td> <td></td> <td></td> <td>•</td> <td></td> <td></td> <td>A • • •</td> <td>A</td> <td></td> <td>• • • • •</td> <td>• • • • •</td> <td></td> <td></td>		•	•	•						•			A • • •	A		• • • • •	• • • • •		
exterior One piece resin bumper and grille surround with air dam Body colour bumper and grille surround with air dam Clear multi-reflector headlamps – flush mounted plastic lens Fog lamps Halogen projector headlamps Grey body side moulding Body colour side moulding Power dual exterior mirrors Power dual exterior mirrors with chrome and turning indicator Chrome door handles with body colour surround Mudflaps – front (flat) Overfender flares with formed mudflaps – grey Overfender flare in body colour with formed mudflaps Rear step – polished alloy Hood scoop driver Four spoke soft feel steering wheel Leather wrap steering wheel Steering wheel tilt adjust Remote fuel filler door release Floor mounted park brake Leather wrap gear selector Intermittent wipers Electric rear window demist Luminescent instrument cluster Tachometer Multifunction display - trip A, trip B, outside temperature, instant fuel consumption and average fuel consumption		•	•							•			A • • •	A		• • • • •	• • • • •		
exterior One piece resin bumper and grille surround with air dam Body colour bumper and grille surround with air dam Clear multi-reflector headlamps – flush mounted plastic lens Fog lamps Halogen projector headlamps Grey body side moulding Body colour side moulding Power dual exterior mirrors Power dual exterior mirrors with chrome and turning indicator Chrome door handles with body colour surround Mudflaps – front (flat) Overfender flares with formed mudflaps – grey Overfender flare in body colour with formed mudflaps Rear step – polished alloy Hood scoop driver Four spoke soft feel steering wheel Leather wrap steering wheel Steering wheel tilt adjust Remote fuel filler door release Floor mounted park brake Leather wrap gear selector Intermittent wipers Electric rear window demist Luminescent instrument cluster Tachometer Multifunction display - trip A, trip B, outside temperature Multifunction display - trip A, trip B, outside temperature,		•	•							•			A • • •	A		• • • • •	• • • • •		

driver continued
Headlights left on warning buzzer
Cruise control
Mobile phone power connector
Lockable fuel gooseneck cap
sound system
AM/FM electronic tune radio and antenna
Single disc CD player
6-disc in-dash CD player
2-speaker elements
4-speaker elements
6-speaker elements
seating
Jersey seat trim Rascel seat trim
Front bench seat
Front reclining bucket seats
Rear bench seat
cabin comfort
Air conditioning
Power windows
Front ashtray and cigarette lighter
Front ashtray and cigarette lighter (illuminated lighter)
Rear ashtray
Map reading lamp
Front passenger vanity mirror
Vinyl floor covering
Carpet
Full cloth rear door trim
Passenger overhead assist handles
Silver interior ornamentation
storage cargo and towing
storage, cargo and towing
Sunglasses holder Roof console
Lockable and illuminated glovebox
Tow hook front
Tow hook rear
Dual wall construction cargo tray
occupant safety
Driver and front passenger airbags
Side impact door beams (all doors)
Child-proof rear door locks
Front seat adjustable head restraints
Rear seat adjustable head restraints
Front lap/sash retracting seatbelts
Rear lap/sash retracting seatbelts (3)
Rear seat child restraint anchor points (3)
security
Engine immobiliser

Power door locks with remote keyless entry Radio security PIN coding

standard

• optional A Holden accessory

P Convenience Pack

Single Cab	Chassis					Space Cab	Chassis	Pickup	Crew Cab	hassis	Pickup							
4x2	0		4x4			4x2	4x4 (	4x2 F	4x4 (	0	4x2 F				4x4			
	LX V6	LXTD	DX TD	LX V6	LXTD	TX V6	LXTD	LXV6	TX V6	LXTD	XQ	LX V6	LXTD	LT V6	LX V6	LXTD	LT V6	LTTD
DX	LX	LX	â	LX	LX	Ľ	Ľ	LX	Ľ	LX	Ô	LX	LX	5	LX	LX	L	5
	٠	٠		•	٠	٠	٠	•	•	٠		٠	•	•	•	•	٠	•
 •	A •	A •	A •	A •	A •	A •	A •	A •	A •	A •		A •	A •	•	A •	A	•	•
 •	•	•	•	•	•	•	•	•	•	•	-		-	-			-	-
 •	•	•	•	•	•	•	•	•	•	•	•	•	•	•	•	•	•	•
 	-			-	-					-				•	-		•	•
•	•	٠	•	•	٠						•							
						•	•	•	•	•		•	•	•	•	•	•	
 														•			•	•
 •	•	•	•	•	•	•	•	•	•	•	•	•	•		•	•		
•			•											•			•	•
 P	•	•		•	•	•	•	•	•	•	•	•	•	•	•	•	•	•
									٠	•	٠	٠	٠	٠	٠	٠	٠	٠
А	А	А	А	А	А	А	А	А	А	А	А	А	А	А	А	А	А	А
	•	•		•	•	•	•	•	•	•		•	•	•	•	•	•	•
٠			٠								٠							
 	•	•		•	•	•	•	•	•	•	•	•	•	•	•	•	•	•
 									-	•	-	-	-	•	-		•	•
														•			•	•
 •	•	•	•	•	•	•	•	•	•	•	•	•	•		•	•		
 									•	•	•	•	•	•	•	•	•	•
	•	•		•	•	•	•	•	•	•		•	•	•	•	•	•	•
														•			•	•
														•			٠	•
														٠			٠	•
 •	•	•	•	•	•	•	•	•	•	•	•	•	•	•	•	•	•	•
 	-	-	•	•	•	-	•	-	•	•					•	•	•	•
								٠			٠	٠	٠	٠	٠	٠	٠	•
Р	•	٠		•	•	٠	•	•	٠	•	Р	•	٠	•	٠	•	٠	•
٠	٠	٠	٠	٠	٠	•	٠	٠	٠	٠	٠	٠	٠	•	٠	٠	٠	•
 									•	•	•	•	•	•	•	•	•	•
 Р	•	•		•	•	•	•	•	•	•	•	•	•	•	•	•	•	•
•	•	•	•	•	•	•	•	•	•	•	•	•	•	•	•	•	•	•
									٠	٠	٠	٠	٠	٠	٠	٠	٠	•
 						_			•	•	•	•	•	•	•	•	•	•
٠	٠	٠	٠	٠	٠	٠	٠	٠	٠	•	•	•	•	•	٠	٠	٠	•
P	•	•		•	•	•	•	•	•	•	P	•	•	•	•	•	•	•
 •	•	•	•	•	•	•	•	•	•	•	•	•	•	•	•	•	•	•

	92kW, 2.4 litre 4-cylinder SOHC petrol engine	157kW, 3.6 litre Alloytec V6 DOHC petrol engine					V, 3.0 litre diesel eng	4-cylinde jine	r commo	n rail			DX, LX, LT
Engine	4-cylinder, SOHC multi-point fuel injection	-	r, 24 valve, D0	OHC, seque	ntial	-		on rail, tur			Fuel tank capacity	(L)	76
	2 valves per cylinder	fuel inject						tronic fue	l injectio	n	Front axles		4x2: Independent
Bore x stroke (mm)	87.5 x 100	94.0 x 85.	6			95.4 x 1	04.9					capacity	4x2:1200kg
Capacity (cc)	2405	3564				2999					Rear axles		Rigid semi-floatin
Compression ratio (:1)	9.6	9.6				18.3						capacity	1680kg
Fuel	91 RON (ULP)	91 RON (L	JLP)			Distillat	e				Suspension		Front: Independer Rear: Alloy steel s
Power (DIN, kW)	92kW @ 4800rpm	157kW @	5300rpm			120kW	@ 3600rp	m					'High rise' front s
Torque (DIN, Nm)	207Nm @ 3200rpm	313Nm @	2800rpm			manual	: 360Nm (	@ 1800rpr	n		Hubs		6 stud wheel hub
						automa	tic: 333Nr	n @ 1600ı	rpm		Steering		Rack and pinion s
Alternator (amps)	100	120				80					Brakes		2.4L petrol DX and
Gear ratios	5sp Man	5sp Man		4sp Auto		5sp Ma	n	4sp Auto	)		Diakes		leading / trailing
1st	4.357	3.750		3.060		4.326		2.804					3.6LV6 petrol 4x2
2nd	2.502	2.250		1.630		2.557		1.532			Turn Circle (kerb to	kerb m)	4x2:12.1
3rd	1.501	1.370		1.000		1.490		1.000			-	. ,	
4th	1.000	1.000		0.700		1.000		0.705			Max. allowable GT	M (kg)	Without trailer bi
5th	0.809	0.730		-		0.790		-			GCM-braked traile	er (kg)	4x2:4800
Reverse Final drive ratio 4x2	3.970 4.555	3.670 4.100		2.290 4.555		3.942 3.416		2.394			Service		Free inspection at
Final drive ratio 4x2	4.555	4.100		4.555		3.727		- 3.727					Diesel oil change
4x4 transfer gear ratio, low	_	2.482		2.482		2.482		2.482					5
4x4 transfer gear ratio, high	_	1.000		1.000		1.000		1.000					
Manual clutch	Diaphragm spring pressure plate.		s flywheel. D				am sprin	g pressure	nlate				
	Dry single clutch pressure plate with		essure plate.	1 5	nale			pressure p		1			
	cushioning springs		ssure plate		5		, ing spring						
size (mm) / capacity (kg)	240 / 560	254 / 737				275 / 70	00						
Automatic converter	-	Overdrive	top, lock-up	torque con	verter clutch	1							
4WD system	-	Push butt	on 'Shift on t	he fly' 4WD	select, 2-sp	eed trans	fer case, Li	imited Slip	Differer	ntial			
Kerb Weight (kg)*	4x2 DX	4x2 LX	4x2 LT	4x4 LX	4x4 LT	4x2 LX	4x2 LT	4x4 DX	4x4 LX	4x4 LT			
Single Cab chassis	1332	1446	_	1547	_	1468	-	1637	1637	-			
Single Cab chassis (auto)	-	1447	-	-	-	-	-	-	_	-			
Space Cab chassis	-	1492	-	-	-	-	-	-	1687	-			
Space Cab pickup	-	1602	-	-	-	-	-	-	-	-			
Space Cab pickup (auto)	-	1628	-	-	-	-	-	-	-	-			
Crew Cab chassis	-	-	-	1707	-	-	-	-	1787	-			
Crew Cab pickup	1559	1677	1677	1792	1792	1702	-	-		1877			
Crew Cab pickup (auto)	-	1678	1678	1794	1794	-	-	-	1882	1887			
Gross Vehicle Mass rating (kg)	2800	2800	2800	2900	2900	2800	2800	2900	2900	2900			

\* Vehicle weights based on pre-production data including optional air conditioning. All fluid levels at their nominated capacity. Add 8kgs to stated Kerb Weight figure for models fitted with dual airbags (Kerb Weight excludes the mass of occupants, options, accessories and cargo carrying device e.g. Tray body for Cab chassis models)

		DX, LX, LT	
Fuel tank capacity (L)		76	
Front axles		4x2: Independent	4x4: Full fl
capa	acity	4x2:1200kg	4x4:1300
Rear axles		Rigid semi-floating Banjo with h	ypoid final
capa	acity	1680kg	
Suspension		Front: Independent wishbone ar	ms. Torsion
		Rear: Alloy steel semi-elliptical le 'High rise' front suspension geor	1 5
Hubs		6 stud wheel hubs	
Steering		Rack and pinion steering. Engine	speed sens
Brakes		2.4L petrol DX and 3.0L turbo die	esel 4x2:25
		leading / trailing shoes	
		3.6L V6 petrol 4x2 and all 4x4:22	30mm vent
Turn Circle (kerb to kerb, m)		4x2:12.1	4x4:12.6
Max. allowable GTM (kg)		Without trailer brakes :750	With traile
GCM–braked trailer (kg)		4x2:4800	4x4 V6:49
Service		Free inspection at 3000km or th	
		Diesel oil change intervals: 1000	0km using

floating, independent with outer constant velocity joints and inner double offset joints Dkg

l drive. Limited Slip Differential on all 4x4 and selected 4x2 models

n bar springs. (DX 4x2 and LX 4x2 3.0L Diesel models feature coil springs). and gas pressurised shock absorbers. Heavy duty springs for 4x4 Cab Chassis models ring increased ride height on all V6 4x2 models, increased ground clearance on 4x4 models


nsitive power assistance

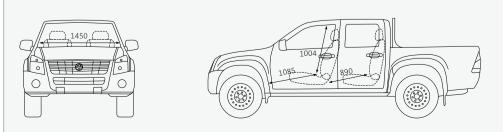
56mm ventilated front discs with dual piston calipers. 254mm rear drums with

tilated front discs with dual piston calipers. 295mm rear drums with leading / trailing shoes

ler brakes: 4-cylinder: 2000 V6: 2500 Diesel 4x2:2500 Diesel 4x4: 3000 900 4x4 Diesel: 5900

ns, whichever occurs first; regular service every 10000km or six months, whichever occurs first. g prescribed oil





Single Cab, Space Cab and Crew Cab shoulder room and front leg and head room are the same

^ Length – at pickup floor level

# Exterior tray measurements (max recommended length)

# Gross Vehicle Mass

Gross Vehicle Mass or 'GVM' is the accepted safe, maximum all-up weight rating of a fully loaded vehicle, and is based on:

- -design factors
- -strength of the vehicle frame
- -spring fitment
- -tyre rates
- -axle capacities

GVM figures for the various Rodeo model's, engine and drive variants are provided in the technical specifications section of this brochure.

### Kerb Weight

Kerb Weight is the weight of the vehicle with standard equipment – including optional air conditioning – when it is unoccupied, unladen and has its fuel tank and all other fluid reservoirs filled to their nominated capacity.

Optional accessories and cargo carrying devices – for example, the tray body for Rodeo Cab Chassis models – are excluded from the Kerb Weight calculation.

Kerb Weight figures for the various Rodeo models, engine and drive variants are provided in the technical specifications section of this brochure.

### To calculate Payload

Start by determining the vehicle's 'Carrying Capacity' by subtracting its Kerb Weight from its GVM. Then from the 'Carrying Capacity' deduct the weight of occupants and the weight of any fitted accessories (a bull bar, for example, or a tow bar and tongue) and, in the case of Cab chassis model Rodeos, the weight of the fitted tray. The amount remaining is your maximum 'Payload'.

It is important to note that you must deduct the specified Kerb Weight and the combined weight of all additional items from the vehicle's GVM to arrive at the final 'Payload' figure. So before choosing your Rodeo model, first think carefully about the weight of your likely load.

Payload calculations	
Vehicle:	
GVM:	kg
less Kerb Mass:	kg
= Payload:	kg

Weights for the following items (if applicable)	
Occupants:	kg
Tow bar and tongue:	kg
Bullbar:	kg
Cargo liner:	kg
Fitted body / tray:	kg
Other:	kg
Other:	kg
= Total of extras:	kg

Payload:	kg
less Total of extras:	kg
= Available Payload Mass*:	kg





Alpine White



Glacier Blue Metallic^



Imperial Blond Metallic

Tornade Red Metallic



Light Quartz Grey Metallic



Sterling Silver Metallic



Black Sapphire Metallic

	exterior colours							cloth trim
model	Alpine White	Glacier Blue	Light Quartz Grey	Imperial Blond	Tornade Red	Sterling Silver	Black Sapphire	
DX	•	٠				٠		Jersey
LX	٠	٠		٠	٠	•	٠	Jersey
LT	•		•	•	•	•	•	Rascel





 $^{\wedge}\,$  Image for illustration purposes only. Glacier Blue available on DX and LX models only

Variations between colours shown and actual paint colours/interior trim colours may occur due to the printing process. Actual vehicle colours may appear different under certain light conditions. Trim patterns are not to scale. Indicative only. Metallic paints are available at an additional cost

# easy purchase options

### Finance

SmartChoices, provided by GMAC Financial Services, is an array of automo finance products designed to help the dream of driving a new Holden bec a reality. Just select the product, term and payment structure that best su your lifestyle and your Holden Dealer can provide more information.

## Insurance

Holden Insurance offers a range of competitively priced insurance produc providing tailor-made protection, at whatever level of cover you need. For more information, call the Holden Insurance hotline on 1300 784 026

### Holden Leasing

Businesses of all sizes are now accessing vehicle leasing options with Hol Leasing. We operate nationally through the Holden Dealer Network and dedicated service and support team. Our people are responsive professio who understand your business and what it means to deliver total fleet management solutions. To find out how Holden Leasing can help you, call us on (03) 9693 0400.

### Holden MasterCard

Holden MasterCard can assist you to get into a new Holden sooner. 10% of credit card purchases go towards a Rebate of up to \$3,000 on your new Holden (depending on model). That's up to \$1 saving on your new Holden for ever spent. There are a range of extra features including up to 45 days interest on credit card purchases and a competitive interest rate. Apply<sup>3</sup> online at www.holden.com.au/mastercard, or call MasterCard's 24hr helpline on 13

	ownership benefits							
	Holden Service							
ativa								
acome uits	With over 300 Holden Dealers, Holden can supply an enviable level of customer care. Our Service Network is one of the largest in the country. Only Holden Dealership technicians have access to regular Holden factory training and equipment.							
	Holden New Vehicle Warranty							
cts, 5.	Every new Holden comes with a New Vehicle Warranty, covering your Holden for 3 years <sup>4</sup> or 100,000 kilometres, whichever comes first. This factory backed warranty covers items including the engine, transmission, interior and exterior components. Refer to your Owner's handbook or see your Holden Dealer for full terms, conditions and exclusions.							
lden	Holden PLUS Extended Factory Warranty							
our	Holden also offers Holden PLUS Extended Factory Warranty. Holden PLUS is a complete extension of your New Vehicle Warranty, giving you peace of mind because your car is factory backed for up to 3 additional years. The very same items covered under the New Vehicle Warranty will continue to be covered under Holden PLUS, without exclusion. Simply select a 1, 2 or 3 year Holden PLUS Extended Factory Warranty at the time you purchase your new Holden. See your Holden Dealer or call 1300 308 062 for full terms and conditions.							
ofyour								
Holden <sup>1</sup>	24 Hour Roadside Assistance							
ery \$10 t free <sup>2</sup> : .31 200.	Provided for the first one year of your new Holden's life <sup>4</sup> . Holden's Roadside Assistance is one of the most comprehensive roadside assistance packages over 3000 Roadside Assistance patrols nationwide <sup>5</sup> . There to help with even smallest service, the toll free Roadside Assistance hotline is always open, 1800 817 100.							
	For more information contact Holden Customer Assistance on 1800 033 349 Monday to Friday 8am to 7pm or Saturday 9am to 1pm EST or visit www.holden.com.au							
	<sup>1</sup> A total of \$3000 in the form of Holden Card 'Core Rebate' (plus additional 'Bonus Rebate' accumulated via the Partner Program) accrued over a maximum of five years may be applied per eligible vehicle purchased. Vehicle sales for which a fleet allowance is paid are not eligible for Holden MasterCard Rebate. Earning and redemption of Rebate towards a new Holden is subject to the Holden Card Rebate Program Rules. <sup>2</sup> The interest-free period applied where the card account is fully paid by the due date each month. <sup>3</sup> Applications are subject to Westpac's normal lending criteria. <sup>4</sup> From date of first registration. <sup>5</sup> In remote or sparsely populated areas you may experience delay in obtaining Roadside Assistance.							

of this service.