APU



SUZUKI APV REALLY DELIVERS

DELIVERS ALL ROUND

Looks are deceiving. The Suzuki APV may be moderately sized but thanks to some innovative design, it's big on storage space. Speedy delivery to the trickiest of loading bays is easy work with the APV's super-tight turning circle and hydraulic power steering. And its fuel-efficient petrol engine has all the low-end torque you need to haul heavy cargo.



DELIVERS ON COMFORT

Plush cabin carpet, air conditioning, power steering, a CD system with AM/FM radio and remote central locking are just some of the features which will help even your longest working days fly by in comfort.

DELIVERS ON SAFETY

You can be confident that every measure has been taken to make the APV a safe working vehicle. Suzuki's specially designed Total Effective Control Technology (TECT) body directs the force of any collision impact away from the occupants, while dual front airbags and side impact beams add even more levels of protection.





DELIVERS ON SPACE

The APV is a marvel of space efficiency. It features over 3 cubic metres of cargo space with superior weight distribution for ultra stable handling. The rear lifting gate-door guarantees easy accessibility, while an optional heavy duty carpeted cargo mat keeps your valuable freight safe from movement.





ACCESSORIES



CARGO BARRIER



REAR PROTECTION BAR



FLOOR MATS



CARGO MAT



DELIVERS ON STYLE

The Suzuki APV is sleek and innovative in design and comes in Superior White and the striking Silky Silver Metallic. Whether you would like to add a cargo barrier or rear protection bar, there are ways you can custom-style your APV to suit your own special needs.



There's a Suzuki for every way of life!







GRAND VITARA





SPECIFICATIONS

APV SPECIFICATIONS

APV SPECIFICATION	VS			
		APV		
		5MT		
DIMENSIONS				
Overall length	mm	4,155		
Overall width	mm	1,655		
Overall height	mm	1,860		
Wheelbase	mm	2,625		
Track	Front mm	1,435		
Track.				
NP 1 - L L	Rear mm	1,435		
Minimum ground clearance		157		
Load area length	mm	2,005		
Load area width	mm	1,380		
Load area height	mm	1,140		
Minimum turning radius	m	4.9		
WEIGHT				
Curb weight (minimum)	Kg	1,140		
Gross vehicle weight	Kg	1,950		
CAPACITIES				
Seating capacity		2		
Fuel tank capacity	L	96		
Cargo Capacity	m ³	3.4		
ENGINE	mm			
Туре		G16A		
Piston displacement	cm ³	1,590		
Bore x stroke	mm	75.0 x 90.0		
Compression ratio		9.5:1		
Maximum output	KW/rpm	68 / 5,750		
Maximum torque	Nm/rpm	127/4,500		
Fuel distribution		EPI		
TRANSMISSION				
Туре		5MT		
Gear ratio	1st	3.652		
	2nd	1.947		
	3rd	1.423		
	4th	1.000		
	5th	0.795		
	Reverse	3.466		
Final door ratio	Keveise	5.375		
Final gear ratio		0.370		
STEERING Type		Rack and Pinion		
SUSPENSION				
Front		MacPherson strut and coil spring		
Rear		Rigid axle and leaf spring		
BRAKES Eropt	Ventilated dises			
Front		Ventilated discs		
Rear Leading and trailing drums				
FUEL CONSUMPTION* CO2 emissions g/km		190		
Comparative fuel consumption L/100km		8.2		
Comparative fuer consumption L/100KIII				

EQUIPMENT

COMFORT		
Hydraulic power steering		-
Remote central locking		•
Air conditioning		-
Heater CD player / Radio		-
Speakers	Instrument panel x 2	
INSTRUMENT PANEL	ilistrument paner x 2	•
Digital Clock		
Steering wheel	3-spoke (urethane)	
INTERIOR	3 Spoke (dictilatio)	
Cabin light	Front (3-position)	
Sun visors	Driver / Passenger	
	Ticket holder (driver's side)	
Seat material	Vinyl (grey)	
Front seat	Sliding and reclining	
	Head restraints	
Floor carpet	Front	
Accessory Socket		
Ashtray	Front	
EXTERIOR		
Halogen headlamps		
Front window wipers	2 speed	•
Rear window demister		
Outside door mirrors	Black	
Outside door handles	Black	
Tailgate handle	Black	•
Mud flaps	Front	
	Rear	
Tyres and wheels	185R14C (14" steel)	
SAFETY & SECURITY		
Seatbelts	Front 3-point ELR x 2	
Side impact beams	Front	
	Rear	
High mounted stop lamp		
SRS airbags	Driver	
	Passenger	

ACCESSORIES	PART NUMBER
Floor mat, front	990AA-00817-001
Cargo barrier	990AA-00617-001
Cargo mat	990AA-00817-003
Rear protection bar	990AA-00617-002

COLOURS

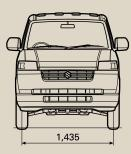


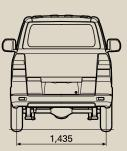


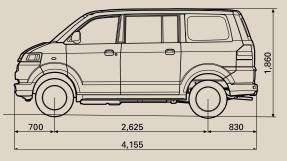
Superior White

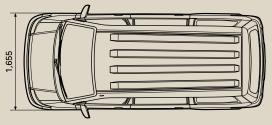
Silky Silver Metallic

DIMENSIONS









All care is taken to ensure the accuracy of this brochure at the time of publication approval. Specifications, features, accessories, prices and model availability may vary from State to State and may change without notice. Always consult your authorised Suzuki Dealer or refer to www.suzuki.com.au for the latest details on all models. SUZUKI AUSTRALIA will not be held liable for any loss as a result of reliance on the content of this brochure, whether in negligence or otherwise. Vehicles are shown for illustrative purposes only and may not depict exact Australian specifications. Published July 2008.

Part No: SUA0015