



The Suzuki Jimny Sierra has always let you do your own thing. Its nimble size makes it ideal for zipping around town, getting in and out of places bigger cars can't handle. And when it's time to get out of town, Jimny Sierra will take you to your favourite secluded beach, your best kept secret fishing hole or your dream camping spot, no matter how far away and secluded it might be.

catch me if vou can



Jimny Sierra's 16 valve, 1.3 litre VVT engine has a thirst for adventure, not fuel.

Don't let Jimny Sierra's size fool you. It's got plenty of room for 4 adults. Or you can fold down the rear seats to give you heaps of flat storage space for your gear, the dogs or whatever.

The reliable 16 valve 1.3L VVT engine has the power and flexibility to tackle city streets or tough off road terrain, and combines with the high performance braking system to give you confidence under any conditions.

Unlike the "soft-roaders" that try and compete with it, the Suzuki Jimny Sierra has all the attributes of a true 4x4. Its sturdy 3 section ladder-frame chassis means it can handle the toughest going. The live front and rear axles and 3-link coil suspension with separate shockers give you better traction over rough ground and better ground clearance in all conditions. And because the wheels are set at the extreme corners of the vehicle, you enjoy generous approach and departure angles.


Add to this Suzuki's renowned Drive Action 4WD system with vacuum hubs, that lets you switch from 2WD to 4WD without even stopping, and there's almost nothing the Jimny Sierra can't tackle.



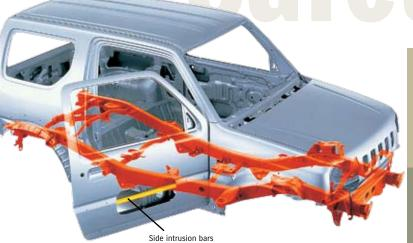
There's no mistaking the strong and unique style of the Jimny Sierra built on 30 years of rugged 4x4 adventure.


















Suzuki launches the LJ10, Japan's first, mass-produced 4x4. It quickly establishes itself as a rugged, reliable, go anywhere vehicle.



The LJ50, the first hardtop 4x4 in the Suzuki range, is released and is first called the "Jimny" in Japan.



The last of the LJ models appear, now in 3 variants - hardtop, softtop and utility, giving the world a wider choice in fun, recreational vehicles.



The SJ410 is released with an even bigger engine and sportier features, creating its reputation as a giant-killer.

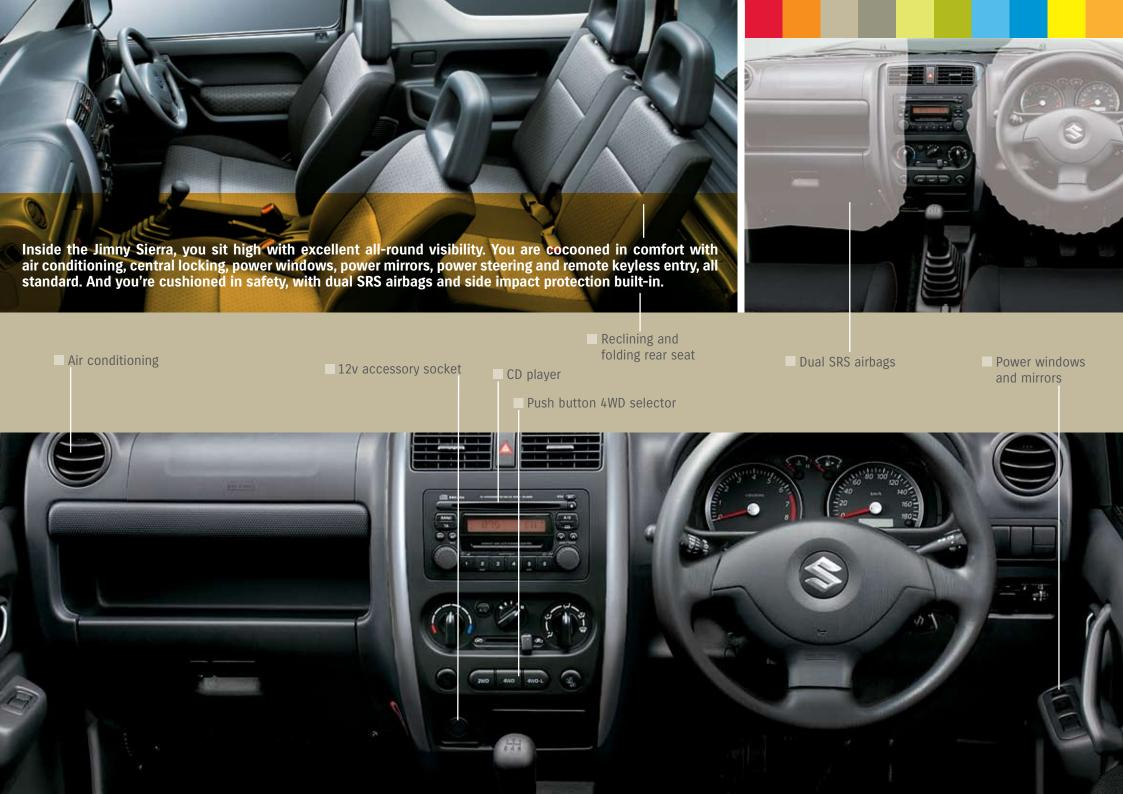


The Suzuki Sierra (Samurai) is released in Australia and the US, becoming the top-selling convertible 4x4 in the US.



1998 Suzuki releases the all new Jimny Sierra to continue the rugged mantle of the legendary Sierra.





Action-pact compact!

Accessories designed to enhance your off-road adventure.















Rear Upper Spoiler

Roof Racks

Front Mud Flap Moulded

Rear Mud Flap Moulded

Side Steps

Spare Wheel Cover

JIMNY SIERRA ACCESSORIES		
DESCRIPTION		PART NUMBER
EXTERIOR		
Headlamp protectors (Front)		990AA-00109-001
Weathershields	RHS	990AA-00209-006
Weathershields	LHS	990AA-00209-007
Bonnet protector		990AA-00309-001
Dust Deflector	Rear	990AA-00409-001
Side step		99000-990YB-784
Mud flap flat	Front	990E0-76J20
Mud flap flat	Rear	990E0-76J30
Exhaust tip	Chrome	99000-99069-402
Spoiler	Upper rear	99000-990YC-582
Mud flap moulded	Front	99000-99056-JBR
Mud flap moulded	Rear	99000-99004-Z60
Tow bar	1100kgs	99000-990YV-A12
Spare wheel cover	Locking	990AA-01309-002
INTERIOR		
Floor mat	MT	990AA-00809-001
Floor mat	AT	99000-00809-002
First aid kit	Small	990AA-02010-006
First aid kit	Large	990AA-02010-003
Door lock knob	Chrome (set of 2)	99000-99079-200

JIMNY SIERRA ACCESSORIES	
DESCRIPTION	PART NUMBER
AUDIO ENTERTAINMENT	
iPOD Interface	990AA-01216-125
SATELLITE NAVIGATION UNITS	
Garmin Streetpilot C510	990AA-01216-510
Garmin NUVI 310	990AA-01216-310
Garmin QUEST	990AA-01210-Q01
Garmin ZUMO 550	990AA-01210-550
ROOF	
Roof Racks	99000-990YT-J01
Aerial Mounting Kit	990AA-00715-AMK
Bike Carrier Fork Mount	990AA-00715-BC2
Ski clips 1 pair	990AA- 00715-SC1
Locking Arm (2 pair skis)	990AA- 00715-LA2
Locking Arm (3 pair skis)	990AA-00715-LA3
Locking Arm (4 pair skis)	990AA-00715-LA4
Locking Arm (6 pair skis)	990AA-00715-LA6
Tie Down Attachments	990AA-00715-TDA
Tie Down Straps Cam Lock (1 pair)	990AA-00715-TDC
Tie Down - Ratchet (1 item)	990AA-00715-TDR
Tie Down Slides (1 pair)	990AA-00715-TDS
Carrier - Water Craft	990AA-00715-WCC
Holder - Water Craft	990AA-00715-WCU
Luggage Tray - Small (1180x920x95)	990AA-00715-LTC
Luggage Box - 360 Litre, LH Open	990AA-00716-360

SPECIFICATIONS

JIMNY SIERRA SPECIFICATIONS			
Transmission		5 speed manual	4 speed automatic
DIMENSIONS			•
Overall length	mm	3,645	
Overall width	mm	1,600	
Overall height	mm	1,705	
Wheelbase	mm	2,250	
Track	Front mm	1,355 1,365	
Hack	Rear mm		
Ground clearance	mm	190	
WEIGHTS			
Kerb weight (min)	kg	1,060	1,075
Gross vehicle mass	kg	1,420	1,420
ENGINE	1	2, . 2 2	3,.22
Туре		M13	Δ \/\/T
Number of cylinders		M13A VVT	
Number of valves		16	
Piston displacement		1,328cc	
Bore stroke			
Bore stroke Compression ratio		78.0 x 69.5	
Maximum output		9.5:1	
Maximum torque		62.5kW / 6,000rpm	
Fuel distribution		110Nm / 4	
FUEL CONSUMPTION		минрон	t injection
		7.0	7.0
Combined litres / 100km		7.3	7.8
CO ₂ emissions grams / km		174	184
TRANSMISSION			
Gear ratio	1st	4.425	2.875
	2nd	2.304	1.568
	3rd	1.674	1.000
	4th	1.190	0.696
	5th	1.000	-
	Reverse	5.151	2.300
Final gear ratio		4.300	4.090
Transfer	High	1.000	1.320
	Low	2.002	2.643
CHASSIS			
Steering		Ball & nut	
Brakes	Front	Discs	
	Rear	Drums	
Suspension	Front	3-Link rigid with coil spring	
	Rear	3-Link rigid with coil spring	
Tyres		205 / 70R15	
Minimum turning radius		4.9m	
Seating capacity		4	
Fuel tank capacity		40L	

JIMNY SIERRA EQUIPMENT		
COMFORT		
Air conditioning	•	
Radio / CD player	•	
Power steering		
Power windows		
Remote keyless entry		
Central door locking		
Electrically adjustable outside mirrors		
INSTRUMENT PANEL		
Tachometer		
Tripmeter		
Digital clock		
Push button 4WD selector		
INTERIOR		
Interior lights (3 positions)		
Sun visors with vanity mirrors (passenger's side)		
12 volt accessory socket		
Day / night rearview mirror		
Sliding and fully reclining front seats		
Adjustable front / rear seat head restraints		
Walk-in sliding seat system (passenger side)		
Reclining and folding rear seats		
Moulded, cloth accented door trim		
Moulded rear quarter trim with pocket / cup holder		
Door pockets		
Centre console with cup holder		
Internal fuel lid opener		
SAFETY AND SECURITY		
Driver & Passenger front SRS airbags		
3-point ELR seatbelts (x4)		
Height adjustable front seatbelt anchorage		
Side impact protection beams		
Engine immobiliser		

JIMNY SIERRA EQUIPMENT		
•		
•		
•		
•		
•		
•		

COLOUR SPECIFICATIONS



Silky Silver Metallic*



Kashmir Blue*



Superior White



Bright Red*



Bluish Black Pearl*



Clear Biege*

^{*}Metallic paint available at additional charge.



There's a Suzuki for every way of life!









SUZUKI Way of Life!

All care is taken to ensure the accuracy of this brochure at the time of publication approval. Specifications, features, prices and model availability may vary from State to State and may change without notice. Always consult your authorised Suzuki Dealer or refer to www.suzuki.com.au for the latest details on all models. SUZUKI AUSTRALIA will not be held liable for any loss as a result of reliance on the content of this brochure, whether in negligence or otherwise. Vehicles are shown for illustrative purposes only and may not depict exact Australian specifications. Published February 2008. SZA2809

www.suzuki.com.au