


Volkswagen New Beetle



The Volkswagen Philosophy.

Innovation. Responsibility. Value. At Volkswagen we pride ourselves on this set of beliefs. So when you make the Volkswagen choice you can be assured that you have chosen a car with this creed at the very core of its inception, its development, and its realisation.


At Volkswagen we have combined the power of innovation with exceptional design to deliver a superior driving experience. Superb technologies such as our low emission petrol and TDI diesel engines not only offer an enhanced driving experience, but significantly reduce both carbon emissions and fuel consumption.

Responsible, efficient environmental considerations such as this not only save you money, but ultimately the planet's precious resources, and is just one example of the many commitments that Volkswagen has made to reduce its carbon footprint.

We are proud of the reputation we have earned for value. A Volkswagen vehicle offers safety, reliability and comfort, making it outstanding value for money. With trusted and timeless German engineering our models are the perfect vehicles for you and your family.









New Beetle.

From its cheeky good looks to its feature-filled interior, the New Beetle has been designed with one thing in mind: fun! And if just looking at it puts a smile on your face, imagine what a drive can do. The New Beetle is a refreshing change – a unique design that can only be described as a modern classic.





Design.

The New Beetle is a vehicle with character and extraordinary styling. Its harmonious curves make the car unique – from the arched roof and the windscreen drawn forward over the bonnet, to the sculptural rear sitting down low to the road. Its silhouette is instantly recognisable – a harmonious convergence of smooth lines and pleasing geometric arches. The result is an unconventional visual statement of optimism, fun and individuality.

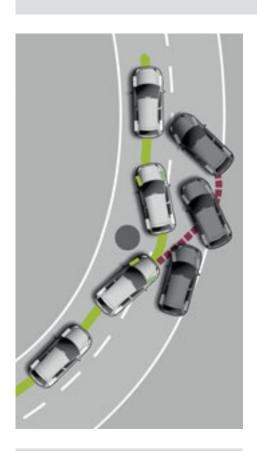
The New Beetle's charm begins with its eye-catching but brilliantly simple styling. Intelligent functionality and exciting looks complement each other – right down to the smallest detail. Every piece is rounded, every surface, smooth. The oval shapes of the headlights and tail lights are perfectly integrated into the New Beetle's fluid contours, and they sit flush with the body. Nothing breaks the sculptured flow.

Safety.

Safety is of the highest priority to Volkswagen and is therefore an overriding theme in the design and engineering of the New Beetle. With a full suite of active and passive safety systems, you can rest assured that your safety has been thoroughly considered.

The New Beetle's safety credentials include its rigid body structure which creates a solid passenger cell. Its body panels are designed to crumple in the event of an accident, absorbing the energy of the impact. The New Beetle's lightweight construction is reinforced with hardened, high strength steel to give occupants maximum protection in an accident.

In an accident, depending on the severity of the impact, the New Beetle's safety features work together to protect occupants by deploying the belt tensioners and airbags. The system also activates the hazard warning lights, the doors are unlocked, interior lights are switched on and the fuel pump is deactivated.



Active Safety – Everything designed to help prevent accidents from happening.

Electronic Stabilisation Program (ESP)

ESP helps ensure that the vehicle goes where you steer it, even in extreme driving conditions. The ESP system constantly compares the actual movement of the vehicle with carefully pre-determined values. Should a situation arise in which the vehicle starts to skid, ESP will apply the brakes to individual wheels and automatically adjust the engine's power output to help correct the problem. It also minimises the likelihood of spinning off on a curve due to understeering or oversteering.

Anti-lock Braking System (ABS)

When braking, wheel speed sensors measure the road wheel speed and should one or more wheels start to lock the ABS system reduces brake pressure to that wheel. This prevents the wheels from locking during heavy or emergency braking, helping enable the vehicle to remain steerable.

Electronic Brake-pressure Distribution (EBD)

Every vehicle's centre of gravity shifts forwards when the brakes are applied. This presents a risk of the rear wheels tending to lock up due to the reduction in traction. Electronic Brake-pressure Distribution uses the solenoid valves in the ABS unit to regulate the braking power at the rear wheels, thereby ensuring maximum braking performance at both the front and rear wheels and preventing the rear end from swerving out due to over-braking in the rear wheels.



Passive Safety – Design measures taken to protect the occupants of vehicles from injury, or to reduce the risk of injury.

Crumple Zones

Front and rear crumple zones absorb the energy of an impact and divert the resulting forces away from the secure passenger safety cell.

Airbags

All New Beetle models feature standard driver and passenger front and front side/head airbags. Airbags combine with the seat belts to help reduce the risk of severe head and chest injuries in collisions. When inflated, airbags cushion the head and upper body and distribute the resulting loads over as large an area as possible.

Safety Optimised Head Restraints

Safety Optimised Head Restraints on the front seats are optimally positioned and specially contoured to help reduce whiplash injuries. In the event of an accident, excellent protection is achieved via the seatback controlling upper body movements, and this is balanced with head movements being controlled via the head restraints.

Seatbelts

Front seat passenger seatbelts are equipped with belt pre-tensioners and belt force limiters. Belt tensioners tighten the seatbelt on impact, pulling it closer to the occupant's body, ideally positioning them for airbag inflation. Belt force limiters reduce seat belt forces on front seat occupants and, in conjunction with belt tensioners and airbags, lessen the risk of upper body injuries. Three-point seatbelts are fitted to all seats, and child seat anchor points are fitted in the rear.

Active Roll Over Protection System (New Beetle Cabriolet)

Sensors recognise a roll-over situation and activate the advanced roll over protection system in just 0.25 seconds. When activated, the rear head restraints pop up in a fraction of a second and when combined with the heavily strengthened windscreen frame, provide a sophisticated safety package.





Leather appointed seating shown is an optional extra

Interior.

The New Beetle's refreshing design and sense of style flows through to its ergonomic interior. Quality materials and finishes define the interior space. The driver's view is focused on a single, circular instrument cluster which utilises distinctive blue illumination. The high quality controls are clearly labelled and placed in the most logical positions, for easy and intuitive access.

Getting comfortable is easy with the height adjustable driver's seat and a height and reach adjustable steering wheel. The standard air conditioning incorporates a dust and pollen filter to trap airborne particles so they don't enter the cabin. In-car entertainment is delivered by a premium six speaker CD sound system with MP3 compatibility. The small vase in the dash complete with a flower defines the spirit of the New Beetle.









The New Beetle Range.

Volkswagen's petrol or turbo diesel engines deliver impressive performance and fuel efficiency. The New Beetle represents intelligent features and extroverted style along with impressive fuel efficiency. Each model in the New Beetle range benefits from active safety systems such as Electronic Stabilisation Program (ESP), and Anti-lock Braking System (ABS) with Electronic Brake-pressure Distribution (EBD). Passive safety is also covered with airbags and front safety optimised head restraints as standard. Innovative technology is at your fingertips via the optional rear parking distance sensors, a 12 volt socket in the centre console, or electrically operated boot opening.

New Beetle Miami. A surprising and delightful combination of form and function.

The New Beetle Miami makes life comfortable through standard air conditioning and power windows. The brilliantly engineered Miami delivers an exceptional drive from its 1.6 litre petrol engine, producing 75kW of power and 148Nm of torque. 5-speed manual or 6-speed automatic transmissions are available. Safety features include Electronic Stabilisation Program (ESP), and Antilock Braking System (ABS) with Electronic Brake-pressure Distribution (EBD), and front and side/head airbags for the driver and front passenger.










New Beetle TDI. Effortless performance and remarkable fuel economy.

The New Beetle TDI makes an impact with remote central locking and a premium sound system with 6 speakers and MP3 compatibility. The impressive and stylish TDI delivers amazing performance and economy from its advanced 1.9 litre turbo diesel engine, producing 77kW of power and an impressive 250Nm of torque. A 5-speed manual transmission is available. Safety features include Electronic Stabilisation Program (ESP), and Anti-lock Braking System (ABS) with Electronic Brake-pressure Distribution (EBD), and front and side/head airbags for the driver and front passenger.

New Beetle Cabriolet. Fun, freedom and excitement with advanced engineering.

The New Beetle Cabriolet's irresistible appeal is enhanced with standard front fog lights, cruise control and an auxiliary input audio socket in the dashboard for MP3 player adaptability. 16" San Antonio alloy wheels are standard. The Cabriolet features an impressive petrol engine that produces 85kW of power and 172Nm of torque. It features a 5-speed manual transmission as standard or the option of a 6-speed automatic. Safety features include Electronic Stabilisation Program (ESP), Anti-lock Braking System (ABS), Electronic Brake-pressure Distribution (EBD), an active roll over protection system and front and side/head airbags for the driver and front passenger.



At the push of a button you can let the outside in. It's simple and takes only 13 seconds. One handle locks and releases the soft top and then the roof is quickly lowered or raised by pressing a button. The New Beetle Cabriolet is a true all-weather soft top. From balmy summer evenings to torrential rain in winter, the electric folding roof is fully insulated, lined and sealed to let you make the most of any weather. The thoughtful design extends to the glass rear window complete with a demister.



Stylish 16" San Antonio alloy wheels are standard on the New Beetle Cabriolet.





Optional Equipment.

Leather appointed seating The New Beetle offers optional leather appointed seating with heated front seats.







Sunroof

The optional slide and tilt adjustable electric sunroof offers a liberating view of the outside world. The sunroof is not available for New Beetle Cabriolet.

0

Optional extras.





Rear Parking Distance Sensors

The optional rear parking distance sensors warn of the distance to obstacles behind the vehicle, and operate by ultrasonic sensors mounted in the bumpers. A warning sound indicates how far the vehicle is from an obstacle. Rear parking $distance\ sensors\ are\ switched\ on\ automatically\ when\ reverse\ gear\ is\ engaged.$



Front Fog Lights

0 Optional front fog lights mounted in the front bumper add a sporty element and an additional safety feature. Front fog lights are standard for New Beetle Cabriolet.

0

Volkswagen Genuine Accessories.

Movement fascinates. In fact, there are few subjects that excite people more, that's because movement is synonymous with freedom. Our comprehensive range of genuine accessories give you the freedom to customise the look and feel of your vehicle to reflect your own personality and individual sense of style.

The product philosophy is simple - to deliver innovative technologies and premium design – right down to the finest detail. Each and every genuine accessory has been designed specifically with the Beetle in mind and has been engineered and rigorously tested to ensure that it meets the same high standards of quality as the vehicle itself.

No matter what you choose you can have peace of mind knowing that any genuine accessory fitted by your local Volkswagen Dealer, at the time of your vehicle purchase will be covered by the same warranty as the vehicle itself.

For more information or to experience the full range of genuine accessories designed to suit the Beetle, visit your local Volkswagen Dealer.





Roof Bar Set



Rubber Floor Mats



Load Sill Protective Film



Ski and Snowboard Holder



Carpet Floor Mats



Beetle Flower



Roof Bars and Bicycle Carrier



Sunblind Rear Window



Mudflaps

Images are for illustration purposes only. Overseas specification vehicles are shown, Bicycle, kayak, skis and snowboard not available for purchase from Volkswagen or its dealers.





17" Siata Alloy Wheel



Rear Roof and Tailgate Spoiler



Locking Wheel Bolt Set



17" Evolo Alloy Wheel



Boot Matt, Moulded Foam



Bluetooth





17" Exor Alloy Wheel



Stainless Steel Pedal Set Bluetooth Phone Kit

Specifications.			
	Miami	١	abriola
Safety and Security		<i> </i>	
Airbags			
Driver and front passenger airbags		S	S
Driver and front passenger side/head airbags	<u></u>	S	_ <u></u>
Anti-theft			
Electronic engine immobiliser	<u></u>	S	S
Body			
Fully galvanised with 12 year anti-corrosion perforation warranty		S	S
Door side impact protection		S	S
Rigid safety cell with front and rear crumple zones		S	S
Active roll over protection system	_	-	S
Brakes			
Anti-lock Braking System (ABS)		S	S
Electronic Brake-pressure Distribution (EBD)		S	S
Child restraint			
Child seat anchor points mounted on rear seat (2)			 S
Front for lights mounted in lower humper			
Front fog lights, mounted in lower bumper Rear fog lamp	<u>O</u>	O S	- <u>S</u> S
Head restraints			
Front safety optimised head restraints, height adjustable	<u>\$</u>	- <u>S</u>	- <u>S</u>
Integrated rear head restraints (2)			- <u> </u>
Rear adjustable and removable (2)			
Locking			
Remote central locking with deadlock mechanism		S	- <u>S</u>
2 stage unlocking (programmable)	<u></u>	- <u>S</u>	- <u>S</u>
Automatic locking after takeoff (programmable)		- <u>S</u>	- <u>S</u>
One touch lock / unlock for driver	<u>\$</u>	<u> </u>	S
Luggage cover, removable	S	S	
Seat belts			
Front height adjustable	<u></u>	S	
Front with pre-tensioners and belt force limiters	<u></u>	S	S
3-point seat belts for all passengers		S	S
Traction control			
Anti-Slip Regulation (ASR)		S	S
Electronic Differential Lock (EDL)	S	S	S
Electronic Stabilisation Program (ESP)	S	S	S
Exterior Equipment / Styling			
Body enhancements			
Chrome strip on body waistline	_		- <u> </u>
Body coloured bumper bars, door handles and exterior mirrors		S	S
Rear roof spoiler		A	_
Rear tailgate spoiler with brake light	A	A	A

Acterior Equipment / Styling cont. Styling cont. Styling	\\\\\\\\\\\\\\\\\\\\\\\\\\\\\\\\\\\\\\	A A A A A A A A	S Cabriolet
badding sill protection film fuldflaps, front and rear imline weather shields foof foof foof bars ficycle, kayak, ski, surfboard and snowboard holder feetro-hydraulic, 3 layer cloth aggage rack fi and luggage box fooneau cover foobbar foothar foothar foothar foothar filloy wheels (San Antonio) 16 x 6½" with 205/55 R16 tyres and anti-theft wheel bolts foothar filloy wheels (Siata) 17 x 7" filloy wheels (Siata) 17	\\\\\\\\\\\\\\\\\\\\\\\\\\\\\\\\\\\\\\	A A A A A A	A A ——————————————————————————————————
tudflaps, front and rear imline weather shields foof foof foof bars foof bars foof bars foof bars foof bars foof bars foof	\\\\\\\\\\\\\\\\\\\\\\\\\\\\\\\\\\\\\\	A A A A A A	A A ——————————————————————————————————
tudflaps, front and rear imline weather shields foof foof foof bars foof bars foof bars foof bars foof bars foof bars foof	\ \ \ \ \ \ \ \ \ \ \ \ \ \ \ \ \ \ \	A A A A	
imiline weather shields boof boof bars cicycle, kayak, ski, surfboard and snowboard holder lectro-hydraulic, 3 layer cloth laggage rack ki and luggage box boneau cover bowbar bowbar bowbar bowbar bowbar with 7-pin flat trailer connector and removable tongue bowbar with 7-pin flat trailer connector and removable tongue bowbar with 8-pin flat trailer connector and removable tongue bowbar with	\\\\\\\\\\\\\\\\\\\\\\\\\\\\\\\\\\\\\\	A A - A	
of bars icycle, kayak, ski, surfboard and snowboard holder lectro-hydraulic, 3 layer cloth laggage rack ici and luggage box lonneau cover lowbor lowbar with 7-pin flat trailer connector and removable tongue /heels lloy wheels (San Antonio) 16 x 6½" with 205/55 R16 tyres and anti-theft wheel bolts lloy wheels (Evolo) 17 x 7½" Alloy wheels (Exor) 17 x 7" Alloy wheels (Siata) 17 x 7" Alloy wh	- - - \	AA	
of bars icycle, kayak, ski, surfboard and snowboard holder lectro-hydraulic, 3 layer cloth laggage rack ici and luggage box lonneau cover lowbor lowbar with 7-pin flat trailer connector and removable tongue /heels lloy wheels (San Antonio) 16 x 6½" with 205/55 R16 tyres and anti-theft wheel bolts lloy wheels (Evolo) 17 x 7½" Alloy wheels (Exor) 17 x 7" Alloy wheels (Siata) 17 x 7" Alloy wh	- - - \	AA	
icycle, kayak, ski, surfboard and snowboard holder lectro-hydraulic, 3 layer cloth laggage rack lectro-hydraulic, 3 layer cloth laggage box land luggage box lonneau cover lowbar lowbar with 7-pin flat trailer connector and removable tongue lloy wheels (San Antonio) 16 x 6½" with 205/55 R16 tyres and anti-theft wheel bolts lloy wheels (Evolo) 17 x 7½" lloy wheels (Evolo) 17 x 7" lloy wheels (Siata) 17 x 7" lloy wheels (Siata) 17 x 7" leel wheels 15 x 6" with 195/65 R15 tyres leel wheels 16 x 6½" with 205/55 R16 tyres leel wheels 16 x 6½" with 205/55 R16 tyres leel wheels 16 x 6½" with 205/55 R16 tyres	- - - \	AA	
lectro-hydraulic, 3 layer cloth laggage rack ci and luggage box Anneau cover by bowbar by bowbar with 7-pin flat trailer connector and removable tongue Anneau (San Antonio) 16 x 6½" with 205/55 R16 tyres and anti-theft wheel bolts lloy wheels (Evolo) 17 x 7½" Alloy wheels (Evor) 17 x 7" Alloy wheels (Siata) 17 x 7" Alloy wheel	- \ \	_ A	S
A ci and luggage box Anneau cover Dowbar Dowbar with 7-pin flat trailer connector and removable tongue Anneau some some some some some some some some			
ci and luggage box prineau cover pwbar pwbar with 7-pin flat trailer connector and removable tongue A theels lloy wheels (San Antonio) 16 x 6½" with 205/55 R16 tyres and anti-theft wheel bolts lloy wheels (Evolo) 17 x 7½" A lloy wheels (Exor) 17 x 7" A lloy wheels (Siata) 17 x 7" A lloy wheels (Siata) 17 x 7" A leel wheels 15 x 6" with 195/65 R15 tyres a leel wheels 16 x 6½" with 205/55 R16 tyres A leel wheels 16 x 6½" with 205/55 R16 tyres			
by bar by bar with 7-pin flat trailer connector and removable tongue A heels Cheels Cheels	- - 		_
by bar with 7-pin flat trailer connector and removable tongue /heels Iloy wheels (San Antonio) 16 x 6½" with 205/55 R16 tyres and anti-theft wheel bolts Iloy wheels (Evolo) 17 x 7½" Alloy wheels (Exor) 17 x 7" Alloy wheels (Siata) 17 x 7" Alloy wheels (Siata) 17 x 7" Alloy wheels 15 x 6" with 195/65 R15 tyres Seel wheels 16 x 6½" with 205/55 R16 tyres		_	
by bar with 7-pin flat trailer connector and removable tongue /heels Comparison of the connector and removable tongue			
theelsIloy wheels (San Antonio) 16 x 6½" with 205/55 R16 tyres and anti-theft wheel bolts-Iloy wheels (Evolo) 17 x 7½"AIloy wheels (Exor) 17 x 7"AIloy wheels (Siata) 17 x 7"Aeel wheels 15 x 6" with 195/65 R15 tyresSeel wheels 16 x 6½" with 205/55 R16 tyres-		Α	
lloy wheels (San Antonio) 16 x 6½" with 205/55 R16 tyres and anti-theft wheel bolts lloy wheels (Evolo) 17 x 7½" Alloy wheels (Exor) 17 x 7" Alloy wheels (Siata) 17 x 7" Alleel wheels 15 x 6" with 195/65 R15 tyres Seel wheels 16 x 6½" with 205/55 R16 tyres			
Iloy wheels (Evolo) 17 x 7½"		_	
Iloy wheels (Exor) 17 x 7"	— - \	Α	A
Iloy wheels (Siata) 17 x 7"		Α	
geel wheels 15 x 6" with 195/65 R15 tyres S geel wheels 16 x 6½" with 205/55 R16 tyres -		Α	
eel wheels 16 x 6½" with 205/55 R16 tyres -		_	
	— - S	S	
/indows			
eat insulating tinted glass S	 S		
eated glass rear window S		S	S
omfort and Convenience			
ir conditioning			
ir conditioning S		<u>S</u>	S
ust and pollen filter S	<u> </u>	<u>S</u>	S
rmrest			
cont centre armrest with integrated storage compartment	<u> </u>	<u>S</u>	
pot opening			
lectrically operated via switch in driver's door and key	5	S	S
ruise Control	-	-	S
up holders			
cont (2)	<u> </u>	S	S
river and passenger sun visors	S	S	S
ntry/warning light in front doors	S	S	S
oor mats			
cont and rear, carpet	5	S	S
cont and rear, rubber	١	Α	Α
vel filler flap			
lectrically operated via switch on driver's door		S	

Standard O Optional extra

Comfort and Convenience cont. Grob handles Front fold away grab handles Goove how Society Headlights Halogen headlights with clear lightweight polycarbonate lenses Headlight-on warning buzzer Internal headlight range adjustment Society In car entertainment Internal headlight range adjustment Society In car entertainment Internal headlight and fog light switch Society In car entertainment S	\ <u>\</u> \ \ \ \ \ \ \ \ \ \ \ \ \ \ \ \ \	Srio
Front fold away grab handles Glove box Heddlights Heddlights Headlight-on warning buzzer Search headlight and fog light switch Search for evertedinment AM/FM radio, theft deterrent warning light and coding Search for evertedinment AM/FM radio, theft deterrent warning light and coding Search for evertedinment AM/FM radio, theft deterrent warning light and coding Search for evertedinment AM/FM radio, theft deterrent warning light and coding Search for evertedinment AM/FM radio, theft deterrent warning light and coding Search for evertedinment AM/FM radio, theft deterrent warning light and coding Search for evertedinment Search for evertedinment Search for and rear (6) Search for and rear (6) Search for and rear (10) Search for and rear for everted search for an everted fisher for a fine for the fisher fo		1 3
Front fold away grab handles Glove box Heddlights Heddlights Headlight-on warning buzzer Search headlight and fog light switch Search for evertedinment AM/FM radio, theft deterrent warning light and coding Search for evertedinment AM/FM radio, theft deterrent warning light and coding Search for evertedinment AM/FM radio, theft deterrent warning light and coding Search for evertedinment AM/FM radio, theft deterrent warning light and coding Search for evertedinment AM/FM radio, theft deterrent warning light and coding Search for evertedinment AM/FM radio, theft deterrent warning light and coding Search for evertedinment Search for evertedinment Search for and rear (6) Search for and rear (6) Search for and rear (10) Search for and rear for everted search for an everted fisher for a fine for the fisher fo		
Glove box S Headlights Headlights Headlight-on warning buzzer S Internal headlight range adjustment S Combined headlight and fog light switch S In car entertainment AM/FM radio, theft deterrent warning light and coding S Auxiliary input audio socket in dashboard - CD player with MP3 compatibility S Brode* adaptor (replaces auxiliary input socket function) A Speakers, front and rear (6) S Speakers, front and rear (10) - Instrumentation S Speedometre & tachometer, electronic odometer and tripmeter, service interval display, fuel gauge, low fuel warning light, brake pad wear indicator, blue adjustable illumination S Roof-windscreen frame mounted digital clock and outside temperature display S Interior highlights A Interior highlights A Interior lighting A Electrically exed steel and gearshift knob A Stainless steel sports pedal set (manual) A A Interior lighting S Front mounted in rear-view mirror housing with time delay <		
Headlights with clear lightweight polycarbonate lenses S Headlight no warning buzzer S Headlight no warning buzzer S Combined headlight range adjustment S Combined headlight and fog light switch S In cer entertoinment S AM/RI radio, theft deterrent warning light and coding S Auxilliary input audio socket in dashboard S CD player with MP3 compatibility S FOD da adaptor (replaces auxiliary input socket function) S Speakers, front and rear (6) S Speakers, front and rear (10) S Speakers acachometer, electronic odometer and tripmeter, service interval display, fuel gauge, low fuel warning light, brake pad wear indicator, blue adjustable illumination S Roof/windscreen frame mounted digital clock and outside temperature display S Interior highlights AD Door sill scuff plates A Foldable windbreak A Leather covered steering wheel and gearshift knob S Stainless steel sports pedal set (manual) A Interior lighting Front mounted in rear-view mirror housing with time delay S Stainless steel sports pedal set (manual) A Interior lighting Front mounted in rear-view mirror housing with time delay S Sea to the compartment light S Sea to the comp		
Haodgen headlights with clear lightweight polycarbonate lenses Headlight-on warning buzzer Combined headlight and fog light switch Solution or entertoinment AM/FM radio, theft deterrent warning light and coding Auxiliary input audio socket in dashboard CD player with MP3 compatibility Speakers, front and rear (6) Instrumentoin Speakers, front and rear (10) Instrumentoin Speakers, front and rear (10) Instrumentoin Speakers, front and rear (10) Instrumentoin Speakers acabe and adjustable illumination Roof/windscreen frame mounted digital clock and outside temperature display, fuel gauge, low fuel warning light, brake pad wear indicator, blue adjustable illumination Roof/windscreen frame mounted digital clock and outside temperature display Interior highlights Auxiliary input and search (10) Instrumentoin Speakers, front and rear (10) Instrumentoin Instrumentoin Instrumentoin Instrumentoin Instrumentoin Instrumentoin rear (10) Instrumentoin I		
Headlight-on warning buzzer S Internal headlight range adjustment S Combined headlight and fog light switch S In cor entertoinment S AMXIFM radio, theft deterrent warning light and coding S Auxiliary input audio socket in dashboard - CD player with MP3 compatibility S Ipoda* adaptor treplaces suisilary input socket function) A Speakers, front and rear (10) - Instrumentofion S Speedometer & tachometer, electronic odometer and tripmeter, service interval display, fuel gauge, low fuel awarning light, brake pad wear indicator, blue adjustable illumination S Roof/windscreen frame mounted digital clock and outside temperature display. S Interior highlights A Alminium gearshift knob (manual) A Door sill scuif plates A Foldable windbreak - Leather covered steering wheel and gearshift knob - Stainless steel sports pedal set (manual) A Interior lighting S Front mounted in rear-view mirror housing with time delay S Rear passenger reading lights <t< td=""><td></td><td></td></t<>		
Internal headlight range adjustment S Combined headlight and fog light switch S In car entertainment In car entertainment AM/FM radio, theft deterrent warning light and coding S Auxiliary input audio socket in dashboard - CD player with MP3 compatibility S iPod® adaptor (replaces auxiliary input socket function) A Speakers, front and rear (10) - Speakers, front and rear (10) - Instrumentation S Speedometer & tachometer, electronic odometer and tripmeter, service interval display, fuel gauge, low fuel warning light, brake pad wear indicator, blue adjustable illumination S Roof/windscreen frame mounted digital clock and outside temperature display S Interior highlights A Aluminium gearshift knob (manual) A Door sill scuff plates A Foldable windbreak - Leather covered steering wheel and gearshift knob - Stainless steel sports pedal set (manual) A Interior lighting S Pont mounted in rear-view mirror housing with time delay S Rear passenger r	<u>S</u>	<u> </u>
Combined headlight and fog light switch S In car entertainment **** AM/FM radio, theft deterrent warning light and coding S Auxiliary input audio socket in dashboard - CD player with MP3 compatibility S iPod® adaptor (replaces auxiliary input socket function) A Speakers, front and rear (6) S Speakers, front and rear (10) - Instrumentation Speedometer & tachometer, electronic odometer and tripmeter, service interval display, fuel gauge, low fuel warning light, brake pad wear indicator, blue adjustable illumination S Roof/windscreen frame mounted digital clock and outside temperature display S Interior highlights Aluminium gearshift knob (manual) A A Clause of the covered steering wheel and gearshift knob A Clause of the covered steering wheel and gearshift knob A Stainless steel sports pedal set (manual) A A leterior lighting S Forton mounted in rear-view mirror housing with time delay S Rear passenger reading lights S Luggage comportment	<u>S</u>	<u> </u>
In cor entertoinment AM/FM radio, theft deterrent warning light and coding Auxiliary input audio socket in dashboard CD player with MP3 compatibility plod® adaptor (replaces auxiliary input socket function) Speakers, front and rear (6) Speakers, front and rear (10) Instrumentation Speakers, front and rear (10) Speakers and rear (10)		
AM/FM radio, theft deterrent warning light and coding Auxiliary input audio socket in dashboard CD player with MP3 compatibility Speakers, front and rear (6) Speakers, front and rear (10) Character & tachometer, electronic odometer and tripmeter, service interval display, fuel gauge, low fuel warning light, brake pad wear indicator, blue adjustable illumination Speedometer & tachometer, electronic odometer and tripmeter, service interval display, fuel gauge, low fuel warning light, brake pad wear indicator, blue adjustable illumination Speedometer & tachometer, electronic odometer and tripmeter, service interval display, fuel gauge, low fuel warning light, brake pad wear indicator, blue adjustable illumination Speedometer & tachometer, electronic odometer and tripmeter, service interval display, fuel gauge, low fuel warning light, brake pad wear indicator, blue adjustable illumination Speedometer & tachometer, electronic odometer and tripmeter, service interval display, fuel gauge, low fuel warning light, brake pad wear indicator, blue adjustable illumination Speedometer & tachometer, electronic odometer and tripmeter, service interval display, fuel gauge, low fuel warning light, brake pad wear indicator, blue adjustable illumination Speedometer & tachometer, electronic odometer and tripmeter, service interval display, fuel gauge, low fuel Speedometer & tachometer, electronic odometer and tripmeter, service interval display, fuel gauge, low fuel A Door ill spellage, low fuel gauge, low fuel Speedometer & tachometer, electronic odometer and tripmeter, service interval display, fuel gauge, low fuel Speedometer & tachometer, electronic odometer and tripmeter, service interval display, fuel gauge, low fuel Speedometer & tachometer, electronic odometer and tripmeter, service interval display, fuel gauge, low fuel Speedometer & tachometer, electronic odometer and tripmeter, service interval display, fuel gauge, low fuel Speedometer & tachometer, electronic odometer and tripmeter, service interval display, fu		
Auxiliary input audio socket in dashboard 5 CD player with MP3 compatibility 6 SiPod® adaptor (replaces auxiliary input socket function) 7 Speakers, front and rear (6) 7 Speakers, front and rear (10) 7 Instrumentation 7 Speedometer & tachometer, electronic odometer and tripmeter, service interval display, fuel gauge, low fuel warning light, brake pad wear indicator, blue adjustable illumination 8 Roof/windscreen frame mounted digital clock and outside temperature display 7 Sepakers, front and rear (10) 8 Roof sill scuff plates 7 Sepakers and sear (10) 8 Speedometer & tachometer, electronic odometer and tripmeter, service interval display, fuel gauge, low fuel warning light, brake pad wear indicator, blue adjustable illumination 8 Soor instrumentation 8 Sepakers in the fuel of the service interval display fuel gauge, low fuel warning light, brake pad wear indicator, blue adjustable illumination 9 Sepakers in the fuel gauge, low fuel and gauge, low fuel warning light sepakers in the service interval display, fuel gauge, low fuel warning light sepakers in the fuel gauge, low fuel gauge, l		
CD player with MP3 compatibility S iPod® adaptor (replaces auxiliary input socket function) A Speakers, front and rear (6) S Speakers, front and rear (10) - Instrumentation Speedometer & tacknometer, electronic odometer and tripmeter, service interval display, fuel gauge, low fuel warning light, brake pad wear indicator, blue adjustable illumination S Roof/windscreen frame mounted digital clock and outside temperature display S Interior highlights Aluminium gearshift knob (manual) A A Poldable windbreak A Ceather covered steering wheel and gearshift knob - Stainless steel sports pedal set (manual) A Interior lighting Front mounted in rear-view mirror housing with time delay S Rear passenger reading lights S Lugage compartment Boot mat, moulded foam A Lugagae compartment light S Mirrors Electrically heated and adjustable with integrated indicator lights S S Secting Secting Secting	S	S
iPod® adaptor (replaces auxiliary input socket function) Speakers, front and rear (6) Speakers, front and rear (10) Instrumentation Speedometer & tachometer, electronic odometer and tripmeter, service interval display, fuel gauge, low fuel warning light, brake pad wear indicator, blue adjustable illumination Roof/windscreen frame mounted digital clock and outside temperature display Kluminium gearshift knob (manual) ADoor sill scuff plates ALuminium gearshift knob (manual) ADoor sill scuff plates ALeather covered steering wheel and gearshift knob Stainless steel sports pedal set (manual) AInterior lighting Front mounted in rear-view mirror housing with time delay Rear passenger reading lights Sear passenger reading lights Luggage compartment Boot mat, moulded foam A Luggage compartment light AC Mirrors Electrically heated and adjustable with integrated indicator lights Searing Seating Easy entry front seats with height adjustment A Sear passenger seating height adjustment A Sear passenger seating heated and solustable with height adjustment A Sear passenger seating heated and solustable with height adjustment A Seating Easy entry front seats with height adjustment		S
Speakers, front and rear (6) S Speakers, front and rear (10) - Instrumentation S Speedometer & tachometer, electronic odometer and tripmeter, service interval display, fuel gauge, low fuel warning light, brake pad wear indicator, blue adjustable illumination S Roof/windscreen frame mounted digital clock and outside temperature display S Interior highlights A Aluminium gearshift knob (manual) A Door sill scuff plates A Foldable windbreak A Leather covered steering wheel and gearshift knob A Stainless steel sports pedal set (manual) A Interior lighting S Front mounted in rear-view mirror housing with time delay S Rear passenger reading lights S Luggage compartment S Luggage compartment light S Mirrors S Electrically heated and adjustable with integrated indicator lights S Power steering S Secting S East yentry front seats with height adjustment S	S	
Speakers, front and rear (10) – Instrumentation Speedometer & tachometer, electronic odometer and tripmeter, service interval display, fuel gauge, low fuel warning light, brake pad wear indicator, blue adjustable illumination \$ Roof/windscreen frame mounted digital clock and outside temperature display \$ Interior highlights A Aluminium gearshift knob (manual) A Door sill scuff plates A Foldable windbreak - Leather covered steering wheel and gearshift knob - Stainless steel sports pedal set (manual) A Interior lighting \$ Front mounted in rear-view mirror housing with time delay \$ Rear passenger reading lights \$ Lugagae compartment \$ Boot mat, moulded foam A Lugagae compartment light \$ Mirrors \$ Electrically heated and adjustable with integrated indicator lights \$ Southing \$ Secting \$ Secting \$	A	A
Instrumentation Speedometer & tachometer, electronic odometer and tripmeter, service interval display, fuel gauge, low fuel warning light, brake pad wear indicator, blue adjustable illumination Roof/windscreen frame mounted digital clock and outside temperature display S Interior highlights Aluminium gearshift knob (manual) A Door sill scuff plates A Foldable windbreak Leather covered steering wheel and gearshift knob Stainless steel sports pedal set (manual) A Interior lighting Front mounted in rear-view mirror housing with time delay S Rear passenger reading lights S Cugage compartment Boot mat, moulded foam A Luggage compartment light S Chirors Electrically heated and adjustable with integrated indicator lights S Cover steering S Secting Easy entry front seats with height adjustment S S		
Speedometer & tachometer, electronic odometer and tripmeter, service interval display, fuel gauge, low fuel warning light, brake pad wear indicator, blue adjustable illumination Roof/windscreen frame mounted digital clock and outside temperature display S Interior highlights Aluminium gearshift knob (manual) A Door sill scuff plates A Foldable windbreak Leather covered steering wheel and gearshift knob Stainless steel sports pedal set (manual) A Interior lighting Front mounted in rear-view mirror housing with time delay S Rear passenger reading lights S Luggage compartment Boot mat, moulded foam A Luggage compartment light S Mirrors Electrically heated and adjustable with integrated indicator lights S Power steering Seating Easy entry front seats with height adjustment		
warning light, brake pad wear indicator, blue adjustable illumination S Roof/windscreen frame mounted digital clock and outside temperature display S Interior highlights A Aluminium gearshift knob (manual) A Door sill scuff plates A Foldable windbreak - Leather covered steering wheel and gearshift knob - Stainless steel sports pedal set (manual) A Interior lighting S Front mounted in rear-view mirror housing with time delay S Rear passenger reading lights S Luggage compartment S Boot mat, moulded foam A Luggage compartment light S Mirrors S Electrically heated and adjustable with integrated indicator lights S Power steering S Seating S Easy entry front seats with height adjustment S		
Interior highlights Aluminium gearshift knob (manual) A Door sill scuff plates A Foldable windbreak - Leather covered steering wheel and gearshift knob - Stainless steel sports pedal set (manual) A Interior lighting S Front mounted in rear-view mirror housing with time delay S Rear passenger reading lights S Luggage compartment S Boot mat, moulded foam A Luggage compartment light S Mirrors S Electrically heated and adjustable with integrated indicator lights S Power steering S Secting S Easy entry front seats with height adjustment S	s	S
Aluminium gearshift knob (manual) A Door sill scuff plates A Foldable windbreak - Leather covered steering wheel and gearshift knob - Stainless steel sports pedal set (manual) A Interior lighting S Front mounted in rear-view mirror housing with time delay S Rear passenger reading lights S Luggage compartment A Luggage compartment light S Mirrors S Electrically heated and adjustable with integrated indicator lights S Power steering S Seating S Easy entry front seats with height adjustment S	S	S
Aluminium gearshift knob (manual) A Door sill scuff plates A Foldable windbreak - Leather covered steering wheel and gearshift knob - Stainless steel sports pedal set (manual) A Interior lighting S Front mounted in rear-view mirror housing with time delay S Rear passenger reading lights S Luggage compartment A Luggage compartment light S Mirrors S Electrically heated and adjustable with integrated indicator lights S Power steering S Seating S Easy entry front seats with height adjustment S		
Door sill scuff plates A Foldable windbreak - Leather covered steering wheel and gearshift knob - Stainless steel sports pedal set (manual) A Interior lighting Front mounted in rear-view mirror housing with time delay S Rear passenger reading lights S Luggage compartment A Boot mat, moulded foam A Luggage compartment light S Mirrors S Electrically heated and adjustable with integrated indicator lights S Power steering S Seating S Easy entry front seats with height adjustment S		
Foldable windbreak —— Leather covered steering wheel and gearshift knob —— Stainless steel sports pedal set (manual) —— Interior lighting Front mounted in rear-view mirror housing with time delay S Rear passenger reading lights S Luggage compartment Boot mat, moulded foam ————————————————————————————————————	$\frac{A}{A}$	
Leather covered steering wheel and gearshift knob Stainless steel sports pedal set (manual) A Interior lighting Front mounted in rear-view mirror housing with time delay Rear passenger reading lights S Luggage compartment Boot mat, moulded foam A Luggage compartment light S Mirrors Electrically heated and adjustable with integrated indicator lights S Power steering Seating Easy entry front seats with height adjustment S S Seating S S Seating S S S S S S S S S S S S S S S S S S S		A
Stainless steel sports pedal set (manual) A Interior lighting Front mounted in rear-view mirror housing with time delay \$ Rear passenger reading lights \$ Luggage compartment A Boot mat, moulded foam A Luggage compartment light \$ Mirrors S Electrically heated and adjustable with integrated indicator lights \$ Power steering \$ Seating S Easy entry front seats with height adjustment \$		
Interior lighting Front mounted in rear-view mirror housing with time delay Rear passenger reading lights S Luggage compartment Boot mat, moulded foam A Luggage compartment light S Mirrors Electrically heated and adjustable with integrated indicator lights S Power steering Seating Easy entry front seats with height adjustment S		A
Front mounted in rear-view mirror housing with time delay Rear passenger reading lights Luggage compartment Boot mat, moulded foam A Luggage compartment light S Mirrors Electrically heated and adjustable with integrated indicator lights S Power steering Seating Easy entry front seats with height adjustment S S A S S S S S S S S S S		
Rear passenger reading lights Luggage compartment Boot mat, moulded foam Luggage compartment light S Mirrors Electrically heated and adjustable with integrated indicator lights S Power steering Seating Easy entry front seats with height adjustment S		
Luggage compartment Boot mat, moulded foam Luggage compartment light S Mirrors Electrically heated and adjustable with integrated indicator lights S Power steering Seating Easy entry front seats with height adjustment S	<u> </u>	
Boot mat, moulded foam Luggage compartment light Mirrors Electrically heated and adjustable with integrated indicator lights Power steering Secting Easy entry front seats with height adjustment S		
Luggage compartment light \$ Mirrors Electrically heated and adjustable with integrated indicator lights \$ Power steering Seating Easy entry front seats with height adjustment \$		
Mirrors Electrically heated and adjustable with integrated indicator lights S Power steering Seating Easy entry front seats with height adjustment S	A	A
Electrically heated and adjustable with integrated indicator lights Power steering Seating Easy entry front seats with height adjustment S	S	S
Power steering S Seating Easy entry front seats with height adjustment S		
Seating Easy entry front seats with height adjustment S	s	s
Seating Easy entry front seats with height adjustment S		s
Easy entry front seats with height adjustment S		
P-14:	<u>S</u>	<u> </u>
Folding rear seat backrest and seat base S	<u> </u>	
Rear seat load through provision, lockable –		
Steering wheel		
Height and reach adjustable S	<u> </u>	S
3 spoke steering wheel S		S
Leather covered steering wheel		S
Storage		
Glove box with illumination, lockable S		s
Front seat backrest storage pockets S		S
Front door storage nets S	S	
Front door and rear side storage pockets –		S
Roof mounted storage area (without sunroof)	S	
Overhead driver sunglass storage S	S	

Comfort and Convenience cont.	Miami		Cabriolet
Upholstery			
'Luna' cloth seat upholstery	S	S	<u> </u>
Vase			
With flower	S	S	S
Vanity mirrors			
Illuminated on driver's and passenger's side with cover	S	S	S
Windows			
Power front with safety roll-back function	- <u> </u>		
Power front and rear with safety roll-back function			
Driver with one-touch up-down	S	S	S
Driver with button for simultaneous lowering and closing of all four windows			S
Key operated convenience close and open feature	S	S	S
Sun blind for rear window	A	A	
Wipers			
2 speed with wash/wipe and intermittent wipe with 4 position delay	S	S	S
12V socket			
Centre console	S	S	S
Optional Equipment			
Automatic transmission			
6 speed with Tiptronic function and Dynamic Selection Program (DSP)	0		0
Electric glass sunroof, slide and tilt adjustable with sunblind	0	0	
Front fog lights, mounted in lower bumper	0	0	S
Metallic / Pearl Effect paint	0	0	0
Parking distance sensors, rear	0	0	0
Upholstery			
Leather appointed seat upholstery with individually heated front seats Some parts of the leather appointed seat upholstery will contain man made material Leather covered steering wheel	0	0	0

Technical Specifications.





Technical Specifications

·			. —————————————————————————————————————			
Engine	1.6	Litre	1.9 Litre TDI	2.0 Litre		
Туре	4 cylinder	inline petrol	4 cylinder inline turbo diesel	4 cylinder inline petrol		
Installation	Front tr	ansverse	Front transverse	Front tr	Front transverse	
Cubic capacity, litres/cc	1.6 / 1595		1.9 / 1896	2.0 / 1984		
Bore/stoke, mm	81.0	/ 77.4	79.5 / 95.5	82.5 / 92.8		
Max power, kW @ rpm	75 @	5600	77 @ 4000	85 @ 5400		
Max torque, Nm @ rpm	148 @	@ 3800	250 @ 1900	172 @ 3200		
Compression ratio		.5:1	19.0:1	10	.3:1	
Fuel system	Multi-poi	nt injection	Bosch EDC with unit injectors (Pumpe Düse)	Multi-point injection		
Ignition system	Elec	tronic	Compression	Electronic		
Exhaust emission control	•	converter, sensors	Exhaust gas recirculation, and oxidising catalytic converter	Catalytic converter, oxygen sensors		
Emission level	Eu	iro 4	Euro 4	Euro 4		
Fuel type (Recommended)		unleaded minimum	Diesel 49CN	Premium unleaded 95 RON minimum		
Transmission	Front w	heel drive	Front wheel drive	Front wheel drive		
Gearbox	5 speed manual	6 speed automatic	5 speed manual	5 speed manual	6 speed automatic	
Performance#						
0 – 100km/h, seconds	11.6	13.2	11.5	11.7	12.9	
Fuel consumption*						
Combined, L/100km	7.7	8.1	5.6	8.8	9.2	
Urban, L/100km	10.5	11.5	7.0	12.0	13.3	
Extra Urban, L/100km	6.1	6.7	4.8	6.9	6.9	
CO ₂ emission g/km	185	194	148	212	227	
Fuel tank capacity, L		55	55	Ę	55	

[#] Please note performance figures are sourced from overseas data where equipment levels by model variant may vary.

* Fuel consumption figures according to Australian Design Rule (ADR) 81/02.

The driving style, road and traffic conditions, environmental influences and vehicle condition can in practice lead to consumption figures which may differ from those calculated with these standards.

Technical Specifications.








Technical Specifications

Running Gear							
Suspension							
Front axle		MacPl	nerson struts, coil springs, ant	i-roll bar			
Rear axle	Torsion beam axle, trailing arms, coil springs, anti-roll bar						
Steering	Power assisted rack & pinion steering						
Brake Systems	Anti-lo		(ABS) with Electronic Brake- Electronic Stabilisation Progra				
Brakes							
Front			Ventilated discs				
Rear			Solid discs				
Turning circle			10.9				
Weights	1.6	litre	1.9 litre TDI	2.0	litre		
	5 speed manual	6 speed automatic	5 speed manual	5 speed manual	6 speed automatic		
Tare vehicle weight kg	1210	1247	1292	1338	1368		
Towing capacity kg							
Braked	10	000	1000		000		
Unbraked	6	600	600	6	600		
Towbar load limit kg		75	75	,	75		
Max. roof load kg		50	50		_		

Exterior dimensions	New Beetle	New Beetle Cabriolet
Overall length mm	4129	4129
Width mm	1721	1721
Height mm	1498	1502
Wheelbase mm	2516	2516
Track mm		
Front	1507	1507
Rear	1487	1487
Interior dimensions		
Luggage area volume L		
Seat upright	209	201
Seat folded	527	_
Luggage floor length mm		
Seat upright	701	676
Seat folded	1238	
Boot width at widest point mm	1101	
Width between wheel arches mm	1007	996
Luggage load height mm	738	465



Colours.



Deep Black Pearl Effect



Reflex Silver Metallic



Salsa Red



Sunflower



Harvest Moon



Laser Blue Pearl Effect (Only available for New Beetle)






Upholstery.

Optional Beige Leather#

Appointed Seat Upholstery



Black Luna Cloth



Optional Black Leather **Appointed Seat Upholstery**



Optional Red Leather† **Appointed Seat Upholstery**

^{*} Beige cloth is not available with following New Beetle exterior paint colours: Sunflower and Reflex Silver Metallic. Additionally Beige Cloth for New Beetle Cabrolet is not available with Salsa Red.

[#] Beige Leather appointed seat upholstery is not available with following New Beetle exterior paint colours: Reflex Silver Metallic and Sunflower. Additionally Beige Leather for New Beetle Cabriolet is not available with Salsa Red.

[†] Red Leather appointed seat upholstery is only available with the following exterior paint colours: Reflex Silver Metallic and Deep Black Pearl Effect. Please note Metallic and Pearl Effect paint are optional at extra cost. The print process does not allow for exact reproduction of the exterior or the $upholstery\ colours.\ For\ further\ details\ please\ contact\ your\ Volkswagen\ Dealer.$

Owning a Volkswagen.

Volkswagen New Vehicle Warranty

Every new Volkswagen passenger vehicle is covered by a 3-year/100,000km (whichever occurs first) manufacturer's warranty, which includes Volkswagen Assist (24hr roadside assistance). Every new Volkswagen passenger vehicle is also covered by a 3-year paintwork and 12-year anti-corrosion perforation warranty.

Volkswagen Assist – 24 Hour Roadside Assistance

As a valued customer, you can be assured that wherever you travel within Australia, you will have access to roadside assistance, 24 hours a day, 365 days a year. This is complimentary for the duration of the vehicle's original Volkswagen warranty period. You will receive help in the event of a breakdown or accident and if required, your vehicle will be mobilised or transported to an Authorised Volkswagen Repair Centre.

As a Volkswagen owner you will also have access to the additional benefits of accommodation and car rental if your vehicle cannot be mobilised within 24 hours, when you are over 100kms away from home. Volkswagen Roadside Assist can also be renewed at the expiry of the original warranty, ensuring ongoing coverage for your vehicle.

Volkswagen Extended Warranty

To give you added peace of mind and the assurance of added security, you have the option to extend the factory warranty to suit your ownership cycle. If your Volkswagen was purchased new by you, we can offer you a 36 month/60,000km extension on your already existing Volkswagen manufacturers Warranty. Have the assurance that your Volkswagen remains a Volkswagen. For further information regarding warranty and extending your vehicles factory warranty, please consult your local Volkswagen dealer, refer to your owner's handbook or visit www.volkswagen.com.au.

Volkswagen Service

Your Authorised Volkswagen Service Centre is part of Volkswagen's global Quality Management System, ensuring all dealers are certified to ISO 9001:2000 – an internationally recognised Quality Standard. Authorised Volkswagen Service Centres have factory trained Technicians equipped with the very latest diagnostic equipment, specialist tooling and Volkswagen Genuine Parts. An Authorised Volkswagen Service Centre undertakes work in accordance to factory specified guidelines and maintenance schedules.

Volkswagen Genuine Parts®

Volkswagen Genuine Parts® are designed for your vehicle and approved by Volkswagen, with particular regard to safety. The workmanship, dimensional accuracy and materials used in these parts comply with factory specifications. To ensure safety and reliability, Volkswagen recommends the use of Volkswagen Genuine Parts®. Volkswagen Authorised Dealers offer a 2-year warranty on Genuine Parts from the date of purchase.

Volkswagen Finance

Buying, Borrowing or Leasing, Volkswagen Finance will certainly make you think differently about financing and insuring your new Volkswagen. Committed to meeting the needs of Volkswagen drivers, across Australia, we offer a range of leasing, financing and insurance products, each with distinct advantages depending on your specific circumstances. Our packages are personalised to suit your individual requirements. You design your plan so that it meets your budgeting needs and can rest assured that there will be no surprises along the way. Speak to your local participating Volkswagen Dealer today to put together a financial solution that best suits your lifestyle.

Glossary.

Anti-lock Braking System (ABS)

When braking, wheel speed sensors measure the road wheel speed and should one or more wheels start to lock the ABS system reduces brake pressure to that wheel. This prevents the wheels from locking during heavy or emergency braking, enabling the vehicle to remain steerable.

Anti-Slip Regulation (ASR)

ASR is a switchable traction control system that prevents the driven wheels from spinning under acceleration by reducing engine torque. It is active at speeds above 40km/h.

Electronic Brake-pressure Distribution (EBD)

Electronic, more sophisticated means of regulating the ratio of front/rear brake pressure. Settings are varied according to driving and load conditions to ensure each wheel is braked to the optimum extent.

Electronic Differential Lock (EDL)

EDL improves driving and steering characteristics when accelerating on road surfaces where each wheel has a different degree of traction. The system operates automatically and is combined with the ABS system. Using the ABS wheel sensors, EDL monitors the speed of the individual driving wheels. When a difference in driving wheel speed is detected (i.e. when one wheel starts to spin due to differences in road surfaces, e.g. due to water or dirt) the system brakes the spinning wheel, transferring engine power to the wheel with the best traction. EDL is active in forward and reverse and operates up to 40km/h.

Electronic Stabilisation Program (ESP)

ABS, EDL and ASR traction control systems are integrated into the Electronic Stabilisation Program (ESP). In short, ESP helps ensure that the vehicle goes where you steer it even in extreme driving conditions. The ESP system constantly compares the actual movement of the vehicle with pre-determined values and should a situation arise where the vehicle starts to skid, ESP will apply the brakes to individual wheels and automatically adjust the engine's power output to correct the problem. ESP prevents the vehicle from losing control when trying to avoid an accident, for example. It also prevents spinning off on a curve due to either understeer or oversteer.



Australian Environmental Strategy.

Steps Towards Sustainability

To Volkswagen Group Australia, sustainability means taking responsibility for the environment, as well as actively participating in the development of society. We believe sustainability offers opportunities for long-term innovations, new approaches, efficient technologies and ground-breaking products. Our organisation has established an Environment Committee to manage our business activities and reduce our environmental impact.

Carbon Management Strategy

We have developed a Carbon Management Strategy to identify and manage carbon emissions from our business activities. Our fuel usage from company cars and energy usage were calculated to measure our Carbon Footprint, and comprehensive carbon reduction targets have been set. Volkswagen Group Australia aims to downsize its environmental footprint in the future.

Carbon Management Program

Our range of vehicles has earned a reputation for fuel efficiency. We're working to extend that efficiency throughout our entire operational structure. We've initiated a Carbon Management Program, to recommend changes to achieve emissions reductions. We're making real changes in reducing our carbon footprint.

Environmentally Friendly Engines

Our TSI twin or single-charged petrol engines achieve impressive fuel efficiency with reduced CO₂ emissions. Our TDI diesel engines use less fuel and have lower emissions, with the benefits of high torque and performance. Our diesel particulate filter extracts soot from vehicle exhaust emissions. Numerous engines already fulfill the stringent forthcoming Euro 5 emissions standard.



Volkswagen is distributed by Volkswagen Group Australia Pty Ltd, The Lakes Business Park, 6 Lord Street, Botany, NSW 2019. ABN 14 093 117 876. Specifications are as planned at November 2010, for Model Year 2010 and are subject to change without notice or obligation. Cars and accessories shown may be overseas models. Fuel consumption figures according to Australian Design Rules (ADR) 81/02. All Volkswagen approved parts and accessories are warranted for 2 years/unlimited kilometres. All information in this brochure is correct at the time of publication, however variations may occur from time to time and Volkswagen, in so far as it is permitted by law to do so, shall not be liable in any way as a result of any reliance by any person on anything contained in this brochure. The colours shown in this brochure are indicative only and may vary from actual items owing to the printing process. Authorised Volkswagen dealers will provide up-to-date information on model application, design feature, prices and availability on request.
Volkswagen Insurance & Volkswagen Extended Warranty are provided by Allianz Australia Insurance Limited (Allianz), AFS Licence No. 234708, ABN 15 000 122 580. In arranging this insurance Volkswagen Financial Services Australia Limited, ABN 20 097 071 460 & Volkswagen Group Australia Pty Ltd, ABN 14 093 117 896 and the authorised dealers act as agents of Allianz and not as your agent. Volkswagen Finance is a trading name of Volkswagen Financial Services Australia Limited. Locked Bag 5009, Alexandria NSW 2015. Tel: 02 9695 6311.



Volkswagen New Beetle

November 2010 Publication: VGA3004G

Internet: www.volkswagen.com.au