









### Camping equipment

- Manual elevating roof with two side windows and panorama front opening window
- Fully sprung loft bed (1,200mm x 2,000mm) with comfortable mattress
- · Bed extension for rear bench seat with comfort sleeping mattress
- · Camping table and two folding chairs
- · Camper control unit with touch screen
- · Pull-out awning with housing and rail in black or
- · Magnetic rechargeable torch

#### **Driver Assistance Systems**

- · Front Assist with City Emergency Brake (CEB)\*
- Crosswind Assist\*
- · Side Assist (Blindspot monitoring) with Rear Traffic
- · Driver Fatigue Detection\*
- · Hill-Start Assist
- Multi-Collision Brake (MCB)
- Electronic Stabilisation Programme (ESP)
- Traction Control System (TCS)
- · Anti-lock braking system and brake assist
- · Driver and front passenger front and side/head
- Front and Rear Parking Sensors\*
- · Rear View Camera\*

#### Interior

- Five (5) or Seven (7) seater¹
- 3-seater bench with reclining seat mechanism and storage compartment, movable, in 3rd row
- 180° swivel seats with armrests and lumbar supports for driver and front passengers seats
- Leather-wrapped steering wheel, height and longitudinal adjustment
- · Rear seat rail system, allowing longitudinal
- · Carpet floor for front cabin in Titanium Black
- Plastic floor for passenger compartment in Titanium
- Cloth seat covering in "Quadratic"
- · LED interior lighting with two reading lights in the roof console

#### Exterior

- · H7 twin halogen headlights
- · Radiator grille with double chrome trim strip
- Daytime running lights (DRL)
- · Power latching sliding doors, left and right
- Power latching rear tailgate with window and wiper/
- · 17-inch Alloy wheels 'Aracaju'
- Full sized steel spare wheel
- Body colour bumpers, exterior door mirror housings and door handles
- Privacy glass in the passenger compartment

## Function

- Electromechanical power steering
- 8" audio and satellite
- Two USB-C ports and wireless App-Connect~
- · Adaptive Cruise Control (ACC)\*
- · Electronic immobiliser
- Central locking with remote control
- Power windows and heated electric folding exterior mirrors
- Climatronic air conditioning system
- · Programable auxiliary air parking heater
- · Automatic headlights with rain sensing wipers and dimmable rear view mirror
- Second battery
- Electric interior child lock
- Tyre pressure monitoring system

<sup>\*</sup> Safety technologies are designed to assist the driver, but should not be used as a substitute for safe driving practices.

<sup>~</sup> App-Connect is compatible for selected apps with the latest smartphone versions of iOS and Android, active data service, optional connection cable (sold separately). 1. Seven (7) seats only available on TDI340 DSG front-wheel drive variant.

# Maximum comfort. Total freedom

The spacious cabin offers excellent acoustic and thermal insulation while providing plenty of room to spread yourself out. Accommodates sleeping for up to four people including the loft space which is fitted with sprung bed base and a panorama window with clear view to the horizon. The central camper control panel enables you to dim the LED ambient lighting, manage the heating system and operate the optional electro-hydraulic elevating roof.



Block out blinds for privacy and quality sleep. The front windscreen can be blacked out by two roller blinds and the side windows by magnetic curtains. The integrated roller blinds can be pulled down in guide rails and ensure the windows are screened in all sides. Their reflective aluminium coating on the outside provides additional protection against the heat.



Comfort at your fingertips. The camper control panel provides you with a digital central unit that you can use to conveniently control many different functions such as setting auxiliary parking heater to

continuously operate though out the night.



Elevating Roof. The manual elevating roof can be easily unlocked through the interior opening and then pushed up. Alternatively the optional electro-hydraulic elevating roof can be opened and closed via a push of a button using the camper control panel.









#### The new generation 4MOTION all-wheel drive.

4MOTION all-wheel drive provides impressive traction, optimum handling and greater steering control, helping you master difficult conditions. The power transmission adjusts automatically to the driving situation via an electronically controlled clutch on the rear axle.



#### Dual clutch gearbox DSG.

The standard 7-speed dual clutch gearbox (DSG) delivers fully automatic, almost imperceptible gear changing with no interruption in power flow, significantly enhancing driving comfort and

#### Mechanical differential lock.

The mechanical differential lock is available as an option for the rear axle, providing additional support to the 4MOTION all-wheel drive making it easier to pull away in difficult off-road conditions and making the California one of the most effective all-terrain vehicles in its class.

#### Hill Descent Assist.

This optional system allows you to descend slopes in a safe, controlled way by regulating the engine speed and applying the brakes as necessary.



## Volkswagen **Accessories**

Volkswagen Genuine Accessories ensures your Volkswagen remains 100% Volkswagen. The extensive range of California Beach.

Accessories provides you with the opportunity to adapt your vehicle even more precisely to your individual needs. From transport, exterior and interior solutions to alloy wheels that perfectly complement your Volkswagen.



01 Travel & Comfort system - Tablet holder. The Volkswagen innovative Travel & Comfort system has a basic module that is simply fixed between the front seat headrest mountings and can be used with various attachments which brings comfort and convenience to any journey.

Please contact your local Volkswagen Dealer for compatible tablet devices.





**02** Bicycle tailgate carrier. With the ability to carry up to four adult sized bikes (max payload of 60kg), this genuine bicycle carrier is the perfect accessory for when travelling with friends or family. Designed to work around you, the carrier does not prohibit the opening of the tailgate, and allows the vehicle to be used as normal when the bikes are removed from the rack.

03 Tow bar kit. The Volkswagen California Beach towbar is designed for perfect integration with your vehicle chassis and tested to meet the stringent Australian and Volkswagen engineering standards. The genuine electrical installation kit provides the electrical supply, and ensures that the trailer can be operated safely. Full integration into the vehicle's CAN-bus network is provided for all components, including support for the vehicle-trailer stabilisation system.







**O4 Slimline weathershields.** Enjoy the circulating fresh air, even when it's raining or snowing, or avoid the unpleasant build-up of heat on hot days by opening the windows slightly. Front only.

**05 Roof bars.** The genuine roof bars provide the base for all roof attachments with an aerodynamic design to suit the California Beach.

**06** Rubber floor mat set. The Volkswagen rubber mats protect your vehicle interior from dirt and moisture. They are designed to fit perfectly, are easy to clean and have a non-slip underside. For the front only.

## Solid paint finishes







**Ascot Grey** 









Copper Bronze

Metallic paint finishes

Indium Grey

Candy White

Fortana Red

Bay Leaf Green

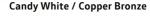
Starlight Blue

Reflex Silver

Mojave Beige

Two-tone paint finishes







Candy White / Bay Leaf Green



Candy White / Ascot Grey





Cloth seat upholstery in Titanium Black



Two-colour microfleece seat upholstery in Palladium/Titanium Black



ARACAJU 7 J x 17. In silver. With

17" alloy wheel -

235/55 R 17 tyres

Please note that the above accessories may have an effect on fuel efficiency. Items such as sports equipment are for illustration purposes only and are not available for purchase from Volkswagen Australia or its dealers. Overseas models are shown for illustrative purposes only. For a full range of genuine accessories please refer to the model specific accessories tab at www.volkswagen.com.au

Please note: Metallic and Two-tone paint are optional at extra costs. The print process does not allow for exact reproduction of the exterior or the upholstery colours. Please contact your Volkswagen Dealer for further information on colours and upholstery combinations.

## **Features and Specifications**

| Safety and Security   | Beach<br>TD1340<br>front-wheel drive | Beach<br>TDI340/TDI450<br>4MOTION<br>all-wheel drive |
|---|--------------------------------------|--|
| Airbags   |                                      |  |
| Front airbag for driver and front passenger   | <u> </u>                             | •  |
| Side/head airbags for driver and front passenger  | •                                    | •  |
| Seat belts  |                                      |  |
| 3-point seat belts with height adjustment and belt tensioners for driver and front passenger                          | •                                    | •  |
| 3-point seat belts for all rear seats   | •                                    | •  |
| Seat belt warning light and buzzer for driver's seat  | •                                    | •  |
| Child Restraints  |                                      |  |
| Child seat top tether and ISOFIX anchorage points (for 2nd row Captain's chairs)                                      | •                                    | _  |
| Child seat top tether and ISOFIX anchorage points (for 3-seater bench seat)   | •                                    | •  |
| Brakes and Traction Control   |                                      |  |
| Multi-Collision Brake (MCB)   | •                                    | •  |
| Electronic Stabilisation Programme (ESP)  | •                                    | •  |
| Anti-lock Braking System (ABS)  | •                                    | •  |
| Brake Assist System (BA)  | •                                    | •  |
| Traction Control System (TCS)   | •                                    | •  |
| Electronic Differential Lock (EDL)  | •                                    | •  |
| Hill Hold Control   | •                                    | •  |
| Mechanical rear differential lock   | <u> </u>                             | P  |
| Hill Descent Control  |                                      | P  |
| Driver Assistance Technology*   |                                      |  |
| Driver Alert (Fatigue Detection System)   | •                                    | •  |
| Front and rear park distance control with rear view camera system   | <u> </u>                             | •  |
| Lane Change Assist "Side Assist" (Blindspot monitoring)   | <u> </u>                             | •  |
| Forward Collision Warning "Front Assist" with City Emergency Braking (City EB)  | <u> </u>                             |  |
| Park Assist with side protection  | P                                    | P  |
| Lighting  |                                      |  |
| Twin halogen headlights (H7)  | •                                    | •  |
| Daytime running lights (DRL)  | •                                    | •  |
| LED headlamps with separate LED daytime running lights and LED tail lights  | Р                                    | Р  |
| Automatic headlight activation with separate daytime running lights, "Leaving Home" and manual "Coming Home" function | •                                    | •  |

<sup>\*</sup>Safety technologies are designed to assist the driver, but should not be used as a substitute for safe driving practices.

Standard
 Optional
 Part of package

| Safety and Security (continued)   | Beach<br>TDI340<br>front-wheel drive | Beach<br>TDI340/TDI450<br>4MOTION<br>all-wheel drive |
|---|--------------------------------------|--|
| Lighting  |                                      |  |
| Headlight range adjustment (manual)   |                                      | •  |
| Headlight range adjustment (automatic)  | P                                    | P  |
| High stop light   |                                      | •  |
| Rear fog light  | •       •                            | •  |
| Locking   |                                      |  |
| Engine immobiliser (electronic)   |                                      |  |
| Central locking system with radio remote control and interior release mechanism   |                                      |  |
| Two (2) remote control folding keys   |                                      | •  |
| Electric interior child lock  | •                                    | •  |
| Head Restraints   |                                      |  |
| Front safety head restraints, height adjustable   | •                                    | •  |
| Rear head restraints, height adjustable for all seating positions   | •                                    | •  |
| Exterior Equipment / Styling  |                                      |  |
| Roof  |                                      |  |
| Roof  Manual operated elevating roof with two side windows and front opening window in Basalt Grey  | •                                    | •  |
| Roof  Manual operated elevating roof with two side windows and front opening window in Basalt Grey  Electro-hydraulic elevating roof with two side windows and front opening window in Basalt Grey  | •<br>O                               | •  |
| Roof  Manual operated elevating roof with two side windows and front opening window in Basalt Grey  Electro-hydraulic elevating roof with two side windows and front opening window in Basalt Grey  Mounting rails on the roof (preparation for movable roof racks)   |                                      |  |
| Roof  Manual operated elevating roof with two side windows and front opening window in Basalt Grey  Electro-hydraulic elevating roof with two side windows and front opening window in Basalt Grey  | 0                                    | 0  |
| Roof  Manual operated elevating roof with two side windows and front opening window in Basalt Grey  Electro-hydraulic elevating roof with two side windows and front opening window in Basalt Grey  Mounting rails on the roof (preparation for movable roof racks)   | 0                                    | 0  |
| Roof  Manual operated elevating roof with two side windows and front opening window in Basalt Grey  Electro-hydraulic elevating roof with two side windows and front opening window in Basalt Grey  Mounting rails on the roof (preparation for movable roof racks)  LED lighting in the elevating roof, dimmable  Doors  Sliding door left and right with power latching   | 0                                    | 0  |
| Roof  Manual operated elevating roof with two side windows and front opening window in Basalt Grey  Electro-hydraulic elevating roof with two side windows and front opening window in Basalt Grey  Mounting rails on the roof (preparation for movable roof racks)  LED lighting in the elevating roof, dimmable  Doors  | O<br>•                               | 0  |
| Roof  Manual operated elevating roof with two side windows and front opening window in Basalt Grey  Electro-hydraulic elevating roof with two side windows and front opening window in Basalt Grey  Mounting rails on the roof (preparation for movable roof racks)  LED lighting in the elevating roof, dimmable  Doors  Sliding door left and right with power latching   | O<br>•                               | •  |
| Roof  Manual operated elevating roof with two side windows and front opening window in Basalt Grey  Electro-hydraulic elevating roof with two side windows and front opening window in Basalt Grey  Mounting rails on the roof (preparation for movable roof racks)  LED lighting in the elevating roof, dimmable  Doors  Sliding door left and right with power latching  Electric sliding door left and right including roll-back function and interior sound warning  Power latching tailgate with window and wiper/washer  Windows  | •<br>•                               | •  |
| Roof  Manual operated elevating roof with two side windows and front opening window in Basalt Grey  Electro-hydraulic elevating roof with two side windows and front opening window in Basalt Grey  Mounting rails on the roof (preparation for movable roof racks)  LED lighting in the elevating roof, dimmable  Doors  Sliding door left and right with power latching  Electric sliding door left and right including roll-back function and interior sound warning  Power latching tailgate with window and wiper/washer   | •<br>•                               | •  |
| Roof  Manual operated elevating roof with two side windows and front opening window in Basalt Grey  Electro-hydraulic elevating roof with two side windows and front opening window in Basalt Grey  Mounting rails on the roof (preparation for movable roof racks)  LED lighting in the elevating roof, dimmable  Doors  Sliding door left and right with power latching  Electric sliding door left and right including roll-back function and interior sound warning  Power latching tailgate with window and wiper/washer  Windows  | •<br>•<br>•                          | •  |
| Roof  Manual operated elevating roof with two side windows and front opening window in Basalt Grey Electro-hydraulic elevating roof with two side windows and front opening window in Basalt Grey Mounting rails on the roof (preparation for movable roof racks) LED lighting in the elevating roof, dimmable  Doors  Sliding door left and right with power latching Electric sliding door left and right including roll-back function and interior sound warning Power latching tailgate with window and wiper/washer  Windows  Heat-insulating windshield made of laminated glass Heat-insulating glass (green) Rear privacy glass  |                                      | •<br>•<br>•  |
| Roof  Manual operated elevating roof with two side windows and front opening window in Basalt Grey  Electro-hydraulic elevating roof with two side windows and front opening window in Basalt Grey  Mounting rails on the roof (preparation for movable roof racks)  LED lighting in the elevating roof, dimmable  Doors  Sliding door left and right with power latching  Electric sliding door left and right including roll-back function and interior sound warning  Power latching tailgate with window and wiper/washer  Windows  Heat-insulating windshield made of laminated glass  Heat-insulating glass (green)  Rear privacy glass  Side windows (opening) in sliding doors  |                                      | •<br>•<br>•<br>•                                     |
| Roof  Manual operated elevating roof with two side windows and front opening window in Basalt Grey  Electro-hydraulic elevating roof with two side windows and front opening window in Basalt Grey  Mounting rails on the roof (preparation for movable roof racks)  LED lighting in the elevating roof, dimmable  Doors  Sliding door left and right with power latching  Electric sliding door left and right including roll-back function and interior sound warning  Power latching tailgate with window and wiper/washer  Windows  Heat-insulating windshield made of laminated glass  Heat-insulating glass (green)  Rear privacy glass  Side windows (opening) in sliding doors  |                                      | •<br>•<br>•<br>•<br>•                                |
| Roof  Manual operated elevating roof with two side windows and front opening window in Basalt Grey  Electro-hydraulic elevating roof with two side windows and front opening window in Basalt Grey  Mounting rails on the roof (preparation for movable roof racks)  LED lighting in the elevating roof, dimmable  Doors  Sliding door left and right with power latching  Electric sliding door left and right including roll-back function and interior sound warning  Power latching tailgate with window and wiper/washer  Windows  Heat-insulating windshield made of laminated glass  Heat-insulating glass (green)  Rear privacy glass  Side windows (opening) in sliding doors  |                                      | 0<br>0<br>0<br>0                                     |
| Roof  Manual operated elevating roof with two side windows and front opening window in Basalt Grey  Electro-hydraulic elevating roof with two side windows and front opening window in Basalt Grey  Mounting rails on the roof (preparation for movable roof racks)  LED lighting in the elevating roof, dimmable  Doors  Sliding door left and right with power latching  Electric sliding door left and right including roll-back function and interior sound warning  Power latching tailgate with window and wiper/washer  Windows  Heat-insulating windshield made of laminated glass  Heat-insulating glass (green)  Rear privacy glass  Side windows (opening) in sliding doors  Side windows (fixed) in rear of passenger compartment |                                      | 0<br>0<br>0  |

| Exterior Equipment / Styling (continued)           | Beach<br>TDI340<br>front-wheel drive | Beach<br>TDI340/TDI450<br>4MOTION<br>all-wheel drive |
|--|--------------------------------------|--|
| Body Enhancements                                  |                                      |  |
| Body coloured bumpers                              |                                      | •  |
| Body coloured door handles and sliding door covers |                                      | •  |
| Body coloured exterior mirror housings             | <u> </u>                             | •  |
| Radiator grille with two chrome strips             | •                                    | •  |
| Loading sill protection for the rear bumper        | <u> </u>                             | •  |
| Front and rear mud guards                          | •                                    | •  |
| Trailer hitch preparation                          |                                      | •  |
| Wheels and Tyres                                   |                                      |  |
| 4 x 17" alloy wheels - ARACAJU                     | •                                    | •  |
| 215/60 R17 C 109/107T tyres                        |                                      |  |
| Steel spare wheel - full size, OE tyre             | •                                    | •  |
| Tool kit with vehicle jack                         | •                                    | •  |
| Tyre pressure monitoring system                    | •                                    | •  |

| Comfort and Convenience   | Beach<br>TDI340<br>front-wheel drive | Beach<br>TDI340/TDI450<br>4MOTION<br>all-wheel drive |
|---|--------------------------------------|--|
| Air conditioning and sun protection   |                                      |  |
| Climatronic air conditioning system, with dual front temperature control and rear controls      | •                                    | •  |
| Heated windscreen   | •                                    | •  |
| Front side windows in heat-insulating glass, rear side windows and rear window in privacy glass | •                                    | •  |
| Shades in the front cabin and living area   |                                      | •  |
| Awning rails, left and right with right mounted awning  | • <u> </u>                           | •  |
| Heating   |                                      |  |
| Programmable auxiliary air parking heater   | •                                    | •  |
| Heated windscreen   | •                                    | •  |
| Rear window heating   | •                                    | •  |
| Cruise Control  |                                      |  |
| Adaptive Cruise Control (ACC)*  | •                                    | •  |
| Cruise control incl. speed limiter  | • <u> </u>                           | •  |
| Luggage Area  |                                      |  |
| Lashing rings for load restraint  | •                                    | •  |
| LED lighting in tailgate, dimmable  | •                                    | •  |

| Comfort and Convenience (continued)  | Beach<br>TDI340<br>front-wheel drive | Beach<br>TDI340/TDI450<br>4MOTION<br>all-wheel drive |
|--|--------------------------------------|--|
| In-Car Entertainment and Technology  |                                      | un whiter unive                                      |
| Discover Media audio and satellite navigation system   |                                      |  |
| 8-inch colour touch screen display with proximity sensor, 4x 20 watt output and six loudspeakers for hybrid navigation, a selection of map options, 32 GB of media storage, two external USB ports, Bluetooth interface and hybrid voice control. Includes display for park distance control and rear view camera and supports wireless App-Connect∼ for Apple CarPlay®, Android Auto™ and MirrorLink® | •                                    | •  |
| Voice Control  | •                                    | •  |
| Bluetooth® phone connectivity with contacts display and Bluetooth® audio streaming, operation via touch screen audio unit or Multi-Function Display  | •                                    | •  |
| Audio, telephone, cruise control and Multi-Function Display controls mounted on steering wheel   | •                                    | •  |
| 12 volt socket in storage box beside gear leaver, passenger compartment and luggage area   | •                                    | •  |
|  |                                      |  |
| Instrumentation  Spendameter 9 technology algebra is adopted and trip meter convice interval display fivel and spelant gauges law fivel warning light, adjustable illumination   |                                      |  |
| Speedometer & tachometer, electronic odometer and trip meter, service interval display, fuel and coolant gauges, low fuel warning light, adjustable illumination   |                                      |  |
| Multi-Function Display (MFD Plus) - trip time, trip length, average and current speed, average and current fuel consumption, display until empty and ambient temperature, digital clock, vehicle status, audio, telephone and navigation (if fitted) menus   | •                                    | •  |
| Digital Cockpit  10.25 inch high-resolution colour display operated via the touch display of the infotainment system and via the leather-covered multifunction steering wheel can be used to scroll through the playlists, view navigation maps or set the safety distance of the Adaptive Cruise Control (ACC)  | Р                                    | Р  |
| Interior Lighting  |                                      |  |
| LED interior lighting with two reading lights in front roof console  | •                                    | •  |
| Convenience LED lighting in rear   | •                                    | •  |
| Step lighting at doors in cab and sliding doors in passenger compartment   | •                                    | •  |
| Mirrors  |                                      |  |
| Exterior mirrors (left and right convex)   | •                                    | •  |
| Exterior mirrors, power adjustable, power folding and heated   | •                                    | •  |
| Auto dimming breakaway interior rear view mirror   | •                                    | •  |
| Steering   |                                      |  |
| Electromechanical power steering   | •                                    | •  |
| 3 spoke leather steering wheel   | •                                    | •  |
| Audio, telephone, cruise control and Multi-Function Display controls mounted on steering wheel   | •                                    | •  |
| Steering wheel height and tilt adjustment  | •                                    | •  |

<sup>\*</sup>Safety technologies are designed to assist the driver, but should not be used as a substitute for safe driving practices.

Standard O Optional P Part of package

<sup>-</sup> App-Connect is compatible for selected apps with the latest smartphone versions of iOS and Android, active data service, optional connection cable (sold separately).

| Comfort and Convenience (continued)   | Beach<br>TDI340<br>front-wheel drive | Beach<br>TDI340/TDI450<br>4MOTION<br>all-wheel drive |
|---|--------------------------------------|--|
| Seating and Interior  |                                      |  |
| 180° swivel seats with armrests and lumbar supports for driver's and front passenger's seat   |                                      |  |
| Front seat heaters, left and right, separately controllable   | P                                    | P  |
| Rear seat rail system, allowing longitudinal adjustment   | <u> </u>                             | •  |
| Two individual Captain's seats with swivel function and integrated Child booster seats in 2nd row (removable)   | <u> </u>                             |  |
| 3-seater bench with reclining seat mechanism and storage compartment, movable, in 3rd row   |                                      |  |
| Cloth seat covering in "Quadratic"  |                                      | •  |
| Art Velour Microfleece seat covering with leather seat bolsters#  | P                                    | P  |
| Overhead grab handles for driver and front passenger  | •                                    | •  |
| A-pillar grab handles for driver and front passenger  | <u> </u>                             | •  |
| B-pillar grab handles for rear seat passengers  | •         •                          | •  |
| Dash panel with decorative trims in Bright Brushed Grey   | <u> </u>                             | •  |
| Carpet floor for front cabin in Titanium Black  | •                                    | •  |
| Plastic floor for passenger compartment in Titanium Black   | •                                    | •  |
| Storage   |                                      |  |
| Front door pockets  | •                                    | •  |
| Glove compartment with lockable lid   | •                                    | •  |
| Dash-mounted cup holder (2) with additional storage   | •                                    | •  |
| Battery / Terminal Block  |                                      |  |
| Electrical interface (terminal block under driver's seat)   |                                      | •  |
| Second battery (75 Ah, AGM) with cut-off relay and battery monitoring   | •                                    | •  |
| Compine Equipment   |                                      |  |
| Camping Equipment  Bed extension for rear bench seat with comfort sleeping mattress   |                                      |  |
| Camping table (in sliding door) with two folding chairs (in tailgate)   |                                      |  |
| Camper Control System   |                                      |  |
| Touch screen operated with displays for battery charge level, battery capacity, external temperature, alarm clock, parking heater and interior lights | <u> </u>                             | •  |
| Programmable auxiliary air parking heater   | •                                    | •  |
| Loft bed (2,000 x 1,200mm) with comfortable sprung base and mattress  | •                                    | •  |
| Pull-out awning with housing and rail in black  | •                                    | •  |
| Pull-out awning with housing and rail in silver   | 0                                    | 0  |

•

# Leather bolsters consists wholly of artificial leather.

Magnetic rechargeable torch

• Standard O Optional P Part of package

| Optional Packages Roof  | Beach<br>TDI340<br>front-wheel drive | Beach<br>TDI340/TDI450<br>4MOTION<br>all-wheel drive |
|---|--------------------------------------|--|
|   | 0                                    | 0  |
| Electro-hydraulic elevating roof with two side windows and front opening window in Basalt Grey  |                                      |  |
| Offroad Package   |                                      |  |
| Mechanical Rear Differential Lock<br>Hill Descent Control   | -                                    | 0  |
| Interior Upgrade  |                                      |  |
| Art Velour Microfleece seat covering with leather seat bolsters#<br>Seat heating for driver and passenger   |                                      |  |
| Digital Cockpit  10.25 inch high-resolution colour display operated via the touch display of the infotainment system and via the leather-covered multifunction steering wheel can be used to scroll through the playlists, view navigation maps or set the safety distance of the Adaptive Cruise Control (ACC) (Standard on Beach Limited Edition) | 0                                    | 0  |
| Driver Assistance Package   |                                      |  |
| Adaptive Chassis Control - Driver profile selection (normal/comfort/eco/sporty) Park Assist with side protection  | 0                                    | 0  |
| Electric Door Upgrade   |                                      |  |
| Electric sliding door left and right including roll-back function and interior sound warning  | O                                    | 0  |
| Lights and Vision Package   |                                      |  |
| Front Fog lights with cornering function LED headlamps with separate LED daytime running lights and LED tail lights Headlight range adjustment (automatic) High-beam light assist   | 0                                    | 0  |

# Leather bolsters consist wholly of artificial leather.

• Standard O Optional P Part of package

## **Technical Specification**

| Engine                                 |   |  |          |  |
|--|---|--|----------|--|
| Туре                                   |   | BlueMotion Technology<br>jection diesel with engine Start/Stop syste | m^ 4 cyl | 2.0 litre TDI450 BlueMotion Technology linder inline turbocharged direct injection diesel with engine Start/Stop system:   |
| Max power, kW @ rpm                    | 110 @   | 3,250-3,750  |          | 146 @ 4,000  |
| Max torque, Nm @ rpm                   | 340 @   | 1,500-3,000  |          | 450 @ 1,400-2,400  |
| Cubic capacity, litres/cc              |   | 1,968  |          | 1,968  |
| Bore/stroke, mm                        | 81  | 0 x 95.5   |          | 81.0 x 95.5  |
| Compression ratio                      |   | 15.5 : 1   |          | 15.5:1   |
| Fuel type (recommended)                | Diesel  | DIN EN 590   |          | Diesel DIN EN 590  |
| Transmission                           | 7 Speed Direct Shift Gearbox (DSG includes                  | ) with sport mode and Tiptronic function coasting feature            | ;        | 7 Speed Direct Shift Gearbox (DSG) with sport mode and Tiptronic function) includes coasting feature   |
| Driven wheels                          | front-wheel drive   | 4MOTION all-wheel drive  |          | 4MOTION all-wheel drive  |
| Fuel consumption**                     |   |  |          |  |
| Combined, L/100km                      | 6.6   | 7.5  |          | 7.8  |
| Urban, L/100km<br>Extra Urban, L/100km | 7.2<br>6.3  | 8.7<br>6.9   |          | 9.3<br>7.0   |
| Fuel tank capacity, L                  | 80  | 80   |          | 80   |
| AdBlue® capacity, L                    | 13  | 13   |          | 13   |
|  |   |  |          |  |
| Running Gear                           |   | Brake syste  | ms       | Anti-lock Braking System (ABS) with Electronic Brake-pressure<br>Distribution (EBD), Brake Assist and Electronic Stabilisation<br>Program (ESP). Brake energy recuperation |
| Suspension                             |   | Brakes   |          | Power assisted Hydraulic   |
| Front Axle                             | Independent McPherson struts<br>coil springs and gas filled |  |          | Ventilated disc 340mm  |
| Rear Axle                              | Semi-trailing independent r<br>coli springs and anti-       |  |          | Ventilated disc 294mm  |
| Charata                                | Flacture and a size language                                |  |          |  |

Electromechanical power steering

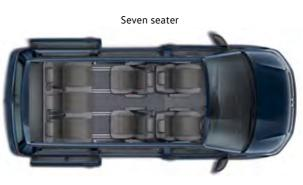
## **Weights and Capacity**

| Weights                              |       | Beach<br>TDI340<br>front-wheel drive | Beach<br>TDI340<br>4MOTION<br>all-wheel drive | Beach<br>TDI450<br>4MOTION<br>all-wheel drive |
|--------------------------------------|-------|--------------------------------------|---|---|
| Gross Vehicle Weight (GVM), kg       |       | 3,080                                | 3,080   | 3,080   |
| Unladen Mass¹, kg                    |       | 2,431                                | 2,457   | 2,472   |
| Payload maximum²                     |       | 649                                  | 623   | 608   |
| Towing Capacity (kg)*                |       |                                      |   |   |
| Braked                               |       | 2,500                                | 2,500   | 2,500   |
| Unbraked                             |       | 750                                  | 750   | 750   |
| Towbar Load Limit (kg)               |       | 100                                  | 100   | 100   |
| Roof Load Maximum - Closed (kg)      |       | 50                                   | 50  | 50  |
| Roof Bed Load Maximum (kg)           |       | 150                                  | 150   | 150   |
| Exterior                             |       | Interior                             |   |   |
| Wheelbase (mm)                       | 3,000 | Seating capacity - TDI34             | 40 front-wheel drive                          | 7 (2 + 2 + 3)                                 |
| Vehicle Length (mm)                  | 4,904 | Seating capacity - TDI34             | 40/TDI450 4MOTION all-wheel drive             | 5 (2 + 3)                                     |
| Vehicle Width (mm) excluding mirrors | 1,904 | Passenger/luggage com                | npartment area (m²)                           | 4.3   |
| Vehicle Width (mm) including mirrors | 2,297 | Load Compartment Len                 | gth (mm) - without rear seats                 | 2,532   |
| Vehicle Height (mm)                  | 1,990 | Load Compartment Wid                 | dth (mm) - maximum                            | 1,627   |
| Front Overhang (mm)                  | 908   | Load Compartment Wid                 | dth (mm) - at wheel arches                    | 1,220   |
| Rear Overhang (mm)                   | 993   | Load Compartment Hei                 | ght (mm)                                      | 1,320   |
| Ground Clearance (mm)                | 193   | Sliding Door Width (mm               | n)  | 1,011   |
| Slope Angle - Front (degrees)        | 21.8  | Sliding Door Height (mn              | m)  | 1,247   |
| Slope Angle - Rear (degrees)         | 16.7  | Tailgate Width (mm)                  |   | 1,438   |
| Ramp Angle (degrees)                 | 14.3  | Tailgate Height (mm)                 |   | 1,262   |

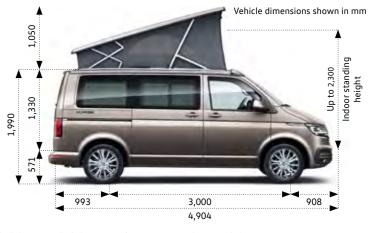
## **Dimensions**

Brakes and Traction Control





Load Sill Height (mm)



- 1. The Unladen Mass (UM) includes 10L of fuel, vehicle fluids and no occupants. Figures quoted are for base model vehicles only.
- 2. Payload is defined as the Gross Vehicle Mass (GVM) minus the Kerb Mass. Payload is the maximum combined weight of occupants, cargo, added structures and tow ball down weight (when towing). GVM must not be exceeded. conditions and fitment of any accessories. Volkswagen Group Australia does not endorse or will not be held liable for any claim, loss or damage arising from the use or fitment of electronic trailer brakes.

11.9

≠ Towing capacities are applicable to Volkswagen Genuine Accessory Tow Bar. Towing capacity figures are maximum figures and actual towing capacity depends on factors including the laden mass of the vehicle, driving

California - Specification 17

571

<sup>^</sup> The Start/Stop system is designed to reduce fuel consumption and CO2 emissions. It achieves this by automatically switching off the engine while the vehicle is stationary and then starting it again automatically when the driver wants to drive off. There are certain operating conditions where the Start/Stop system is deactivated (e.g. during engine warm-up), please refer to the owner's manual for full operating information.

<sup>\*\*</sup> Fuel consumption figures according to ADR 81/02 derived from laboratory testing. Factors including but not limited to driving style, road and traffic conditions, environmental influences, vehicle condition and accessories fitted, will in practice in the real world lead to figures which generally differ from those advertised. Advertised figures are meant for comparison amongst vehicles only.





# **5 years**Unlimited Kilometre Warranty

At Volkswagen, we pride ourselves on the highest quality standards that come with German engineering.

We back this commitment with a 5 year unlimited kilometre warranty on all new Volkswagen vehicles<sup>1</sup>.



## 1 year Roadside Assist

Every new Volkswagen comes with a 1 year Roadside Assist membership<sup>2</sup>.

That's 24 hour roadside assistance, emergency accommodation, car rental and towing as well as property and other assistance, all included for added peace of mind.



## Volkswagen Care Plans

Volkswagen Care Plans<sup>3</sup> have you covered for your first 3 or 5 scheduled services, providing you savings off the total Assured Service Pricing RRP. It's convenient, hasslefree scheduled servicing easily available for purchase at your local Volkswagen Dealer.



# **Assured**Service Pricing

Assured Service Pricing<sup>4</sup> gives you the transparency of knowing how much your service will cost up front.

Our Volkswagen Dealers have access to the latest diagnostic equipment and tools. Plus, they use Volkswagen Genuine Parts® to ensure your Volkswagen stays a Volkswagen.

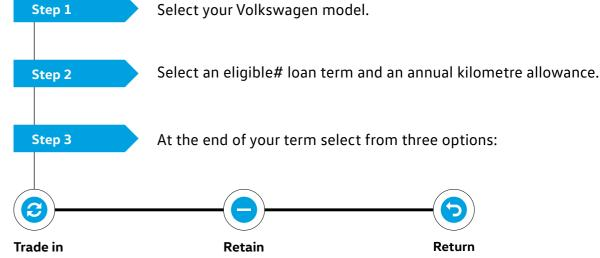
You're in safe hands at your Volkswagen Dealer when it comes to servicing.

## Volkswagen Choice<sup>^</sup>

Guarantee the minimum future value of your Volkswagen

Naturally we understand that your Volkswagen represents a valuable investment, so we undterstand that you want to maintain it in premium condition. Volkswagen Choice^ is a finance program tailored to the requirements of Volkswagen owners by providing assurance around your Volkswagen's future value^, whilst offering simple monthly instalment financing options.

Whether you are selecting your new Volkswagen for business or personal use, you can choose the contract term that best suits your requirements. Enjoy the confidence that comes from having locked in a minimum value up front to be attributed to your vehicle at the end of your contract<sup>^</sup>. There are also no account keeping fees with a fixed interest rate.



Simply return your vehicle to your preferred Volkswagen Dealer. If the trade-in value is higher than the Guaranteed Future Value (GFV)^, you can use this equity towards your new Volkswagen.

If you want to keep your Volkswagen for longer, you can payout or refinance the GFV amount to enjoy your Volkswagen for longer. Return your vehicle to your preferred Volkswagen Dealer. Provided it meets kilometre and fair wear and tear requirements^, you have no further liability.

<sup>1.</sup> Conditions and exclusions apply, see https://www.volkswagen.com.au/en/owners-service/warranty.html. Your rights under this warranty are provided in addition to, and in some cases overlap with, consumer guarantees under the Australian Consumer Law and do not limit or replace them.

<sup>2.</sup> Volkswagen Roadside Assist membership is provided by AWP Australia Pty Ltd ABN 52 097 227 177 trading as Allianz Global Assistance. Whenever you request roadside vehicle assistance under your membership, you will be making that request to Allianz Global Assistance, who will provide the services under an arrangement with Volkswagen Group Australia Pty Limited ABN 14 093 117 876. The terms and conditions contain exclusions and limitations, please visit https://www.volkswagen.com.au/en/owners-service/roadside-assist.html.

<sup>3.</sup> Volkswagen Care Plans are available for purchase at https://www.volkswagen.com.au/en/owners-service/care-plans.html or from participating authorised Volkswagen Dealers for Eligible Vehicles and covers standard items as contained in each scheduled service interval only. The service intervals occur every 15,000 KM/12 months (whichever occurs first) for all models except MY18 to current Crafter vehicles and MY21 onwards Amarok vehicles, which are scheduled to occur every 20,000 km/12 months (whichever occurs first). These Care Plans can only be purchased prior to the first scheduled service and up to 22,500 km/15 months (whichever occurs first) for all models except MY18 to current Crafter vehicles and MY21 onwards Amarok vehicles which is 30,000 km/15 months (whichever occurs first). The timeframe takes effect from when the vehicle is first reported in our system as 'sold'. Discount structure varies by model. For details of what is not included in a scheduled service, please refer to the program terms and conditions.

<sup>4.</sup> Assured Service Pricing applies to the first 5 standard scheduled services of your vehicle which are scheduled to occur at every 15,000 km/12 month interval (whichever occurs first) or for MY18 to current Crafter vehicles and MY21 onwards Amarok vehicles only, 20,000kms/ 12 month interval (whoever occurs first). Volkswagen will publish the maximum price for a specified Scheduled Service on 1st February each year (or first business day after this date), and pricing will remain fixed for 12 months only. For more details on the Eligible Model's, pricing, items not included and for full terms and condition, please see https://www.volkswagen.com.au/app/locals/service-pricing-guide.

<sup>^</sup>Volkswagen Guaranteed Future Value consists of an option to return your vehicle to Volkswagen Financial Services (VFS) ABN 20 097 071 460, Australian Credit Licence 389344, at the end of the term and requires VFS to purchase the vehicle at an agreed price determined by VFS, known as the Guaranteed Future Value (GFV). #Eligible loan terms include 12-60 months, vary by model and are subject to change, ask dealer for more information. At the endt of the term, you can elect to: (1) trade-in; (2) return; or (3) retain the vehicle by paying the GFV, which is a lump sum owed to VFS at the end of the loan term after all repayments have been made. You will be liable for any loan contract deficit and additional charges if you exceed the nominated kilometre allowance and/or the vehicle is not in an acceptable condition. Available on new and demonstrator Volkswagen vehicles for selected models. Contact your Official Volkswagen Dealer to verify eligible vehicles for this program. Fleet, government, rental buyers, hire car and chauffeur companies excluded.

## The California 6.1

Volkswagen Group Australia Pty Ltd 24 Muir Road Chullora NSW 2190 ABN 14 093 117 876

Printed in Australia
December 2021
www.volkswagen.com.au

Publication: VWCCALIFSPMY22

#### Important information

Apple CarPlay®is a registered trade mark of Apple Inc. Android Auto™ is a registered trade mark of Google Inc. MirrorLink® is a registered trade mark of Car Connectivity Consortium LLC. Bluetooth® is a registered trade mark of Bluetooth SIG Inc.

Volkswagen is distributed by Volkswagen Group Australia Pty Ltd (ABN 14 093 117 876) of 24 Muir Road Chullora, NSW 2190. Specifications are as planned at December 2021, for Model Year 2022 and are subject to change without notice or obligation. All information is this brochure are correct at the time of publication, however variations may occur from time to time and Volkswagen, in so far as it is permitted by law to do so, shall not be liable in any way as a result of any reliance by any person on anything contained in this brochure. Authorised Volkswagen Dealers will provide up-to-date information on model application, design feature, prices, and availability on request.