Sprinter.

Single Cab Chassis, Dual Cab Chassis, Motorhome, NGT and All-wheel Drive.



SPRINTER

Mercedes-Benz Vans. Born to run.



The best Sprinter of all time.

The Sprinter is more than a vehicle, it's a true partner you can always rely on to support you all the way when there's a job to be done.

The Sprinter has always led the market in terms of technical innovations. The 7G-TRONIC 7-speed automatic transmission (standard on V6) or optional 5-speed automatic on 4-cylinder models are testament to that. It is known above all for its outstanding operational reliability which gives users the freedom to concentrate fully on their business activities. The latest generation of the Sprinter lives up to this impressive reputation. It is the result of the process of continuous development with which we ensure that the Sprinter always offers the best in terms of reliability, quality, safety, flexibility, economy, sustainability and service. The automatic transmission, combined with a wide range of equipment options and safety packages, means the Sprinter meets your expectations to the full. And with its forward-looking design it once again asserts its pioneering character - even more advanced, even more flexible, even safer and even more efficient. Mercedes-Benz Vans. Born to run.



Contents.

The Sprinter	03	Motorhome	27
Functionality and loading	07	Body solutions	29
Safety	09	Equipment Paint finishes	30 30
Engines and transmissions	13	Genuine accessories Standard equipment	31 32
Comfort and interior	15	Optional equipment	34
Single cab chassis	19	Services	37
Dual cab chassis	21	Technical data	40
All-wheel drive	23	Glossary	44
NGT	25	Range chart	45



Best in its class – with the largest range of variants.

The Sprinter is open for everything that makes your everyday work easier. Whatever your transport requirements, your Sprinter makes it possible. The single and dual cab chassis can seat up to 3 and 7 people respectively. Available in two wheelbases, four weight variants from 3.55t to 5.0t, and two engine variants, the Sprinter is the perfect transport solution.

The list of equipment below¹ makes loading and unloading your Sprinter even safer, even more efficient and even more convenient.

Factory tray with folding step and lockable toolbox

Ladder rack integration with factory tray

Heavy duty stabilising package for high bodies

Wide mirrors

¹ Certain items available as optional equipment.



Your safety is our highest priority.

Crosswind Assist is equipped as standard on all 3.5t single and dual cab chassis models. It uses strategic brake applications to counter any tendency to drift off to the side of the road and help you stay on course. Its innovative ADAPTIVE ESP® dynamic handling control system takes account of the load status to improve directional stability and traction in critical situations. ADAPTIVE ESP® is complemented by a number of functions, two particularly important examples being Disc Wipe¹ and Electronic Brake Prefill?

The COLLISION PREVENTION ASSIST available in the optional Driving Assistance Package warns and supports the braking driver with BAS PRO, to make sure that the vehicle comes to a halt safely.

¹ In the event of rain, this system regularly removes the film of water from the brake discs, thereby helping to reduce the stopping distance. ² Reduces the reaction time in the event of braking and therefore reduces the stopping distance too.



Schematic representation of a braking situation with support from the COLLISION PREVENTION ASSIST.

01

Highbeam Assist.

Highbeam Assist controls the headlamp main beam automatically in accordance with the traffic conditions in order to provide the best possible road illumination.

02

Lane Keeping Assist. Lane Keeping Assist gives the driver audible and visible warnings if the vehicle leaves its lane unintentionally.

03

COLLISION PREVENTION ASSIST. Gives visible and audible warnings if the distance to a vehicle or obstacle is insufficient and uses BAS PRO to provide assistance with emergency braking.




Setting new standards for safety.

The Sprinter has no need to hide behind any passenger car when it comes to safety thanks to its Driving Assistance Package – unique in the cab chassis segment. Alongside the COLLISION PREVENTION ASSIST the Lane Keeping Assist is a further highlight of the optional Driving Assistance Package. If this system detects that the vehicle is leaving its lane unintentionally, this is drawn to the attention of the driver so that they can undertake a path correction. You can see the other components of the optionally available Driving Assistance Package in the table below.

Your Sprinter is delivered as standard with a range of safety features, such as a driver airbag and front passenger airbag, three-point seat belts with belt tensioners and belt-force limiters for the driver and co-driver (where a single co-driver's seat is fitted), head restraints with 2-way adjustment, load securing rings, a hydraulic braking system, adaptive brake lights and heated exterior mirrors with integrated additional wide angle mirrors. In addition to all this you can choose from a broad spectrum of further equipment options for even more safety.

	Driving Assistance Package
COLLISION PREVENTION ASSIST	•
Highbeam Assist	•
Lane Keeping Assist	•

The picture is a schematic representation for illustrative purposes.



Outstanding technology – for the best Sprinter of all time.

High quality standards and solid resale values contribute to the overall cost-effectiveness of the Sprinter, as do its highly sophisticated engines. When equipped with the advanced OM 651 4-cylinder CDI diesel engine, or the outstandingly capable OM 642 V6 CDI diesel engine, the Sprinter sets standards in terms of economic efficiency and future-compatibility.

Fuel consumption can be further reduced with the ECO Start/Stop system¹ which comes standard on all 4-cylinder Sprinter models with manual transmissions, and provides an intelligent solution to engine idling. What's more, the exhaust gas after-treatment also reduces emissions of pollutants such as nitrogen oxide. All Sprinter models come equipped with BlueEFFICIENCY technology which is energy efficient and fully optimised for lowering emissions.

The Sprinter engines at a glance:

4-cylinder diesel engine with 120 kW

V6 CDI diesel engine with 140 kW

Natural Gas Technology²

¹ ECO Start/Stop only available in conjunction with manual transmission.
² Selected models only.



Incomparable. Functionality has never been more comfortable.

The new generation telematics, the multifunction steering wheel with chrome highlights, the shift/selector lever and the 'Tunja black' fleeced lined seat cover fabric are complemented by many other interior appointments and equipment items which increase driving comfort and enhance the overall efficiency of the working environment in your Sprinter. The spacious interior with its high quality ergonomic design meets the highest standards of functionality, quality and comfort. A large number of practical stowage facilities, such as those above the windscreen which are fitted as standard, offer plenty of storage space and keep the cab tidy.

Key Features:

Chrome highlights on standard multifunction steering wheel, air intakes and shift/selector lever

Comfortable, easy-grip, multifunction steering wheel

Information and communication systems, such as the standard Audio 15, which includes 5.8 inch high resolution TFT colour display, IPOD/3.5mm input jack, USB, SD card and Bluetooth® hands-free and media streaming

Robust and ergonomically shaped seats

Proven appointments and equipment:

ECO Gear 6-speed manual transmission (only available on 4-cylinder models)

Practical stowage spaces and compartments

Cruise control with SPEEDTRONIC variable speed limiter

Highline chrome dash

TEMPMATIC air conditioning



A cab chassis that drives like a car.

With the optional 5-speed automatic transmission,¹ the Sprinter offers the smooth running characteristics and ride comfort of a passenger car. Even when confronted with heavy traffic, the Sprinter's dynamic handling makes city driving easy and enjoyable.

And to make your trip even more comfortable there is the option of the fully integrated Becker[®] MAP PILOT navigation system.

You can choose from a range of optional seat configurations listed below to configure the Sprinter to meet your specific requirements.

Comfort Seat Pack with armrests

Suspension Seat Pack with armrests

Passenger bench seat²

Comfort Seat Pack with swivel function

¹ 7G-TRONIC 7-speed automatic transmission is standard on all V6 models.
² Optional for all Dual Cab Chassis models. Standard on all Single Cab Chassis models.



Takes on tough tasks with comfort and ease.

For businesses that need easy access and quick loading capability, the single cab chassis has been engineered to take on tough tasks. Yet, inside the cabin, detail has been a priority, making the task of driving as comfortable as possible.

Because the cabin can also be your office, we've given careful consideration to those practical details. Cup holders, pen holders, clipboard holders, under seat storage compartments – there's a spot for all of the items you might need.

The well designed instrument panel and controls are all part of the Sprinter design. From electronic climate control to Bluetooth[®] media streaming, comfort on the road is always a priority. Both the single cab chassis and dual cab chassis models, have a Mercedes-Benz factory tray available optionally.

Load securing rings are integrated into the floor at the side in the metal rails. The single piece aluminium side boards and tailboard have a corrosion resistant anodised finish and are fitted with high quality plastic latches. The tailboard is fitted with a retaining cable and a flush folding step. An optional ladder rack behind the cab can be used for carrying long objects such as ladders and metal bars. The extended posts help prevent shifting. There is also a built-in tool box on both sides under the tray for storing work tools and items that need quick and easy access.



Fit more in. Get more out.

Even the best traditions need an update. Enter the dual cab chassis. With the ability to carry up to three¹ up front and four in the rear section of the cabin, it's big enough to take the whole work crew on the road.

The dual cab chassis offers enhanced levels of practicality. The two rear side doors have inside mounted hinges and retainers. Both doors also feature hinged windows. Passengers on the four-seater bench are protected by three-point inertia reel belts and height adjustable head restraints. Underneath the rear seat, you'll find substantial storage space. The top area of the instrument panel forms a three-part storage surface. The left and right-hand segments in front of the driver and co-driver are ideal for storing small items and incorporate cupholders. The storage area on the centre console is designed to hold A4 documents or a clipboard. There are two wheelbase sizes – medium wheelbase and long wheelbase. As with the single cab chassis, a high quality, factory fitted aluminium tray with built-in tool box is available as an option.

¹ Optional bench seat.



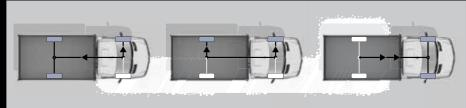
The clear favourite, off the road too.

There are many routes to business success – and not all of them take the form of paved roads. With the optionally engageable all-wheel drive, featuring increased traction, improved driving stability and latest generation ADAPTIVE ESP,[®] your Sprinter can also overcome the challenges presented by adverse weather and road conditions. With the 4ETS (Electronic Traction System), which automatically brakes the spinning wheels individually, a higher drive torque for sufficient tyre traction is produced.

In addition to its all-wheel drive capability, the Sprinter is available with the following equipment as standard to make off-road use even safer and more flexible.

Engageable all-wheel drive,¹ also with low range ratio Downhill Speed Regulation (DSR)

Available for selected variants.



The all-wheel drive system operates even more effectively because the 4ETS (Electronic Traction System) is integrated in the Sprinter's standard ADAPTIVE ESP.®



Innovation ahead of the rest.

The Sprinter NGT (Natural Gas Technology) is an innovative drive concept that delivers economy and reduced CO_2 emissions. Plus, with the option of additional tanks, it can offer extended range. The Sprinter NGT is the clever choice for uncompromising practicality.

The Sprinter NGT displays the very same qualities that have always made the Sprinter the benchmark in its class. Thanks to its compressed natural gas drive, every kilometre covered can cut your fuel expenditure.

Safety as standard. The Sprinter NGT meets the same high standards of safety as all Sprinter models. It is equipped with steel compressed-gas tanks, each of which is fitted with a safety valve.

The technology: 100% Mercedes-Benz.

The compressed natural gas drive system in the Sprinter NGT is based on many decades of experience in the development of alternative drive concepts. Unlike many retrofit solutions, each of the system components is a fully integral part of the overall vehicle concept.

Advantages at a glance:

Underfloor fuel tank design means no reduction in cargo space (but payload capacity will be affected) Ideal integration of all drive components ex-factory

High levels of reliability and operating safety

Tanks are shown in yellow for illustrative purposes only and are actually black.



Built for the drive of a lifetime.

Acquiring your dream motorhome might seem like a complicated task. There's certainly a lot to consider before you take off on that first magic journey. By choosing a Mercedes-Benz, you'll definitely be heading in the right direction because the Sprinter Motorhome comes ready to start your trip of a lifetime. Imagine the chassis that's under your motorhome is like the foundations of a house. When setting off in your Sprinter Motorhome you'll have something solid and strong beneath you, not only giving you the foundation to start your journey, but also the peace of mind throughout the big adventure.

The Sprinter Motorhome is a package that is born to explore. Great journeys all start somewhere. When choosing a motorhome, the best place to start is with a Mercedes-Benz Sprinter. Like any home, building on the safe, strong and solid foundation that the Sprinter Motorhome offers, is vital.



Turning body solutions into reality.

The Sprinter chassis with a standard frame succeeds in meeting the most diverse of body and application requirements. Behind four application-related suspension configurations lie four stabilisation stages which are achieved through a specific combination of suspension components such as anti-roll bars, shock absorbers and reinforced springs. What they all have in common is the ultra-modern chassis technology.

By way of example: the smooth power-assisted rack-and-pinion steering and the small turning circle make manoeuvring much easier for you. With the robust and durable standard frame the Sprinter chassis offers bodybuilders a sound basis for bearing loads, anchoring points and connections.

The bodybuilder portal from Mercedes-Benz provides an international business-to-business platform for the exchange between bodybuilder and Mercedes-Benz Vans. The portal offers everything you need, including additional technical drawings and information for making your workflow even more successful.

To access the portal please go to bb-portal.mercedes-benz.com

Paint finishes.

Standard paints



Arctic white (9147)

Steel blue (5389)



Jupiter red (3589)



Broom yellow (1212)

Metallic paints



Brilliant silver metallic (9744)



Pearl silver metallic (9764)



Tenorite grey metallic (7755)



Graphite grey metallic (7759)

Toll green (6907)



Obsidian black metallic (9197)



Cavansite blue metallic (5890)





Genuine accessories.




Side window wind deflector. The wind deflector is a precise fit which, with the window very slightly open, provides protection against misting while preventing dust, rain and even insects from entering the vehicle. Draught-free driving increases comfort for the vehicle occupants. B6 656 0104



Rubber floor mats. The floor mats made from robust, dirt repellent natural rubber fit the geometric dimensions of the vehicle perfectly. Zips are used to link adjoining mat sections seamlessly so that they cover a wide area of the floor and are prevented from slipping. B6 657 0007

Coolbox. The portable coolbox with extra-strong insulation cools to -2°C. Operated via the cigarette lighter or the 12-volt socket. It is multifunctional due to the cooling and heating function. Capacity: 24 litres, dimensions 44 x 35 x 28 cm (H x W x D). B6 656 0300



Seat covers. Attractive, high quality look. Optimum fit with microperforations in seat cushion and backrest for optimum air circulation. Does not impair seat movement or comfort. Easy to clean, washable at temperatures of up to 30°C. Simple to fit and remove. B6 656 0936

Please contact your Mercedes-Benz authorised dealer for the full range of Sprinter genuine accessories.

32 Equipment | Standard equipment

Standard equipment.

Bench seat. Standard on single cab chassis and optional on Airbags. Front airbags for driver and front passenger(s)! dual cab chassis.

SPEEDTRONIC assists the driver in adhering to speed limits and running costs. Only available with manual transmission. improved illumination during daylight.

Please contact your Mercedes-Benz authorised dealer for the full range of Sprinter equipment.

FC0

ECO Start/Stop function. Helps to reduce fuel consumption

Daytime Running Lights. Safety is enhanced through


optional extras.







Audio 15 radio. Includes a 5.8 inch TFT high resolution display, Multifunction steering wheel. With thicker rim and Bluetooth® hands-free system and connectivity for additional chrome highlights.



Cruise control with SPEEDTRONIC. Variable speed limiter by setting a maximum speed.

¹ The picture shows various activated airbags at maximum deployment for illustrative purposes only.





Stowage facilities in the cockpit. Generous stowage includes plenty of handy storage space (e.g. compartment above the windscreen) and several cup holders.



Stowage space beneath the rear bench seat (crewcab). There is a stowage compartment beneath the 4-person rear bench seat - ideal for storing long, bulky objects.



Crewcab (interior appointments). For up to 7 people, including the driver; with 4-person rear bench seat as standard, twin co-driver's seat as an option and 2-way head restraints in a lateral collision.² on all seats.



Side underride guard. The sturdy tubular steel frame protects vehicle components and reduces the risk of injury, for example,



Generous stowage facilities. The spacious compartments in the interior trim on the driver's and co-driver's door provide on the exterior and the additional wide angle mirror are plenty of room for a 1.5 litre bottle.



Electrically operated exterior mirrors. The rear-view mirrors electrically adjustable and heated.



Crewcab with four doors. Ensures easy entry and exit.



Front or rear mud flaps. Help keep the vehicle clean and improve visibility for vehicles following behind.

Optional equipment.



COLLISION PREVENTION ASSIST.¹ Provides visible and audible warnings if the distance to another vehicle or obstacle is insufficient and uses BAS PRO to assist the driver in the event of emergency braking.



Highbeam Assist.¹ Optimum vision through automatic control of main beam activation depending on the surroundings and traffic situation.



Lane Keeping Assist.¹ Lane Keeping Assist gives the driver audible and visible warnings if the vehicle leaves its lane unintentionally. Navigation. The Becker® MAP PILOT is a fully integrated navigation system.

Please contact your Mercedes-Benz authorised dealer for the full range of Sprinter equipment.



Automatic transmission. 5-speed automatic transmission is available as an option for selected models.



Free-moving side board and tailboard locks. The corrosion-free locks make it easier to fold down the side boards and tailboard.



Metal step. Attached to the inner wall of the tailboard, the step makes it easier to access the platform.



Ladder rack. Enables long objects to be secured in place. Installed behind the cab to protect it against damage.



Mercedes-Benz quality – in every area.

Whenever you need us, we're there. We have approximately 85 conveniently situated cab chassis service outlets in the comprehensive Mercedes-Benz service network in Australia. We also have a wide range of vehicle-related support activities and financial services from procurement of the vehicle, throughout its entire working life and on to resale or part-exchange.

The following pages present our vehicle-related services, such as Roadside Assist and Service Plans. They also tell you how you can lease, finance and insure your Sprinter on attractive terms through Mercedes-Benz Financial Services. Further information is available online or from your authorised Mercedes-Benz dealer.

Mercedes-Benz quality – in every area.

Servicing and repairs.

Choosing the best cab chassis for the job is an excellent start, but it's just the beginning. Making sure that your Mercedes-Benz Van, or fleet, is working at the optimum level is critical. All Mercedes-Benz Sprinters have a 30,000km or 1 year (whichever comes first) service interval. A Mercedes-Benz authorised workshop is staffed and equipped for excellence and will assist to keep your cab chassis or fleet operating as intended. Mercedes-Benz technicians complete training every year to ensure they are up-to-date with technology. Mercedes-Benz Genuine Parts undergo rigorous material and functional testing, are engineered to fit your vehicle perfectly and remain available for 15 years after the end of series production. All Genuine Parts have a 2 year parts warranty.

You're covered.

Warranty. Our comprehensive Mercedes-Benz Vans Warranty means peace of mind for three years or until the vehicle has travelled up to 200,000km for new Mercedes-Benz cab chassis purchased from authorised Mercedes-Benz dealers in Australia. You're covered for parts and labour charges incurred in rectifying a manufacturing defect relating to materials or workmanship.

Roadside Assist. In the unlikely event of needing assistance, all you have to do is call. Mercedes-Benz Van Road Care is designed to provide you with assistance in case of a breakdown anywhere in Australia - 24 hours a day, 365 days a year. Standard cover comes at no extra cost on a wide range of vehicles¹ during the manufacturer warranty period and can be upgraded depending on your needs.

For further information visit www.mercedes-benz.com.au/vans

Service Plans.

Our Service Plans are designed to protect your vehicle and your business from unexpected operating costs. Through our Service Plans, the Mercedes-Benz authorised dealer network carries out maintenance and repairs according to an agreed schedule and predetermined costs.

Benefits include:

Scheduled Servicing – A planned service and mechanical repair schedule Operational Reliability - Reduce the risk of vehicle downtime through regular scheduled servicing and repairs

Nationwide Service - Programme is supported by a comprehensive network

implified Fleet Maintenance - Service and payment schedules making orecasting easy

24-Hour Emergency Contact – Vehicle support anytime, anywhere in Australia

Available for up to five years - The programme can be amended to reflect changes in the operation of each vehicle

Great Rates - Preferential rates on genuine parts and labour

Flexibility - Choose from three levels of cover designed to suit your individual needs

¹ Please note, some vehicles are excluded from the Road Care programme, please see the Road Care brochure for full terms and conditions. Upgrades to the standard Road Care package are available at additional cost.

Finance solutions.

Mercedes-Benz Financial Services.

Our finance products include:

Agility (Guaranteed Future Value)
Operating lease
Asset-hire purchase
Asset loan
Finance lease
Consumer loan

Mercedes-Benz Financial

Agility Finance Programme.

Guarantee the future value of your vehicle.

The benefits of Agility:

Enjoy peace of mind with the future value of your vehicle guaranteed by lercedes-Benz²

Stay in control with the flexibility to trade, retain or return at the end of the agreement³

Benefit from the ability to increase your deposit or trade-in to reduce monthly repayments

Available to both business and private customers³

For further information regarding insurance solutions from Mercedes-Benz Financial Services please contact your authorised Mercedes-Benz Van dealership or call 1300 730 200.



Insurance solutions.

Insurance solutions by Mercedes-Benz Financial Services.⁴

Mercedes-Benz Van Insurance features:

Customer choice of repairer
Two year new vehicle replacement in the event of a total loss
Original Mercedes-Benz genuine replacement parts
Sign writing costs included
Optional cover for hire car costs following an accident

Finance GAP Insurance. In cases of 'total loss', Mercedes-Benz Finance GAP Insurance can help to cover the financial gap between the insured value of your vehicle and the total amount owed to your financier.

For further information regarding insurance solutions from Mercedes-Benz Financial Services please contact your authorised Mercedes-Benz Van dealership or call 1300 730 200.

² Guaranteed Future Value is subject to vehicle maintenance in accordance with the manufacturer's specification, Fair Wear and Tear conditions and Excess Kilometre charges calculated at \$0.15/km in excess of the agreed annual allowance. ³ Finance is restricted to approved customers of Mercedes-Benz Financial Services Australia Pty Ltd ABN 73 074 134 517, Australian credit licence 247271 and is subject to standard credit assessment and lending criteria. Please contact an authorised Mercedes-Benz dealer for further details (including vehicle eligibility). ⁴ Before purchasing any insurance products please refer to the Product Disclosure Statement and Policy Wording booklet for full terms and conditions. Mercedes-Benz Van Insurance provided on behalf of Allianz Australia Insurance Limited ABN 15 000 122 850, AFSL 234708 (Allianz). In arranging this insurance Global Transport & Automotive Insurance Solutions Ptv Ltd ABN 93 069 048 255. AFSL 240714 (Global Transport) act as agents of Allianz, whereby Mercedes-Benz Financial Services Australia Ptv Ltd ABN 73 074 134 517, AFSL 247271 (MBFS) and its authorised dealers act as agents of Global Transport and not as your agent. Finance GAP Cover is underwritten and issued on behalf of QBE Insurance (Australia) Limited ABN 78 003 191 035, AFSL 239545 and administered by MBFSAu.

Single Cab Chassis – Technical data.

-	D	1
-	$\boldsymbol{\nu}$	ľ

Engine Specification					Engine Specification				
Model	Sprinter 316 CDI Single Cab Chassis (3.55t)	Sprinter 516 CDI Single Cab Chassis (4.49t/5.0t)	Sprinter 516 CDI Single Cab Chassis (4.49t/5.0t)	Sprinter 519 CDI Single Cab Chassis (4.49t/5.0t)	Model	Sprinter 316 CDI Dual Cab Chassis (3.55t)	Sprinter 516 CDI Dual Cab Chassis (4.49t/5.0t)	Sprinter 516 CDI Dual Cab Chassis (4.49t/5.0t)	Sprinter 519 CDI Dual Cab Chassis (4.49t/5.0
Body Style	MWB	MWB	LWB	LWB	Body Style	MWB	MWB	LWB	LWB
Engine	Diesel 2-stage turbocharged Intercooled EURO 5	Engine	Diesel 2-stage turbocharged Intercooled EURO 5	Diesel 2-stage turbocharged Intercooled EURO 5	Diesel 2-stage turbocharged Intercooled EURO 5	Diesel 2-stage turbocharged Intercooled EURO			
No. of cylinders	4/in-line	4/in-line	4/in-line	V6	No. of cylinders	4/in-line	4/in-line	4/in-line	V6
Bore/stroke (mm)	83/99	83/99	83/99	83/92	Bore/stroke (mm)	83/99	83/99	83/99	83/92
Total displacement (cc)	2143	2143	2143	2987	Total displacement (cc)	2143	2143	2143	2987
Rated output (kW) / (hp) @ rpm	120 kW (163 hp) @ 3800 rpm	120 kW (163 hp) @ 3800 rpm	120 kW (163 hp) @ 3800 rpm	140 kW (190 hp) @ 3800 rpm	Rated output (kW) / (hp) @ rpm	120 kW (163 hp) @ 3800 rpm	120 kW (163 hp) @ 3800 rpm	120 kW (163 hp) @ 3800 rpm	140 kW (190 hp) @ 3800 rpm
Max torque (Nm @ rpm)	360 Nm @ 1400-2400 rpm	360 Nm @ 1400-2400 rpm	360 Nm @ 1400-2400 rpm	440 Nm @ 1400-2400 rpm	Max torque (Nm @ rpm)	360 Nm @ 1400-2400 rpm	360 Nm @ 1400-2400 rpm	360 Nm @ 1400-24000 rpm	440 Nm @ 1400-2400 rpm
Fuel supply	Electronically Controlled Direct Injection with Common Rail (CDI)	Fuel supply	Electronically Controlled Direct Injection with Common Rail (CDI)						
Fuel tank capacity (litres)	Approx. 75	Approx. 75	Approx. 75	Approx. 75	Fuel tank capacity (litres)	Approx. 75	Approx. 75	Approx. 75	Approx. 75
ransmission					Transmission				
Туре	6-speed ECO Gear Manual (Optional 5-speed Automatic)) 6-speed ECO Gear Manual (Optional 5-speed Automatic)	6-speed ECO Gear Manual (Optional 5-speed Automatic)	7G-TRONIC 7-speed Automatic	Туре	6-speed ECO Gear Manual (Optional 5-speed Automatic)	6-speed ECO Gear Manual (Optional 5-speed Automatic	6-speed ECO Gear Manual (Optional 5-speed Automatic) 7G-TRONIC 7-speed Automatic
Drive	Rear wheel	Rear wheel	Rear wheel	Rear wheel	Drive	Rear wheel	Rear wheel	Rear wheel	Rear wheel
Weights & Capacities (kg)					Weights & Capacities (kg)				
Permissible front axle load	1650	1850	1850	1850	Permissible front axle load	1650	1850	1850	1850
Permissible rear axle load	2250	3500	3500	3500	Permissible rear axle load	2250	3500	3500	3500
Gross vehicle mass (GVM)1	3550	4490/5000	4490/5000	4490/5000	Gross vehicle mass (GVM) ¹	3550	4490/5000	4490/5000	4490/5000
Kerb weight ²	1750	1990	2030	2138	Kerb weight ²	1960	2190	2220	2328
Payload capacity	1800	2500/3010	2460/2970	2352/2862	Payload capacity	1590	2300/2810	2270/2780	2162/2672
Trailer load with brakes ³	2000	2000	2000	2000	Trailer load with brakes ³	2000	2000	2000	2000
Trailer load without brakes	750	750	750	750	Trailer load without brakes	750	750	750	750
Dimensions (mm)					Dimensions (mm)				
Wheelbase	3665	3665	4325	4325	Wheelbase	3665	3665	4325	4325
Length	5886	6103	6863	6863	Length	5886	6103	6863	6863
Width	1990	1990	1990	1990	Width	1990	1990	1990	1990
Height	2267	2344	2335	2335	Height	2325	2362	2351	2351
Rear overhang	1113	1257	1357	1357	Rear overhang	1113	1257	1357	1357
Cab rear/rear of frame length	3276	3420	4180	4180	Cab rear/rear of frame length	2466	2610	3370	3370
Other Specifications					Other Specifications				
Turning circle (m)	13.4	13.6	15.3	15.3	Turning circle (m)	13.4	13.4	15.3	15.3
Rear axle ratio	3.923	4.364	4.364	3.923	Rear axle ratio	3.923	4.364	4.364	3.923
Rim size (inches)	6.5Jx16	8.5Jx16	8.5Jx16	8.5Jx16	Rim size (inches)	6.5Jx16	8.5Jx16	8.5Jx16	8.5Jx16
Tyre profile	235/65 R16	195/75 R16	195/75 R16	195/75 R16	Tyre profile	235/65 R16	195/75 R16	195/75 R16	195/75 R16
Battery	12V/95 Ah AGM (Absorbed Glass Mat)	Battery	12V/95 Ah AGM (Absorbed Glass Mat)						
Alternator	14V/180A	14V/180A	14V/180A	14V/180A	Alternator	14V/180A	14V/180A	14V/180A	14V/180A
Factory Tray (Optional Extra)⁴					Factory Tray (Optional Extra) ⁴				
Length (mm)	3400	3600	4300	4300	Length (mm)	2700	2700	3600	3600
Width (mm)	2090	2130	2130	2130	Width (mm)	2030	2130	2130	2130
Tailboard Height (mm)	400	400	400	400	Tailboard Height (mm)	400	400	400	400
Revised Payload with Tray (kg) ³	1535	2180/2690	2080/2590	2045/2555	Revised Payload with Tray (kg) ³	1370	2035/2545	1945/2455	1880/2390

¹ Some vehicles with a high GVM may require an endorsed license, please check the relevant laws in your state prior to purchase. Note: drawings are general arrangement drawings only and should not be relied upon. Contact your local dealer if you require more specific information. ² Kerb weight - Includes 75kg Driver, spare wheel jack, tools, and all operating fluids and fuel tank 90% full. Weights are intended as a guide only. For accuracy, the actual vehicle should always be weighed to determine the exact weight for the specifications ordered. Weight tolerance of up to +5% in production, and additional weight of optional equipment must be taken into consideration. ³ 2000kg aggregate trailer mass with 200kg ball load. ⁴ Weight of an installed tray reduces payload capacity and may slightly vary overall vehicle height.

ual Cab Chassis – Technical data.

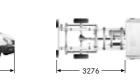
Engine Specification

Single & Dual Cab Chassis – Technical images.

3.55t MWB Single Cab Chassis







3.55t MWB Dual Cab Chassis





4.49t/5.0t LWB Single Cab Chassis



1.122.1

4.49t/5.0t LWB Dual Cab Chassis







4.49t/5.0t MWB Single Cab Chassis





4.49t/5.0t MWB Dual Cab Chassis



42









3.55t MWB Single Cab Chassis with tray


3.55t MWB Dual Cab Chassis with tray










































$\mathbf{\nabla}$ - 1993 -← 2426 →






4.49t/5.0t LWB Dual Cab Chassis with tray










4.49t/5.0t MWB Single Cab Chassis with tray



H up to approx, 1012



4.49t/5.0t MWB Dual Cab Chassis with tray







Standard

Exterior fe Front and rear mud flaps

Interior features




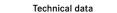












Single & Dual Cab Chassis – Standard and optional specifications.

Equipment

eatures

Integrated windscreen washer and nozzles on wipers

Rear wall window

Additional pulley for second refrigerant compressor

Air conditioning (automatic temperature control)

Cruise control with SPEEDTRONIC - variable speed limiter

BlueEFFICIENCY with ECO Start/Stop function (manual models only)

2-way wide angled electric heated mirrors

Seat belt warning for driver

Cloth upholstery

Passenger front bench seat (optional on dual cab)

4 rear seats in dual cab

Audio 15 sound system (AM/FM tuner, AAC, MP3, WMA, WAV sound formats, 14.7cm TFT colour display, SD/SDHC card slot, No CD player)

USB 2.0/iPod interface¹

AUX-Input

Bluetooth® hands-free, media streaming and phonebook support

Multifunction steering wheel

Highline pixel matrix display

Power steering

Height-and-reach adjustable steering column

Engine immobiliser

Adjustable driver and passenger seats (4 adjustments)

Remote central locking

Electric windows

Storage shelf above windscreen

Overhead control panel with two reading lights

Glovebox	
Large door pockets on driver and pa	ssenger side with bottle holders
2-speed wipers plus intermittent fun	ction
Park brake warning buzzer	
Lights-on warning buzzer	
Lock-out prevention	
Document clip	
Pen holder	
Card holder in glove box	
2 net storage bins in barn doors	
Up to 4 cup holders	
Hinged lid for stowage compartment	in console/dash
afety features	
Adaptive Electronic Stability Program with ABS, ASR, BAS, EBD, ROM, LAC	
Driver airbag	
Front passenger airbag	
Height adjustable head restraints	
3-point inertia reel seat belts	
Height adjustable seat belts	
Four wheel disc brakes	
Front and rear pad wear indicator	

Start-off Assist (automatic transmission only)

(3.55t GVM MWB single and dual; cab chassis models only).

Headlight beam range control

Pre-wiring for reversing camera

Daytime running lights

Crosswind Assist

Rear fog lamp

Features Becker® MAP PILOT Navigation Driving Assistance Package - Collision Prevention Assist - Lane Keeping Assist - Highbeam Assist

Chrome grille Fog lights

Optional Equipment

Tray with aluminium side boards and tailboard (Including tool boxes and cabin protector)

Extra ladder rack at rear of tray

Bi-Xenon headlamps with cornering light function

Light and rain sensor

Automatic transmission (standard on V6 engine models)

Window airbags

Thorax airbags

Metallic/special paint (refer to brochure)

Parameterisable Special Module

Comfort seat pack with armrests

Suspension seat pack with armrests

Front passenger bench seat with folding table (Dual Cab models only)

Wide mirrors

3.88t GVM version (on selected models)

All-wheel drive (manually selectable) with reduction gear and downhill speed regulation. (Not with 3.88t GVM option. On selected models.)

¹ Might not be compatible with earlier generation iPods. ² Not all features are supported by all phones. Check with your phone manufacturer for more information

Warranty Mercedes-Benz Australia/Pacific Pty Ltd offers a warranty on Sprinter of 3 years/200,000km (whichever occurs first) and Mercedes-Benz Road Care, 24 hours a day, 365 days a year. Please note some vehicles are excluded from Road Care coverage. For further details and exclusions, please consult your local authorised Mercedes-Benz Vans dealer.

Glossary.

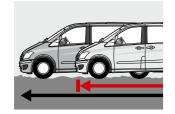


Electronic Stability Program ADAPTIVE ESP.®

ADAPTIVE ESP® is an innovative dynamic handling control system which, for the first time, also takes the vehicle load into account. It actively intervenes in certain hazardous driving situations, e.g. if there is an imminent risk of skidding, by applying a braking force to one or more wheels and adjusting the engine output as required so as to help the driver deal with the hazardous situation.

Electronic brake force distribution (EBD).

Electronic brake force distribution (EBD) proportions the braking force between the front and rear wheels of the van as required, in order to optimise braking efficiency in all driving situations. In this way the system prevents 'overbraking' of the rear wheels, which could cause the tail to start sliding. At the same time EBD puts less stress on the front brakes, which reduces the risk of fading due to overheating.



Brake Assist (BAS).

In tests carried out in the driving simulator, our research engineers established that drivers do not apply the brakes vigorously enough during emergency braking. This finding led them to develop Brake Assist. From the speed at which the brake pedal is depressed, Brake Assist is able to detect a situation where emergency braking is required. In such a situation the system automatically increases braking power, aided by the anti-lock braking system (ABS) which prevents the wheels from locking up.

Start-off Assist.

The Start-off Assist system (standard for 6-cylinder and 4x4 all-wheel drive models, optional for 4-cylinder models in conjunction with manual transmission), an integral part of ESP,® makes it easier to start-off on uphill slopes: after the brake pedal is released, the brake pressure is maintained for approximately two seconds, allowing the driver to move their foot from the brake pedal to the accelerator without having to worry about the vehicle starting to roll. Start-off Assist is activated on uphill slopes of approx. 4% or steeper. It is not activated when starting off on the flat or on a downhill slope.

Acceleration skid control (ASR).

At the first signs of wheel spin, that is to say if the rotational speed of one of the drive wheels suddenly increases, ASR intervenes in the engine management system, reduces the engine power and also intervenes via the brake system to prevent extended wheel spin. ASR ensures smooth start-off and acceleration, without extended wheel spin or sideways drift. The result is improved traction – and safety – particularly on split-friction or slippery surfaces.



Front airbags for driver and co-driver.

Front airbags for the driver and co-driver are additional components of the passive safety system. They provide enhanced protection for the belted occupants and act together with the seat belts (with belt tensioners and belt-force limiters) as a supplementary restraint system.

Caution: Airbags in no way remove the need for occupants to fasten their seat belts correctly before every journey: an airbag can only provide its full protective effect if the occupant is wearing the seat belt correctly.

Mercedes-Benz range chart.

Model	Volume (m ³)		Model	Volume (m ³)	
Vito SWB	5.2	0	Sprinter LWB (optional super high roof)	15.5	
Vito LWB	6.2	0	Sprinter ELWB (standard high roof)	15.5	
Sprinter SWB (standard roof)	7.5		Sprinter ELWB (optional super high roof)	17.0	
Sprinter SWB (optional high roof)	8.5		Sprinter MWB (single and dual cab chassis)	-	
Sprinter MWB (standard roof)	9.0		Sprinter LWB (single and dual cab chassis)	-	
Sprinter MWB (optional high roof)	10.5		Sprinter Minibus (standard roof)	-	
Sprinter LWB (standard high roof)	14.0		Sprinter Minibus (optional high roof)	-	



IMPORTANT! This brochure has been compiled by Mercedes-Benz Australia/Pacific Pty Ltd to provide a general indication of the models available in Australia. Some of the features, optional extras and/or colours shown may not be available in Australia or may only be available in a different specification. Additionally, some models, features, optional extras and/or colours may only be available in combination with others. Some equipment depicted either on vehicle illustrations or separately may be non-standard or options and may, where applicable, be available at an additional cost. For current information on the availability, design features and prices of all models, features, optional extras and/or colours available in Australia, you should contact your authorised Mercedes-Benz dealer at www.mercedes-benz.com.au/dealers or go to www.mercedes-benz.com.au/vans

All of the information contained in this brochure was correct as at November 2014. However, the manufacturer reserves the right to discontinue, make changes to design and specifications to vehicles or optional equipment without notice.

The ④ and the words Mercedes-Benz are registered trademarks of Daimler AG, Stuttgart, Germany.

Mercedes-Benz Australia/Pacific Pty Ltd, ABN 23 004 411 410. Lexia Place, Mulgrave, Victoria 3170. Telephone: (03) 9566 9266. Facsimile: (03) 9562 6282. LMCT 6776. MER0559.