





## Built to keep coming back for more.

Wherever you go in Australia, you're sure to see HiLux getting stuck into the hard yakka. With a reputation for being unbreakable, the nation's favourite workhorse is the tough vehicle that thrives on being pushed to the limit.

But it's more than just raw muscle. HiLux is also packed with intelligent technology to help you through sticky moments and tough situations. And when it's time to put down the tools, the creature comforts in HiLux make it your perfect partner around town.

With fifteen variations to choose from, including both 4x2 and 4x4 configurations, two different engines including a 2.7 litre 4-cylinder and the turbocharged 3.0 litre Turbo-diesel engine. Add to this a range of cab variants plus six different colours. It's a tough choice picking just one.

But while you're spoilt for choice, once you've settled on your HiLux, it'll be yours for a long time.



# Unbreakable all the way through.





Anti-corrosion steel sheeting

Chassis

Being tough means more than just having thick skin. It also means being built to go the distance.

That's why every HiLux starts with an uncompromising chassis, using smart reinforced crossed-channels to ensure weight is distributed more evenly, allowing you to stack on the loads.

We put plenty of hard work into every HiLux just to make your load a little easier. The body is a clever mix of high tensile and anti-corrosion sheet steel. Purpose built to a rigid design that's ready to take the strain, whether working in city streets or wide-open spaces.



## It looks tough for a reason.

Even with its hard-earned reputation for being unbreakable, HiLux never compromises on style. It effortlessly combines a brash, muscled-up appearance with plenty of appealing features and bold touches that make it the trusted workhorse it is.

Up-front the aggressive full grille flashes a fearless grin while the streamlined clear-lens headlights are ready to make short work of even the darkest night.

At the top of the range, the SR5 4X4 boasts distinctive alloy wheels, over-fender flares, sports bars and privacy glass for the rear windows. While the power-adjustable chrome mirrors complete the look of a vehicle that's always up for a challenge.





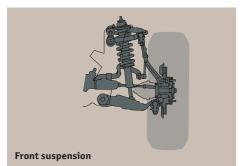
### Ready to handle the rough and the smooth.

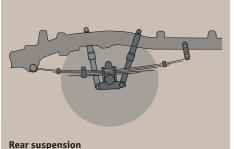
Work or adventure can take you anywhere. And so can HiLux. Available as a 4x2 or 4x4, with suspension designed to deliver a smooth and stable ride as well as offering dynamic handling and control, whatever the conditions.

Up front, the double wishbone coil-spring suspension with a stabiliser bar enhances the cornering performance. While the special valve structure on the shock absorbers adapts to any road surface to help ensure a sure-footed and comfortable ride.

The rear suspension features a combination of leaf springs and twin-tube shock absorbers to provide outstanding stability, especially when you're carrying a load.

Handling is further enhanced by double-row, rollertype rear axle bearings and an impressive turning circle for helping you out of tight spaces.







# Take control of any situation.

Every 4x4 HiLux features a range of advanced technological aids to keep you in control when you head off-road or when the going gets tough.

When things start getting slippery, Traction Control (TRC) helps keep you in control, eliminating wheel spin by distributing the power to the tyres with the best grip – even in mud or differing surfaces.

Depending on the variant you choose you can select from a 5-speed manual or 5-speed automatic transmission. The 5-speed automatic transmission comes with Artificial Intelligence (AI) SHIFT Control which shifts gears according to the road condition and the drivers intent by monitoring vehicle and engine data, while on steep inclines or declines the Road Condition Support Control provides a smoother drive by responding to the road conditions and reducing the number of shifts required.

Plus with all terrain tyres on SR models, you'll always have a good grip on the conditions.



## Tough with a tender touch.

HiLux may be one tough nut outside, but step inside and you'll enjoy welcoming, well thought out comfort and space.

The instrument panel is easy-on-the eye, integrating seamlessly into the dash to create a stylish, unified unit. In the SR and SR5 models, you'll find a Multi Information Display (MID) to show average fuel consumption levels, outside temperature, cruising range and more, plus an Optitron Combimeter that dramatically backlights all essential dials and meters.

Enjoy fingertip control with switches on the steering wheel for the audio on WorkMate models. On SR and SR5 models, the steering wheel also includes switches to control Telephone, Voice Recognition and MID functions.

And when it comes to great sound, every HiLux features an AM/FM display audio system with CD player, including all the USB, AUX and Bluetooth sconnectivity you'd expect. In the SR5 you'll enjoy crisp, six speaker sound and Satellite Navigation also comes as standard.











# Unbreakable outside, inviting within.

Even though HiLux is built to be tough, you'll travel in style with a great range of interior features and options to make it a great way to start or end a hard day.

Even when the heat's on, you'll stay cool in the cab if you choose the optional air conditioning in the WorkMate and SR models, and comfort is assured in the SR5 with climate control fitted as standard.

There's also plenty of space to stash your stuff with large moulded door pockets, as well as handy hidden storage compartments under the rear seats on the Extra-Cab and Double-Cab models, plus a neat overhead console.





2.7L 4-cylinder with VVT-i

## Real muscle to move the beast.

Whether you're navigating the urban jungle, or taming challenging terrain, you need real grunt to take it on. Which is why HiLux offers you two powerful engines, so you can flex the muscle that best suits your needs.

The 2.7 litre 4-cylinder with VVT-i is available on WorkMate models. This gutsy 116kW DOHC petrol engine makes outstanding performance available at an affordable price and delivers smooth, efficient power all the way through the rev range. And to keep it peaceful in the



cabin, the twin counter-rotating balance shafts reduce Noise Vibration and Harshness (NVH).

3.0L Turbo-diesel

The 3.0 litre Electronic Direct Injection Turbodiesel is available in various Workmate, SR and SR5 models and delivers a hefty 126kW

of power at 3600rpm, matched by a serious 343Nm of torque at 1400-3400rpm – all whilst complying with EURO IV emission standards. The 'common rail' fuel injection technology improves combustion efficiency and the four valve cylinder head, centrally located injector

and in-piston combustion chamber offer optimum performance.



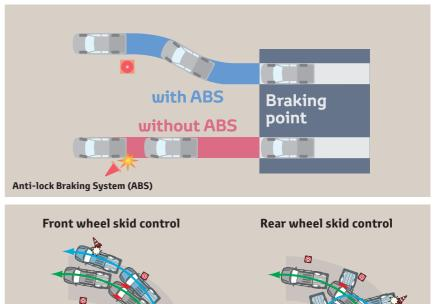
## A tough, uncompromising approach to safety.

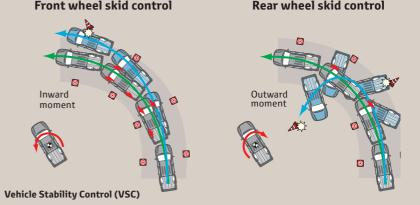
HiLux may be unbreakable, but you're not. Which is why HiLux is as serious about safety as it is tough. With an energy-absorbing front chassis structure and strong Safe-T-Cell, it's built to help take any impact on the chin.

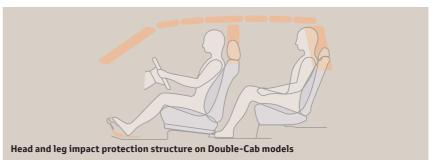
It's also got brains to match the brawn with plenty of intelligent safety features, including an Anti-lock Braking System (ABS) fitted as standard on all models.

On all 4x4 HiLux vehicles you'll have Traction Control (TRC) to control wheel spin; Vehicle Stability Control (VSC) to help with any potential oversteer or understeer; Electronic Brake-force Distribution (EBD) to increase the brake force to the wheel(s) that need it most; while Brake Assist (BA) ensures the shortest and safest possible braking distance in an emergency.

In the event of a collision, the driver and front passenger outer pretensioned seatbelts will tighten and lock, and the twin SRS airbags will help cushion the blow. In the 4x4 models, you'll have the added protection of front, side and full length curtain SRS airbags.







# WorkMate 4x2

An uncompromising workhorse for everyday adventures, the WorkMate is available as a Single-Cab Cab-Chassis or Double-Cab Pick-up, and with power to get the job done everytime.

With a choice of a 2.7 litre 4-cylinder Petrol engine, or a 3.0 litre Turbo-diesel, it's got power to burn.



### SR 4×2

With all the features of the WorkMate – along with some additional kick and a range of great extras, the SR is a versatile beast. Choose from a Single or Double-Cab and from a Cab-Chassis or Pick-up. Engine-wise, you'll have an impressive 3.0 litre Turbo-diesel with a powerful 343Nm of torque.



### SR 4×4

Available as a gutsy Turbo-diesel the SR 4x4 provides you with loads of different combinations, so you can pick the right one to get the job done.

There are Single-Cab, Double-Cab and Extra-Cab variants that, depending on the option you choose, are available in either Pick-up or Cab-Chassis all with standard VSC, TRC, EBD and BA safety features.



# **SR5** 4×4

Available as a Turbo-diesel the 4x4 SR5 is the ultimate HiLux. This Double-Cab is packed full of style and special features including 17" alloy wheels as standard as well as all the intelligent

technologies and safety features in the SR 4x4. The SR5 look is perfected with sports bar, chrome power exterior mirrors, and privacy glass on the rear windows.



### Great colours, tough choice.

Now make your unbreakable HiLux look unbelievable by choosing one of six bold colours. Choose the one that best suits your taste.















If you spend hours behind the wheel, or long days on the job, you appreciate space to relax. Which is why HiLux seating has been designed with total comfort in mind. The front seats have a slim profile, to maximise legroom, with a cushioned panel to support your hips and help reduce fatigue on longer drives. They can also be adjusted into a variety of seat positions to suit the way you want to sit.



### Have it your way.



4x4 SR Double-Cab Pick-up Turbo-diesel in Silver Sky<sup>5</sup> accessorised with Roof Racks, Kayak Carrier, Steel Bull Bar, Driving Lights, Weathershields and Ute/Tailgate Liner. All accessories sold separately.




4x2 WorkMate Single-Cab Cab-Chassis Turbo-diesel accessorised with Heavy Duty Steel Tray, Stainless Steel Nudge Bar, Driving Lights, Rear Window Protector, Bonnet Protector and Canvas Seat Covers. All accessories sold separately.

## Unbreakable, just the way you want it.

As Australia's favourite workhorse, there's no limit to what HiLux can do. That's why you can choose from a huge range of Genuine Toyota Accessories to make your HiLux your perfect mate. And each and every one of them is made unbreakable tough.



















Toyota Genuine Accessories are not applicable to all models/grades. Please talk to your Toyota Dealer for full applicability before purchasing accessories for your HiLux.












Stainless Steel Deluxe Nudge Bar

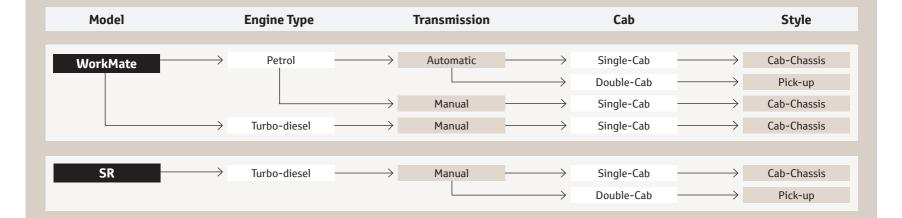




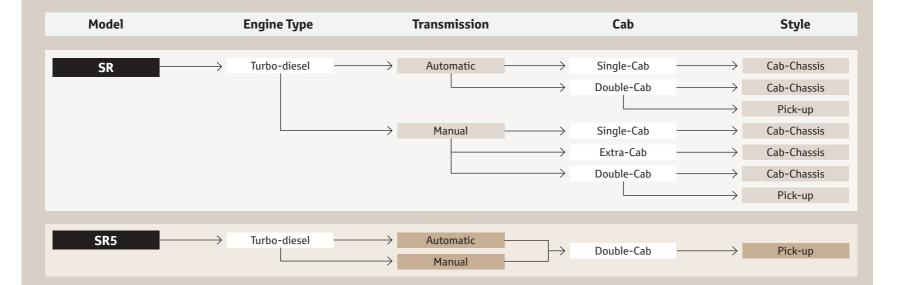




### A HiLux 4x2 to suit every need.



### A HiLux 4x4 to suit every need.



HILUX 4x2 SF	PECIFICATIONS	•	4-cylinder Petrol			Turbo-diesel	
Engine	Name	2TR-FE			1KD-FTV		
	Displacement (cm³)		2694		2982		
	Max power (kW@rpm)		116@5200			126@3600	
	Max torque (Nm@rpm)		240@3800			343@1400-3400	)
	Valve train		HC, with Variable Valve Timing h intelligence (VVT-i)			16-valve DOHC, with interd Electronic Direct Inject	
	Fuel system		ctronic Fuel Injection			Electronic Direct Injection, C	
	Bore x Stroke (mm)		95.0 x 95.0			96.0 x 103.0	
	Compression ratio		9.6:1			17.9:1	
Transmission 4x2		5-speed ma	anual and 4-speed automatic		5-speed manual		
	Gear ratio – manual	1st 3.830; 2nd 2.062; 3rd 1.436; 4th 1.000; 5th 0.838; Reverse 4.220			1st 4.313; 2nd 2.330; 3rd 1.436; 4th 1.000; 5th 0.838; Reverse 4.220		
	Gear ratio – automatic	1st 2.804; 2nd 1.531; 3rd 1.000; 4th 0.753; Reverse 2.393			_		
	Differential ratio (rear)	Manual and Automatic: 4.100			Manual: 3.583		
HiLux 4x2 Mo	odel		WorkMate			s	R
Engine		Turbo-diesel	Pet	trol		Turbo-	diesel
Body Type		Single-Cab	Single-Cab	Double	e-Cab	Single-Cab	Double-Cab
		Cab-Chassis	Cab-Chassis	Pick	-up	Cab-Chassis	Pick-up
Mechanical	2.7 litre twin cam VVT-i 4-cylinder Petrol engine	_				_	-
	3.0 litre EDI twin cam Turbo-diesel engine	•	_	_			•
	5-speed manual transmission	•	•	-		•	•
	4-speed auto transmission	_	•			_	_
	5-speed auto transmission with AI shift control (V6 only)	_	_	_	-	_	_
Dimensions <sup>8</sup>	Overall length (mm)	4980	4980	513	35	4980	5135
	Overall width (mm)	1760	1760	176	50	1760	1760
	Overall height (mm)	1680	1680	173	35	1680	1735
	Wheelbase (mm)	3085	3085	308	35	3085	3085

• Standard, — Not available, O Option available at extra cost, 2 Standard on Pick-up, 9 Standard on Cab-Chassis, + Standard on T/D Models only, # Manual transmission only, \*Automatic transmission only.

		Cab-Chassis	Cab-Chassis	Pick-up	Cab-Chassis	Pick-up		
Dimensions <sup>8</sup>	Track – front/rear (mm)	1510	1510	1510	1510	1510		
continued	Overhang – front	890	890	890	890	890		
	Overhang – rear	1005	1005	1160	1005	1160		
	Angle of approach	22°	22°	22°	22°	22°		
	Angle of departure	_	-	20°	_	20°		
	Tray length (mm)	_	_	1520	_	1520		
	Tray width (mm)	_	_	1515	_	1515		
	Tray height (mm)	_	-	450	_	450		
Weights and Capacities	Kerb weight – manual (kg) <sup>9</sup>	1495	1375	-	1495	1710		
	Kerb weight – automatic (kg) <sup>9</sup>	_	1380	1635	_	_		
	Gross Vehicle Mass (GVM) (kg) <sup>10</sup>	2780	2780	2710	2780	2710		
	Towing capacity – with trailer brakes (kg) <sup>6</sup>	2250	2250	2250	2250	2250		
	Towing capacity – without trailer brakes (kg) <sup>6</sup>	750	750	750	750	750		
	Seating capacity – including driver – manual	3	3	_	3	5		
	Seating capacity – including driver – auto	_	2	5	-	_		
	Fuel tank capacity (litres)	76	76	76	76	76		
Steering	Туре			Power Assisted Rack and Pinion				
	Turning circle (m)			11.8				
Brakes	System	Vacuum boosted hydraulic system						
	Front			Ventilated disc brakes				
	Rear			Self adjusting drum				
	Anti-lock Braking System (ABS)			•	•	•		
Suspension	Front		Double wishbone type wi	ith coil springs, gas filled shock abs	sorbers and stabiliser bar			
	Rear		Leaf spring	type rigid axle with gas filled shoo	kabsorbers			
Wheels	Tyres	205/ 70R15C	205/ 70R15C	205/ 70R15C	205/ 70R15C	205/ 70R15C		
	Wheels	15" steel	15" steel	15" steel	15" steel	15" steel		
Fuel	ADR 81/02 combined (L/100km) <sup>11</sup> – manual	8.1	11.0	11.0	8.1	8.1		
Economy	ADR 81/02 combined (L/100km) <sup>11</sup> – automatic	_	11.5	11.6	_	_		

WorkMate

Single-Cab

Petrol

Double-Cab

Turbo-diesel

Single-Cab

SR

Turbo-diesel

Double-Cab

Single-Cab

HiLux 4x2 Model

Engine

Body Type

Body Type		Single-Cab	Double-Cab	Single-Cab	Double-Cab	
Exterior	Body colour front bumper	_	_	•	•	
	Chrome step type rear bumper	_	_	_	_	
	Multi-reflector headlamps	•	•	•		
	Front fog lamps	_	_	_	_	
	Privacy glass	_	_	_	_	
	Spare steel wheel	•	•	•		
	Deck guard frame with stopper	_	¤	_	¤	
	Alloy sports bar	_	_	_	_	
	Chrome door handles and mirrors	_	_	_	_	
	Front only mudflaps	•	_	•	_	
	Front and rear mudflaps	_	•	_	•	
	Bonnet scoop	+	_	+	+	
	Metallic paint <sup>5</sup>	<b>◊</b>	<b>◊</b>	♦	♦	
nterior	Vinyl seat trim	•	•	_	_	
	Cloth facing seat trim	_	_	•		
	Moulded front door trims		•	_	_	
	Moulded front door trims with cloth inserts	-	_	•	•	
	Durable vinyl floor covering		•	•		
	Floor carpet	_	_	_	_	
Seating	Driver's bucket seat	•	•	•		
_	Front bench passenger seat	#	_	#	_	
	Front passenger bucket seat	*		*	•	
eatures	Air conditioning	<b>◊</b>	<b>◊</b>	<b>◊</b>	<b>⋄</b>	
	Rotary type heater and ventilation controls	•	•	•	•	
	Digital climate controls	-	_	_	_	
	Power front windows	-	_	•	•	
	Power rear windows	_	_	_	•	
	Driver's auto up/down window	_	_	•	•	
nstruments	Power steering		•	•		
and Controls	Manual tilt steering column			•	•	
	Cruise Control	-	_	•	•	
	Optitron combination meter	_	_	•		
	Multi Information Display (MID) including trip computer	_	-	•		
	Steering wheel mounted audio controls		•	•		
	Multi Information Display steering wheel controls	_	_			
	Power mirrors	_	_	·		
	Power accessory socket	_	_	_	_	
	Variable intermittent windscreen wipers	_	_			
	Automatic transmission shift interlock	*	*	*	*	
	Headlamps auto on/off	_	_	_	_	

Hil uv 4v2 Model

HiLux 4x2 Model		Work	Mate	SR		
Body Type		Single-Cab	Double-Cab	Single-Cab	Double-Cab	
Lighting	Illuminated ignition switch	_	-	•		
	Front map lights	_	•	_		
Storage	Large glove box	•		•		
	Front cupholders – in dash	•	•	•		
	Rear cupholders – in centre console	_	•	_		
	Drink/bottle holders – in front doors	•	•	•		
	Drink/bottle holders – in rear doors	_	•	_		
	Front door pockets	•	•	•		
	Centre dashboard storage	•		•		
	Centre console box with lid	*	•	*		
Audio	AM/FM radio with MP3 compatible single disc CD player	•		•		
	Satellite Navigation <sup>4</sup> with single disc in dash CD changer with 6.1" LCD display, MP3 compatibility and AM/FM tuner	_	-	-	_	
	3.5mm AUX Input for portable audio players			•		
	USB input for some iPod®14/USB memory sticks²	•	•			
	Bluetooth® capabilities³	•	•			
	Number of speakers	2	2	2	2	
	Manual antenna in A-pillar	•	-		_	
	Roof mounted antenna	_	•	_		
Safety	Anti-lock Braking System (ABS)	•				
	Driver and front passenger SRS airbags	•		•		
	Driver and front passenger seatbelt warning buzzer	_	-	_	_	
	Driver's and front passenger pre-tensioner seatbelt	•	•			
	Front centre seat lap seatbelt	#	-	#	_	
	3-point seatbelt for rear outer seating positions	_	•	_		
	3-point seatbelt for rear centre position	_	•	_		
	Door ajar warning light					
	High mount centre rear stop lamp	_	•	_		
	Front door anti-intrusion beams	•	•			
	Collapsible steering column	•	•			
Security	Engine immobiliser	•		•		
	Remote keyless entry	-	-	•		
	Lockable glove box	•		•		
	Remote fuel door release	_		_		

TILUX 4X4 SPECIFICATIONS		turbo-diesei								
Engine	Name	1KD-FTV								
	Displacement (cm³)	2982								
	Max power (kW@rpm)	126@3600								
	Max torque (Nm@rpm)		343@1400	)-3400 (manual); 360@1400-3200	(automatic)					
	Valve train	16-valve DOHC, with intercooler and Electronic Direct Injection (EDI)								
	Fuel system	Electronic Direct Injection, Common Rail								
	Bore x Stroke (mm)	96.0 x 103.0								
	Compression ratio			17.9:1						
Transmission 4x4	Туре		5-	-speed manual and 5-speed automa	tic					
	Gear ratio – manual	Manual: 1st 4.313; 2nd 2.330; 3rd 1.436; 4th 1.000; 5th 0.838; Reverse 4.220								
	Gear ratio – automatic	Automatic: 1st 3.520; 2nd 2.042; 3rd 1.400; 4th 1.000; 5th 0.716; Reverse 3.224								
	Differential ratio (rear)	Manual: 3.583; Automatic: 3.909								
HiLux 4x4 M	odel		S	SR .		SR5				
Engine				Turbo-diesel						
Body Type		Single-Cab	Extra-Cab	Doub	le-Cab	Double-Cab				
		Cab-Chassis	Cab-Chassis	Cab-Chassis	Pick-up	Pick-up				
Mechanical	3.0L EDI twin cam Turbo-diesel engine	•	•	٠	·	•				
	5-speed manual transmission	•	·	٠	·					
	5-speed auto transmission with AI shift control	·	_	•		•				
Dimensions <sup>8</sup>	Overall length (mm)	4980	4980	4980	5135	5260				
	Overall width (mm)	1760	1760	1760	1760	1835				
	Overall height (mm)	1805	1845	1860	1860	1860				
		3085	3085	3085	3085	3085				
	Wheelbase (mm)	5085								

Turbo-diesel

**HILUX 4x4 SPECIFICATIONS** 

HiLux 4x4 Model			SR5						
Engine		Turbo-diesel							
Body Type		Single-Cab	Extra-Cab	Double-Cab		Double-Cab			
		Cab-Chassis	Cab-Chassis	Cab-Chassis	Pick-up	Pick-up			
Dimensions <sup>8</sup>	Overhang – front	890	890	890	890	890			
continued	Overhang – rear	1005	1005	1005	1160	1285			
	Angle of approach	30°	30°	30°	30°	30°			
	Angle of departure	-	-	_	26°	23°			
	Tray length (mm)	_	_	-	1520	1520			
	Tray width (mm)	_	-	-	1515	1515			
	Tray height (mm)	_	-	-	450	450			
Vehicle Weights and Capacities	Kerb weight – manual (kg) <sup>9</sup>	1685	1740	1795	1940	1930			
	Kerb weight – automatic (kg) <sup>9</sup>	1705	-	1805	1940	1960			
	Gross Vehicle Mass (GVM) (kg) <sup>10</sup>	2835	2710	2780	2780	2780			
	Towing capacity – with trailer brakes (kg) <sup>6</sup>	2500	2500	2500	2500	2500			
	Towing capacity – without trailer brakes (kg) <sup>6</sup>	750	750	750	750	750			
	Seating capacity – including driver – manual	2	4	5	5	5			
	Seating capacity – including driver – auto	2	-	5	5	5			
	Fuel tank capacity (litres)	76	76	76	76	76			
Steering	Туре			Power Assisted Rack and Pinion					
	Turning circle (m)			12.4					
Brakes	System	Vacuum boosted hydraulic system							
	Front			Ventilated disc brakes					
	Rear			Self adjusting drum					
	Anti-lock Braking System (ABS)	•		•		•			
	Electronic Brake-force Distribution (EBD) with Brake Assist (BA)	•12	•12	.13	•13	•13			
Suspension	Front		Double wishbone type w	ith coil springs, gas filled shock abs	orbers and stabiliser bar				
	Rear	Leaf spring type rigid axle with gas filled shock absorbers							
Wheels	Tyres	225/70R17AT <sup>12</sup>	225/70R17AT <sup>12</sup>	225/70R17AT <sup>12</sup>	225/70R17AT <sup>12</sup>	265/65R17			
	Wheels	17" steel	17" steel	17" steel	17" steel	17" alloy			
Fuel	ADR 81/02 combined (L/100km) <sup>11</sup> – manual	8.2	8.2	8.3	8.3	8.3			
Economy	ADR 81/02 combined (L/100km) <sup>11</sup> – automatic	8.7	-	8.7	8.7	8.7			

<sup>•</sup> Standard, — Not available, O Option available at extra cost, p Standard on Pick-up, O Standard on Cab-Chassis, + Standard on T/D Models only, # Manual transmission only, \* Automatic transmission only.

Body Type		Single-Cab	Extra-Cab	Double-Cab	Double-Cab
exterior	Body colour front bumper	•	•	•	•
	Chrome step type rear bumper	_	_	_	•
	Multi-reflector headlamps		•		•
	Front fog lamps	_	_	_	•
	Privacy glass	_	_	_	•
	Deck guard frame with stopper	_	¤	¤	_
	Side steps	•			•
	Alloy sports bar	_	_	_	
	Chrome door handles and mirrors	_	_	_	•
	Front only mudflaps	•	θ	θ	_
	Front and rear mudflaps	_	¤	n	
	Bonnet scoop	+	+	+	+
	Metallic paint	<b>◊</b>	<b>◊</b>	٥	٥
nterior	Full cloth seat trim – sport style		•		•
	Durable vinyl floor covering	•	•	•	_
	Floor carpet	_	_	_	
Seating	Driver's bucket seat		•		
	Front passenger bucket seat	•	•		
Features	Air conditioning	<b>◊</b>	<b>o</b>	<b>o</b>	
	Rotary type heater and ventilation controls				_
	Digital climate controls	_	_	_	
	Power front windows		•		•
	Power rear windows	_	_		
	Driver's auto up/down window				
nstruments					
	Manual tilt steering column				
	Cruise control				
	Optitron combination meter				
	Multi Information Display including trip computer	.12	.12	•13	
	Multi Information Display steering wheel controls with telephone and voice recognition	.12	.12	.13	
	Steering wheel mounted audio controls				
	Power mirrors				
	Day/night manual interior mirror				
	Power accessory socket	_	_	_	
	Variable intermittent windscreen wipers				
	Rear window demister	_			
	Automatic transmission indicator in dash	*	_	*	*
	Automatic transmission shift interlock	*	_	*	*
	Headlamps auto on/off	_	_	_	
	Trip meter				

ody Type		Single-Cab	Extra-Cab	Double-Cab	Double-Cab
Lighting	Illuminated ignition switch	•	•	•	•
	Front personal lamp	_	•	•	•
Storage	Large glove box	•	•	•	•
	Front cupholder/s – in dash	•	•		•
	Rear cupholders – in centre console	_	_		•
	Drink/bottle holders – in front doors	•	•	·	•
	Drink/bottle holders – in rear doors	_	_	·	•
	Front door pockets	•	•	•	•
	Centre dashboard storage	•	•	•	
	Centre console box with lid	•	•	•	
Audio	AM/FM radio with MP3 compatible single disc CD player	·	•	·	_
	Satellite Navigation <sup>4</sup> with single disc in-dash CD changer with 6.1" LCD display, MP3 compatibility and AM/FM tuner	-	_	-	
	3.5mm AUX input for portable audio players	•	•	•	•
	USB input for some iPod®14/USB memory sticks²	•	•	•	•
	Bluetooth® capabilities³	•	•	•	•
	Number of speakers	2	2	2	6
	Manual antenna in A-pillar	•	_	_	_
	Roof mounted antenna	_	•		•
Safety	Anti-lock Braking System (ABS)	•	•12	•13	•
	Vehicle Stability Control (VSC)	•12	•12	•13	•
	Traction Control (TRC)	•12	•12	•13	•
	Electronic Brake-force Distribution (EBD)	•12	•12	•13	•
	Brake Assist (BA)	•12	•12	•13	•
	Reversing camera <sup>7</sup>	_	_	_	.13
	Driver and front passenger SRS airbags	•	•	•13	•
	Seat mounted driver and front passenger side SRS airbags	•	•	•13	•
	Driver and front passenger seatbelt warning buzzer	•	•	•13	•
	Driver's and front passenger pre-tensioner seatbelt	•	•	•13	•
	3-point seatbelt for rear outer seating positions	_	•	•13	
	3-point seatbelt for rear centre position	_	_	•13	.13
	Door ajar warning light	•	•	•13	•
	High mount centre rear stop lamp	_	¤	n	•
	Front door anti-intrusion beams	•		•	
	Collapsible steering column	•		•	
ecurity	Engine immobiliser	·	•	•	
	Power door locks	•	•	•	
	Remote keyless entry	•	•	•	
	Lockable glove box				

<sup>•</sup> Standard, — Not available, 🐧 Option available at extra cost, 🗷 Standard on Pick-up, 🖰 Standard on Cab-Chassis, + Standard on T/D Models only, # Manual transmission only, \*Automatic transmission only.

Hil uv 4v4 Model

#### The Toyota Advantage.

Every Toyota gives you a lifetime of advantages. That's what makes it a Toyota. You'll enjoy legendary Toyota value from the moment you drive away, and you'll continue to appreciate the quality, safety and innovation that's engineered into each model, every day you drive.





#### A smarter way to buy.

Toyota Access puts you in complete control when buying a new car. Drive out of the Dealership with a clear road ahead then drive back a few years later with more options at your disposal than ever before. Whatever stage you're at in life, Toyota Access puts you in the driver's seat with ongoing flexibility and assurance. To discover Toyota Access for yourself visit toyota.com.au/access



#### Finance to get you going.

If you need a little help, Toyota Finance<sup>18</sup> can offer you a wide range of vehicle financing. With Toyota Finance, you'll have the peace of mind of dealing with one of Australia's leading vehicle finance corporations with over 30 years experience. And with a range of flexible products and services to suit almost every need and circumstance, Toyota Finance can help find the right package for you or your business.



#### Capped price servicing.16

A new Toyota means you don't have to worry about unexpected service costs. Every Toyota comes with a low, capped price service cost for a set number of years/kilometres. Pay the same low capped price from one eligible logbook service to the next for up to three years or 60,000km, whichever occurs first (including Genuine parts, labour and fluids). For the full benefits consult a Toyota Dealer or visit toyota.com.au/advantage



#### Even more protection.

Our Comprehensive Motor Vehicle insurance <sup>19</sup> policy is packed with great benefits including; agreed value cover or New vehicle replacement cover for Toyota vehicles damaged beyond repair within 3 years of original registration, Genuine Parts Promise and Lifetime Repair Guarantee. And our Toyota Insurance Factory Approved Extended Warranty Insurance provides protection that continues after your Toyota New Vehicle Warranty ends.



#### We've got your back.

Every new Toyota is built to exceptional standards, backed by a three year/100,000km<sup>17</sup> warranty, giving you the peace of mind to feel confident for years to come. In the unlikely event that you need them, every Toyota Service Centre is committed to providing any warranty repairs you may need. They have the technology, the tools, and the skilled personnel to keep your Toyota in excellent condition.



#### Extend your peace of mind.

Whether it's a flat tyre, lost keys or a flat battery, Toyota Extra Care Roadside Assist<sup>20</sup> is never more than a phone call away. Available 24 hours a day, seven days a week, every day of the year, you'll have peace of mind, whatever your emergency. With two levels of cover available, Toyota Extra Care Roadside Assist provides one of the most professional, reliable, and technologically advanced assistance networks in Australia.

## Disclaimers and Notice.

- 1 Available on 4x4 SR5 Double-Cab models only.
- 2 Not all devices will be compatible. Functionality varies depending on device.
- 3 The Bluetooth® word mark is owned by Bluetooth SIG, Inc. Not all devices will be compatible and functionality varies depending on the device.
- 4 Current navigation mapping database encompasses major capital and primary national road networks and offers some coverage in regional areas.
- 5 Paint featured is an optional extra at additional cost.
- 6 Towing capacity is subject to regulatory requirements, towbar and vehicle design and towing equipment limitations. Ask your Dealer for Toyota Genuine Towbar capacity and availability details.
- 7 Reversing Camera/Park Assist is a driver assist device only and should not be used as a substitute for safe driving practices. The area into which the vehicle is driven must be visually monitored by the driver.
- 8 Vehicle dimension figures are approximate and vary due to options and accessory fitment.
- 9 Kerb, tare and payload weights are nominal and vary depending on options and accessories.
- 10 Gross Vehicle Mass (GVM) is the total permissible combined weight of the vehicle, including occupants, fuel and cargo.
- 11 Fuel consumption varies depending on driving conditions / style, vehicle conditions and options / accessories. Source of fuel consumption data: ADR81 / 0.2 combined
- 12 Available on Single and Extra Cab models from August 2013 production.
- 13 Available from 1 November 2013 production.
- 14 iPod® is a trademark of Apple, Inc. Not all devices will be compatible and functionality will vary depending on the device.
- 15 Terms and Conditions, fees and charges apply. Toyota Access Guaranteed Future Value products are available to approved customers of Toyota Finance, a division of Toyota Finance Australia Limited ABN 48 002 435 181, AFSL and Australian Credit Licence 392536.

Toyota Genuine Accessories are not applicable to all models/grades. Consider the mass of your load to ensure you will not exceed the maximum allowable individual axle capacity, Gross Vehicle Mass and/or Gross Combined Mass of the vehicle. Refer to the current Accessories brochure or visit toyota.com.au for details on

#### IMPORTANT NOTICE - PLEASE READ:

Toyota Australia uses its best endeavours to ensure this material is correct when published. You must check with your authorised Toyota Dealer when ordering to ensure the vehicle with your chosen specifications, equipment and colour is available and that the vehicle can be delivered within the timeframe suitable to you. When ordering accessories, you must check with your authorised Toyota Dealer to ensure the accessory's design, features and colours are available and will fit your vehicle. Please also consider the mass of your load to ensure you will not exceed the maximum allowable individual axle capacity, Gross Vehicle Mass and/or Gross Combined Mass of the vehicle. Refer to toyota.com.au/payload for further details. Colours displayed here are a guide only and may vary from actual colours due to printing/display processes. Certain accessories when fitted will require the removal of standard

- 16 Maximum payable for standard scheduled logbook servicing (normal operating conditions) until first of three years or 60,000km (whichever occurs first), up to the first six services. Excludes Government & Rental vehicles. Contact your Toyota Dealer or go to toyota.com.au/advantage for other exclusions, eligibility and full details.
- 17 New Vehicle Warranty expires three years from date of first delivery or 100,000km, whichever occurs first. Refer to the warranty conditions. The New Vehicle warranty does not limit and may not necessarily exceed your rights under the Competition and Consumer Act 2010.
- 18 Toyota Finance is a division of Toyota Finance Australia Limited ABN 48 002 435 181, AFSL and Australian Credit Licence 392536.
- 19 Terms and conditions apply. This advice is general in nature and does not take into account your objectives, financial situation or needs. Before making a decision to purchase any of the insurance products you should consider the appropriateness of the advice taking into account your own objectives, financial situation and needs and refer to the current PDS for the relevant product available from participating Dealers, via our website at toyotainsurance.com. au or by calling 137 200. Toyota Insurance is issued by Toyota Finance Australia Limited ABN 48 002 435 181, AFSL and Australian Credit Licence 392536. The insurer is Aioi Nissay Dowa Insurance Company Australia Pty Ltd ABN 11 132 524 282, AFSL 443540. Our insurance policies do not change or take away your rights under the Australian Consumer Law. Your right to claim under our policies for the benefits covered are in addition to other rights and remedies you have under the law in relation to your vehicle. However, you can choose to make a claim under any of our policies even if you have rights under the law.
- 20 Toyota Extra Care is administered by Toyota Finance, a division of Toyota Finance Australia Limited ABN 48 002 435 181, AFSL and Australian Credit Licence 392536

warranty and toyota.com.au/vehiclepayload for details on vehicle payload, to help determine Accessories suitable for your vehicle. Accessory colours shown may vary from actual colour due to the printing process.

equipment. Standard equipment may be retained by Toyota Australia. Toyota Australia reserves the right to change, without notice, at any time prices, colours, materials, equipment, specifications and discontinue colours/models. To the extent permitted by law, Toyota Australia will not be liable for any damage, loss or expense incurred as a result of reliance on this material in any way. Distributed nationally (other than in Western Australia) by Toyota Motor Corporation Australia Limited ABN 64 009 686 097, 155 Bertie St, Port Melbourne 3207. Material distributed in Western Australia by or on behalf of Prestige Motors Pty Ltd (for vehicles) and by Eastpoint Pty Ltd (for parts/accessories). Toyota Australia makes no warranties regarding (and will not be liable for) the accuracy of materials distributed in Western Australia. PART NUMBER: TYHILUXPACKBRO, PROOF HO: T2015-000837. PRINTED: JULY 2015. GT01574.

