


If you thought you knew what sporty performance cars were all about take a closer look. Celica GT-5 has just redefined what a sporty per formance car can be Celica has *more pour* from its 20 liter twin cam lotvalve engine with computer controlled electronic fuel injection, *more* sight from its selex aerodynamic body.



T WIN CAM IN TALVE ENGINE

more road-hugging familing from its front-wheel drive and 4-wheel independent suspension. more driver confort, from its race-inspired front seats and a sound system that puts the performance of the finest home component system on the road. Thats the 1986 Celica GFS Liftback and Sport Coupe: more of what you want in driving excitement.

Sit in the new Celica GFS You know you're in a true sporty performance car when you grasp the steering wheel and scan the full instrumentation. Tap the accelerator and the 2*D* liter twin cam engine springs to liter ready to do more with 135 hp than you can imagine. It's one of the most sophisticated production engines in the world—from Toyota. the leader in twin cam engine technology—a race-bred performer that will take you from 0 to 60 mph in 821 seconds: Slip the leather-wrapped 5-speed manual overdrive or the electronically controlled 4-speed automatic overdrive transmission, available on the CFS sport Coupe is ready to make it all happen. As the tach needle winds toward its 6800 rpm refilme, you know you have enough power on tap, whether youre charging up a mountain road or cruising on an open highway.



The 1986 Celica has a sleek new shape with improved aerodynamics, and a low drag coefficient of only 033. A large air dam, pop-up halogen headlights, a steeply raked windshield and a "pinched-waist" contribute to Celica's smooth, flowing design and wind-cheating style.

Beneath Celica CFS good looks, there's an entirely new wide-stance, fully independent front-wheel drivechassis that gives improved drivetional stability and more interior room. The variable assist power rackand-pinion steering, wide tread and speed-rated 20/60R4 tires improve cornering performance, while a longer wheelbase contributes to a smoother ride. Celica's road-hugging 4-wheel independent suspension system includes MacPherson struts with from and rear stabilizer bars and gas-filled shock absorbers, for more precise handling, while a front crossmember and upper engine compartment brace contribute to chassis stiffness and improved drivability. All



this helps Celica hold the road in a turn of 0.816 g. Finally, there's a frontwheel drive car that truly handles like a sports car.

Come discover the sporty good looks the outstanding performance and unmatched value of the 1986 Celicas. Whether you select the GTS Liftback or Sport Coupe. the GT Liftback or the GT or ST Sport Coupe. you'll discover why the new Celicas give you more power, more style more handling—all at an affordable price.

WHO COULD ASK FOR ANYTHING MORE!







## ake a seat. The performance is about to begin, and its called Celica CFS for 1966. The interior is designed for driving ease and comfort. The center audio and climate control panel is illed toward you for easy access The instrument panel is lowered for better forward visibility, and large analog instruments include a tachometer that redlines at

6900 rpm. Celica CTS features fully reclining front Sport Seats with a driver's seat that adjusts eight different ways. including power-operated lumbar and lateral support adjustments. You can select the optional glove-soft Leather Package with Sport Seats and coordinating trim, or the standard stylish loth upholstery. Celica's rear seatbacks fold down for extra carrying capacity. The ergonomically designed interior lets you adjust the steering wheel to your own fit with tilt and telescopic functions. Play your favorite tape in the Celica CTS' optional electronic AM sterool?MMPX tumer with full logic cassette deck and 5-way acoustic tone equalizer. An audio profile dis-

Play your favorite tape in the Celica CFS optional electronic AM stereo/FMM/PX tuner with full logic cassette deck and 5-way acoustic tone equalizer. An audio profile display shows the equalization curve you've chosen. but the payoff is the sound that surrounds you from the four sophisticated speakers that are mounted in their own enclosures.

There are more convenience features, such as the optional Power Package, soft-touch automatic temperature control air conditioning or the tilt and slide power sunroof. More comfort and more convenience: thats the 1986 Celica GPS.



MORE INTERIOR COMFORTS △ LUMBAR SPORT SEAT The 8-way adjustable driver's Sport Seat Jeatures power lumbar and lateral support controls. A stepless reclining leature includes a memory lunction, which returns the seat to its original position. 1 . POWER LUMBAR SEAT CONTROL CUSTOMIZED STEERING A memory-type till steering wheel lets you reposition the wheel for easy entrance/exit and then return it to its exact driving position. The wheel also telescopes for maximum comfort. MORE FEATURES There are more conveniences, including a heavy-duty rear window defogger and wiper. and optional steering wheel-mounted cruise control. MEMORY-TYPE TILT WHEEL DRIVER'S SEAT WITH MEMORY RECLINE FUNCTION TELESCOPIC STEERING WHEEL SET COAST CAN-CRUISE CONTROL VARIABLE ASSIST POWER RACK-AND-PINION STEERIN CENTER CONSOLE ERGONOMICALLY DESIGNED INSTRUMENT PANEL CRUISE CONTROL MORE GOOD SOUNDS The optional electronic AM stereo/FM/MPX taner features a full logic cassette deck and a 5-way acoustic non equatizer. Choose one of the five equalizer curves with graphic analog display. Four large enclosure-mounted spaces put you in the middle of true (high-fidelity sound. TOYOTA ALTO REVERSE CASSETTE LET . . . AM STERED FM STERED ▲ MIRROR ▶ POOR RECEPTION AM BW AM ST . . and the second s Shown with optional equipment. See Features chart for details. REAR WINDOW WIPER/WASHER POWER MIRROR CONTROL 

POWER PACKAGE The optional Power Package includes power windows, door locks and dual power remote controlled outside mirrors with deloggers.

POWER PACKAGE POWER REMOTE CONTROL
MIRRORS WITH DEFOGG

POWER REMOTE CONTROLLED

ELECTRONIC AM STEREO/FM/MPX TUNER, CASSETTE AND 5-WAY ACOUSTIC TONE EQUALIZER

TREB-PULLFADER

PUSHPWR-VOL

BASS-ALLBAL

ACOUSTIC

Bh 184

60 97


\*

4-WHEELINDEPENDENT SUSPENSION MORE PERFORMANCE An engine compartment brace on the GT-S improves chassis rigidity for better handling. The front suspension includes MacPherson struts with offset coil springs, sway bar, and ventilated power-assisted disc brakes. AERODYNAMICS The 1986 Celica GTS is a fi-tech aerodynamically styled car. Fully retracting halogen headlights, flush surfaces and smoothy sculptured foot smoothy sculptured foot The large rear stabilizer bar, dual-link rear suspen-sion and gas-filled shock absorbers help improve traction and handling. Celica's equal-length drive shafts provide low slips through the wind with ease. torque steer. RETRACTABLE HALOGEN HEADLIGHTS AERODYNAMIC STYLING Front-wheel drive places the maximum weight of the vehicle over the driving wheels for improved traction. 135 5-SPEED MANUAL ALLOY WHEELS WITH SPEED-RATED RADIAL TIRES CCELERATION" Celica's pinched waist is a power-ful, dynamic fesign that's also ficaret Celica's flush rear sumper is inte-rated with the edg to help reluce on The front air dan diverts airflow from underneath the car for reduc-ing drag. 0784

REAR SPOILER The rear spoiler contributes to better performance by control-ling airflow and reducing drag.








- 10 8	
	VENTILA
1.00 8	
- 40 2	200
1 20	



4 VALVES PER CYLINDER



DUAL CHROME-TIPPED EXHAUST



078g

Based on independent test data. Shown with optional equipment. See Features chart for details.

## ndere, in one package, is beauty and function at its best.


Take a sleek new style with more Take a sleek new style with more aerodynamic efficiency, give it front-wheel drive for more directional stability and power it with a 20 liter electronically fuel-injected engine matched to a 5-specel manual overdrive gearbox for sporty perfor-mance. Then add power-assisted rack-and-pinion steering and an ergonomically designed interior. Thats the 1986 Celica GT Liftback. Comfortable and styleb front bucket seats include a driver's seat, which has lumbar and bottom seat

which has lumbar and bottom seat

blocket seals fitcule a tirver's seal, which has lumbar and bottom seat cushion till adjustments. There's plenty of cargo space in the Lifback: the fold-down split rear seatbacks to you carry long loads easily; and the rear deck cargo cover conceals your luggage. The standard electronic AM stereoFMMPX tuner with four speakers surrounds you with brilliant high-fidelity sound. Celica's center audio and climate control panel is titled toward you for easy access and you can choose the new optional digital dash. The steering wheel tilts, and has an optional telescoping function for maximum convenience. A 4-speed automatic overdrive transmission is available. If you're looking for a true GT that offers more, the 1986 Celica GT is it.







## he 1986 Celica GT and ST Sport Lhe 1986 Celica GT and ST Sport Coupes give you aerodynamic styling, sporty performance, precise handling and pienty of standard features. Both models feature slanted windshields and flush-curved rear glass, pop-up headlights and front air dam. Teamed with a 20 liter elec-tronically fuel-hipected engine and a 5-speed manual overdrive transmis-

5-speed manual overdrive transmis-sion. the Celica Coupes provide spir-ited front-wheel drive performance. The 1986 Celica GT Sport Coupe has contoured cloth front bucket seats, which include a stepless recline adjustment, memory functions, and lumbar and bottom seat cushion tilt adjustments. Celica rear seats feature split seatbacks with a trunk pass-through. There's a tilt steering wheel with memory an automatic-off head-light system to save your battery and light system to save your battery and an electronic AM stereo/FM/MPX tuner with 4 speakers and a power tuner with 4 speakers and a power antenna. For easy shifting, you can choose an optional 4-speed auto-matic overdrive transmission. The Celica ST Sport Coupe, the most affordable Celica, features com-

fortable cloth seats with a stepless reclining adjustment and memory. digital clock, and an AM/FM/MPX receiver with four speakers. There's receiver with four speakers. Ineres the convenience of variable assist power rack-and-pinion steering and a 5-speed manual overdrive transmis-sion as standard equipment. If you're looking for more quality and value in a single package, choose a 1986 Celica GT or ST Sport Coupe.









TWO-TONE PAINT



AUTOMATIC CONTROL AIR CONDITIONING

POWER WINDOWS

0##

ELECTRONIC AM STEREOFMMPX TUNER CASSETTE AND 5-WAY ACOUSTIC TONE EQUALIZER



What is the Toyota Touch? It's an obligation. And a commit-ment to you. When you purchase a Toyota car, truck, or van, we want you to derive more satisfaction and receive more value than anyone else can give you Toyota dealers are committed to providing the extra effort, the special touch, that you deserve

when you buy a Toyota. The Toyota Touch begins with design and engineering that combine innovation, performance, reliability, styling, and economy in every Toyota. Our ongoing goal is to be the best in automotive technology.



The Toyota Touch means using advanced manufacturing techniques. including the most creative use of robotics, to ensure that the Toyota you purchase is in superb condition when you take delivery.



According to surveys of Toyota owners, the Toyota Touch has tangible value. Toyota cars receive the highest rating among small cars for having the lowest incidence of recurring problems after one year of owner-ship.\* Toyota trucks and vans lead their class for owner satisfaction and

are unsurpassed for excellence of or and an and a set of the exception of the condition at delivery, according to owners surveyed after one year of ownership.\*\* But the Toyota Touch means more

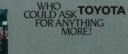
than product excellence. The Toyota Touch means that you come first, and that it's our commitment to make sure that you are well satisfied with

1



We give you a 12-month/12,500mile product warranty that states, at every stage of manufacture and is also covered by Toyota's limited powertrain warranty of 2 years/ 24,000<sup>t</sup> miles" But our commitment is even stronger than that. The Toyota Touch is our way of

doing business with you. It means that every step of the way, from your first visit or phone call to a Toyota dealer through purchase and delivery-to after-sales service, we're committed to your satisfaction. GET MORE FROM LIFE-BUCKLE UP!



	1000			a sa sa ang sa		2-1/2	1. 1. 1.		1000	
FEATURES				SPECIFICATIONS						
	GT-S			CELICA GT-S CELICA GT CELIC						
S-Standard O-Optional -Not Available	Liftback/ Sport Coupe	GT Liftback/ Sport Coupe	ST Sport Coupe		GT-S Liftback	GT-S Sport Coupe	GT Liftback	GT Sport Coupe	ST Sport Coupe	
PERFORMANCE 2.0 liter 4-cylinder twin cam 16-valve engine	S	-		BODY/FRAME CONSTRUCTION	Unitized body.		Same as C	T-S	1.000	
2.0 liter 4-cylinder SOHC engine	-	s	s						10000	
Computer controlled electronic fuel injection and ignition systems	S	S	S	STEERING TYPE	Variable assist power rack-and-pinion		Same as GT-S			
Toyota Variable Induction System (T-VIS)	S				rack-and-pinion					
Front-wheel drive	S	S	S							
5-speed manual overdrive transmission Electronically controlled 4 speed automatic operation trans-	S	S	S	BRAKES	Power-assisted		Power-ass	sted		
Electronically controlled 4-speed automatic overdrive trans- mission with shift pattern selector and lock-up torque converter	O			A CONTRACTOR OF THE OWNER	(ventilated 4-wheel disc)		(ventilated front disc/rear drum)			
4-speed automatic overdrive transmission		0		and the second						
MacPherson strut front suspension	S	S	S	SUSPENSION FRONT	MacPherson strut with off-set coll springs, gas-filled shock absorbers and spherical joint-type stabilizer bar independent dual link, off-set coll springs, gas-filled shock absorbers and spherical joint-type stabilizer bar		Same as GT-S			
Independent rear suspension Variable assist power rack-and-pinion steering	S	S S	S S	a second second second second						
Power-assisted brakes (ventilated 4-wheel disc)	S	-	5	SUSPENSION REAR			Same as GT-5			
Power-assisted brakes (ventilated front disc/rear drum)	-	S	S							
205/60R14 speed-rated steel-belted radial tires	S	-		A CARL CONTRACTOR OF A CARL						
Steel-belted radial tires	S	S	S	and the second sec						
Full size spare tire with steel wheel	S	S	S	ENGINE TYPE DISPLACEMENT	4-cylinder twin ca 2.0 liters (1998 cc)	m 16-valve EFI	4-cylinder 2.0 liters (M	SOHC EFI	1000	
High center mount rear stoplight STYLING/DESIGN	5	S	S	HORSEPOWER (SAE NET)	135 @ 6000 rpm		97 @ 4400 rpm			
Styled steel wheels	-	s	s	TORQUE (SAE NET)	125 ft-lbs @ 4800 1	pm	H8 ft-lbs @ 4000 rpm			
Stainless steel wheel trim rings	-	0	0	and the second se						
14"xö" aluminum alloy wheels	S	-		EXTERIOR DIMENSIONS (inches)		1	-		-	
Aluminum Alloy Wheel Package - includes alloy wheels,		1.0		Wheelbase	99.4	99.4	99.4	99.4	99.4	
Michelin 185/70SRI3 radial tires Color-keyed front and rear bumpers	5	0 5	- S	Overall length Overall width	171.9	173.6 67.3 49.8 57.9	994 171.9 67.3 49.8 57.9	173.6	173.6	
Retractable halogen headlights	S	5	5 52	Overall height	67.3 49.8 57.9	49.8	49.8	67.3 49.8 57.9 56.5	66.5 49.8 57.5 56.1	
Integrated sail-mounted driver's side outside mirror	-	-	S	Tread width (front) (reat)	57.9	57.9	57.9 56.5	57.9	57.5	
Dual integrated sail-mounted power remote controlled mirrors								50.5	2001	
with wide-view passenger-side convex	5	5	-		and the second sec	State and the state				
Wide protective side moldings Rear window wiper/washer with intermittent control	5 5 <sup>3</sup>	S 0 <sup>3</sup>	-	INTERIOR DIMENSIONS (inches) Head room (front)	37.8	37.8	37.8	37.8	37.8	
Wraparound rear spoiler	5	0.	-	(rear)	35.3 44.4	353	35.3	35.3	35.3	
Car cover	0	0	0	Leg room (front) (rear)	44.4 27.9	44.4 27.9	44.4	44.4	44.4	
Two-tone paint	0	0	-	Shoulder room (front)	52.1	52.1	35.3 44.4 27.9 52.1	35.3 44.4 27.9 52.1	353 444 27.9 52.1	
COMFORTS AND CONVENIENCES	Contraction of the			(rear)	50.9	50.9	50.9	50.9	50.9	
Tachometer	S	S	S	and the second second					1000	
Voltmeter, <sup>4</sup> oil pressure <sup>4</sup> and temperature gauges	S	S	S	CAPACITIES		and the second second				
Electronic Display Instrument Panel—includes digital speedometer, graphic tachometer, fuel and temp. level indicators		0		Luggage capacity, rear seat up (cu. ft)	15.7	11.9	15.7	11.9	11.9	
Intermittent windshield wipers	53	5	S	Cargo capacity rear seat down (cu. ft.) Fuel tank capacity (gallons)	22.2 15.9	N.A. 15.9	25.2 15.9	NA 15.9	N.A. 15.9	
Power-boosted Flo-thru ventilation	S	S	S							
Variable assist power steering	S	S	S	CURB WEIGHT (lbs)				_		
Digital quartz clock	S	S	5	5-speed manual overdrive 4-speed automatic overdrive	2685	2639	2546	2515	2445	
Cruise control Tilt steering wheel with memory	0	0 <sup>6</sup> 5		4-speed automatic overdrive ECT 4-speed automatic overdrive	NA. NA	N.A. 2709	2610 NA	2515 2579 N.A.	NA. NA	
Telescopic steering wheel	S	0	-	cert spece unternate overente	TOL	2107	TOL	inter	There.	
Soft-touch automatic temperature control air conditioning	0	07	08	and the second se		-				
Power Package-includes power windows and door locks, power remote controlled mirrors with defoggers, and special door trim	Company of the owner of the	100 C	Contraction of the local division of the loc	TIRES					Steel Roked	
remote controlled mirrors with defoggers, and special door trim Remote fuel filler door and hatch/trunk releases	0	0	-	Туре	Speed-Rated Steel-Belted Radial 205/60814		Steel-Bel	ed Radial	Steel-Belted Radial	
Remote fuel filler door and hatch/trunk releases with remote opener override	s	s	s	Size			Blac ISS (7	cwall 0SR13	Blackwall 165/SRI3	
Full center console with padded armrest	s	s	S		203/0		103/1		10 yr on 13	
Reclining front bucket seats with memory	5	S	5							
Sport Seats with driver's side 8-way adjustment, including power pneumatic lumbar and power lateral support adjustments	s			EXTERIOR COLORS <sup>1</sup> (INTERIOR COLORS)			Metallic Clea	Cost		
Driver's seat adjustable height and lumbar support	5	S		and colony	Solid White (Blue)	Solid	originity of Res	Optional Two	Tone	
Cloth seat trim	S	S	S	and the second	White (Blue) Super Red (Gray)	Brown (Brown Shell (Red)	n) Optional Two-Tor Gray/Silver (Gra Blue/Light Blue		Gray)	
Leather Seat Trim Package includes leather Sport Seats.		The later line in the	and the second	and the state of the second second	Super new (chay)	Red (Red)		Brown/Beige	(Brown)	
leather-wrapped steering wheel and coordinated door trim	09	- S		the local sector sector is the local		Light Blue (Bl Medium Blue	ue)			
Cut-pile carpeting Carpeted floor mats	S O	0	S	and the second second second second		Silver (Grav)				
Fold-down split rear seatbacks with security latch device	510	S10	0	A CONTRACTOR OF A CONTRACT		Medium Gray Black (Gray)	(Gray)		1000	
Rear cargo cover and cargo/trunk compartment light	S)	S <sup>3</sup>	Contraction of the	A STREET PROVIDENCE		Diack (Gray)			1000	
Electric rear window defogger	S	S	S	Contraction of the second second	and the second	and the second second			a second as	
Tilt and slide power sunroof with overhead maplight	0		-	MILEAGE ESTIMATES*	5-speed ECT Manual 4-speed Overdrive <u>Automatic</u> 23/29 23/29		4-speed S-speed Automatic Overdrive 25/30 25/31			
Tinted glass with upper windshield band	S	S	S	Name of Street, or other Distance of Street, or other						
Intrusion Monitoring System	0	0	0	ESTIMATED CITY MPG/ ESTIMATED HWY MPG						
AM/FM/MPX receiver with 4 speakers Electronic AM stereo/FM/MPX tuner with 4 speakers	- 5	S	S	Lonarded Hwy MPG	25/29	23/29	25/30		23/31	
Electronic AM stereo/FM/MPX tuner with 4 speakers Electronic AM stereo/FM/MPX tuner with 4 speakers,	5	5	-	and the second						
auto-reverse/full logic cassette, amplifier and 5-way acoustic				N.ANot applicable. Not all colors ava	ailable in all models			1000	-	
flavor/tone equalizer	0	0		*1986 preliminary mileage estimates sh		I mileage figures no	t available at	time of printin	ig See your	
Auto-reverse cassette player	5	5	0	Toyota dealer for details.						
				Specifications and equipment based on information available at time of printing and subject to change without notice. Some whickes shown with optional equipment; see Festures chart. For more details on options, accessories and specification in your area, contact, our Poyto dealer. See 1986 Royah Accessories Brochure for additional						
port Coupe only "Non-halogen" Littback only "Non-wallable with Electronic Doplay Instrument Panel, "With analde speed" findudes telescope teering wheet "Withorn automatic control. Withorn automatic control. Wit									tional	
soft-touch control. "Requires Cruise Control and Power Package. 101	With trunk access	s on Coupe.		Toyota-approved Accessories.						