





#### TX 350

Experience the benchmark of three-row luxury, where up to seven can ride in premium comfort. The TX 350 boasts a 275-horsepower, turbocharged 2.4-liter engine and eight-speed automatic transmission. Explore a suite of premium technology, including Lexus Interface. And innovations such as standard Lexus Safety System+ 3.03 and Digital Latch with Safe Exit Assist bring added peace of mind to every drive.

#### TX 550h+ LUXURY PLUG-IN HYBRID

The smoothness of an electric drive. And the go-anywhere confidence of an advanced gas/electric hybrid powertrain. Get the best of all worlds with the TX 550h+ Plug-in Hybrid. Based on the generously equipped Luxury model, the TX 550h+ is designed to let you plug in on your schedule and has a manufacturer-estimated 33 miles of pure electric driving.

#### TX F SPORT MODELS

With their extensive exterior and performance upgrades, the TX F SPORT models heighten the driving experience at every turn. The first-ever TX F SPORT Handling features an Adaptive Variable Suspension and distinct 22-inch wheels for a drive that's as responsive as it is smooth. And for the most visceral three-row thrills, the TX F SPORT Performance features a turbocharged and electrified powertrain rated at 366 net combined horsepower<sup>1</sup> and 406 lb-ft of torque.

TX 350 Luxury AWD shown in Celestial Silver Metallic (left), TX 550h+ Luxury Plug-in Hybrid in Wind Chill Pearl (center) and TX 500h F SPORT Performance Luxury in Incognito
















TX 500h F SPORT Performance Luxury shown in Caviar



Experience a space where every seat has been thoughtfully designed to let passengers plug in or simply unwind. A generous cargo area behind the third row helps ensure nothing gets left behind. This is more than a three-row SUV. This is the definitive standard of three-row luxury.

# THREE ROWS. ALL LEXUS.

Captivating from every angle, the TX is a luxury three-row SUV as only Lexus could imagine.



#### LUXURY FOCUSED ON YOU

Indulgent details that elevate every drive.

Crafted with a meticulous obsession to detail, the cockpit of the TX is a reminder that the inspiration behind every Lexus starts with the driver. With sculpted power-adjustable heated front seats with available ventilation, three-zone climate control and available selectable ambient lighting, the TX feels as if it was tailored just for you. An easy-access center console and standard wireless charging offer added convenience. Rich materials including Black Grained trim and available semi-aniline leather-trimmed seating bring added elegance to every road trip. And as the cabin was designed to reduce unwanted noise, the TX is more than just a three-row SUV-it's your three-row sanctuary.



TX 350 Luxury AWD shown with Black semi-aniline leather and Black Grained interior trim




#### $TX\,350\,Luxury\,shown\,with\,Birch\,semi-aniline\,leather\,and\,Black\,Grained\,interior\,trim$

# ROOM FOR EVERYONE. COMFORT FOR ALL.

Find relaxation in a space designed to help you get away from it all.

Whether you prefer to sit in the front, the back, or somewhere in the middle, every seat in the TX has been crafted to feel like your personal retreat. Lexus engineers spent countless hours crafting the third row of the TX, analyzing everything from hip angles to resting foot positions in order to create an ideal seating position. USB-C ports<sup>11</sup> and innovative storage cubbies for every row help provide power and storage for everyone's favorite gadgets. Available heated and ventilated second-row captain's chairs offer an elevated level of customized comfort. And the available panorama glass roof further opens up the TX's bright and spacious cabin.





# LEXUS WWW

# **EXPRESSIVE** DESIGN

With its powerful stance and elegant details, the TX captivates from every angle.

Boldly original. Distinctly Lexus. Every element of the TX was carefully considered to ensure this SUV carries a commanding presence. Its stance: athletic and powerful, purposely designed to evoke the signature driving performance crafted by the Lexus master drivers. Announcing every arrival is the front fascia, which proudly wears the latest expression of the Unified Spindle grille and is adorned with dramatic LED lighting. Available 22-inch wheels bring added style to any journey. And in the rear, the signature LED Blade Taillamp ensures that this SUV leaves a lasting impression.



TX 350 Luxury AWD shown with options in Wind Chill Pearl



With 97 cubic feet of total cargo capacity,<sup>12</sup> the TX offers room for more possibilities. With all seats up, this SUV provides 20.2 cubic feet of cargo space behind the third row—enough room for seven standard-sized carry-on suitcases. A Power Rear Door with Kick Sensor<sup>13</sup> provides easy access, and for added convenience an available power-folding split third-row seat provides additional cargo space with the touch of a button. And with two available 120V power outlets,<sup>14</sup> you can power your favorite electronic devices, no matter where your travels take you.

# **LEAVE NOTHING** *BEHIND*

Access a generous cargo area that lets you bring more along for every adventure.



Cargo and load capacity limited by weight and distribution.
Always properly secure cargo and cargo area.

TX 350 Luxury AWD shown with Birch semi-aniline leather interior trim



TX 500h F SPORT Performance Luxury shown in Incognito



Whether your journeys take you across the country or simply across town, every facet of the TX has been engineered to deliver an exceptional driving experience. Its rigid chassis has been paired with an expertly tuned suspension to deliver a ride that's as smooth as it is responsive. Three potent powertrains are available, each of which gives the TX the brawn to tow 5,000 pounds. And with all-wheel drive offered across all TX models, this three-row SUV can give you the confidence to take on your every drive.

## CROWD-PLEASING PERFORMANCE

Offering three distinct powertrains, available all-wheel drive and a towing capacity of 5,000 pounds, the TX is ready to help you take command of every road trip.



# HIGHLY REFINED. HIGHLY RESPONSIVE.

Elevate every drive with a turbocharged engine that effortlessly blends power and efficiency.

This is where impeccable engineering meets intuitive response. Powering the TX 350 is a 2.4-liter turbocharged in-line 4-cylinder rated at 275 horsepower. Its flat torque curve helps you more easily access its 317 lb-ft of torque to give you the passing power you need, when you need it. For added confidence in almost any weather, available electronically controlled full-time all-wheel drive doesn't just handle the road—it reacts to it. Monitoring surface conditions in real time, this system can automatically shift engine power between the front and rear axles of the TX, and can send as much as 50% of available drive force to the rear wheels when needed.



TX 350 Luxury AWD shown in Wind Chill Pearl

23



# AS PLUGGED IN AS YOU WANT TO BE

Take charge with the TX 550h+ Plug-in Hybrid Electric Vehicle\*

Based on the generously equipped Luxury model, the TX 550h+ is a Plug-in Hybrid that features a 3.5-liter V6, a high-density lithium-ion battery pack and an advanced all-wheel drive system that work in concert to produce 404 net combined horsepower. With a full charge, the TX 550h+ has a manufacturer-estimated 33 miles of pure-electric driving. And when your journey takes you beyond the plug, the TX 550h+ can seamlessly continue to operate in hybrid mode.

TX 550h+ Luxury Plug-in Hybrid shown in Wind Chill Pearl



#### TX 350 F SPORT HANDLING

Introducing a new way to get three-row thrills. The TX 350 F SPORT Handling AWD brings a shot of adrenaline to every drive with distinct F SPORT styling upgrades inside and out. An Adaptive Variable Suspension can react in real time to changing road conditions for more confident handling. Stunning 22-inch F SPORT wheels utilize advanced engineering techniques to help reduce weight and improve aerodynamic properties—enhancing performance with every drive.

#### TX 500h F SPORT PERFORMANCE

Amplify every drive with the TX 500h F SPORT Performance AWD. Boasting a turbocharged and electrified powertrain—and a 0–60 mph time of just 6.1 seconds<sup>15</sup>—this SUV is sure to quicken everyone's pulse. And its innovative DIRECT4 all-wheel drive system can imperceptibly shift power between each individual wheel as needed to perfectly suit the needs of your drive. Relaxing when you want it. Engaging when you desire it. This is three-row performance, evolved.


TX 500h F SPORT Performance Luxury shown in Nightfall Mica

#### THE TX F SPORT MODELS

Our most exhilarating expressions of three-row performance.







TX 350 Premium AWD shown with Black NuLuxe® and Black Grained interior trim

# ON THE CUTTING EDGE

With features including Lexus Interface, a stunning 14-inch touchscreen display and wireless Apple CarPlay<sup>®8</sup> integration, this is technology designed around you.



Go beyond interaction. Experience connection, where technology can learn to understand you. Case in point: Lexus Interface<sup>2</sup> seamlessly connects you via touchscreen-or voice-to the many benefits of an active Drive Connect<sup>16</sup> trial or subscription. Its Intelligent Assistant feature gets smarter over time, and Cloud Navigation offers more accurate directions. Plus, it includes the convenience of the Profiles feature. which allows different drivers to create personalized settings that can be used across vehicles equipped with Lexus Interface. The product of relentless imagination and human-centered design, this is technology as it should be.




TX 550h+ Luxury Plug-in Hybrid in Wind Chill Pearl

#### TECHNOLOGY TO ELEVATE YOUR EVERY DRIVE


The TX offers a suite of advanced driver-assist technologies that put innovation at your command.


True luxury should make you feel at ease. That's why the TX offers a host of technologies designed to bring confidence and convenience to every drive. With an active Drive Connect<sup>16</sup> trial or subscription, available Traffic Jam Assist<sup>17</sup> provides handsfree steering assistance, automatic braking and acceleration in low-speed traffic situations on supported limited access roadways. Available features like Advanced Park<sup>18</sup> and Panoramic View Monitor<sup>19</sup> make it easier to get the TX in and out of tight parking spaces. And when parked, Digital Latch with Safe Exit Assist<sup>4</sup> can monitor surroundings for oncoming vehicles or bicyclists, and can prevent the door from opening until conditions are determined to be clear.











# COMMAND CENTRAL CENTERED AROUND THE DRIVER

Experience connected technology at your fingertips and at the forefront of driver convenience.

#### **WIRELESS ANDROID AUTO**

With wireless Android Auto<sup>TM20</sup> compatibility, you can connect your Android<sup>TM</sup> phone to experience your apps on the vehicle's touchscreen multimedia display. Play your music via your favorite apps such as Spotify<sup>®21</sup> and Pandora,<sup>®</sup> send messages through a range of commonly used apps like WhatsApp,<sup>®</sup> navigate with Google Maps,<sup>22</sup> and request information—all with your voice. For added convenience, Android Auto can also help shorten your commute by automatically finding alternate routes if it detects heavy traffic.

#### WIRELESS APPLE CARPLAY

With wireless Apple CarPlay<sup>®8</sup> integration, you can access the same familiar interface from your iPhone<sup>®9</sup> through the vehicle's touchscreen multimedia display. Simply connect your iPhone to get directions, make calls, send and receive messages via Siri,<sup>®23</sup> and get access to your favorite apps like Waze,<sup>®</sup> Spotify and Apple Audiobooks.

#### **DIGITAL KEY**

Share vehicle access via the Lexus app. With an active Remote Connect $^{24}$  trial or subscription, the available Digital Key $^{24}$  feature makes it simple for you and up to seven friends to lock, unlock and start your TX by smartphone.

#### ADVANCED PARK

Moving in and out of tight parking spots has never been easier. Available Advanced Park<sup>18</sup> is designed to control steering, acceleration, braking and gear changes when parallel parking or entering/exiting a perpendicular parking space. Lexus key fob required for use. And available Remote Park<sup>18</sup> offers the added convenience of smartphone operation outside of the TX via the Lexus app.

#### PANORAMIC VIEW MONITOR

Four available high-resolution cameras mounted on the front, sides and rear of the vehicle give drivers a bird's-eye view of the near environment.<sup>19</sup> Moving View and See-Through View options create a composite image of the vehicle's surroundings as on-screen guides help assist with parking and tight maneuvering.

#### DIGITAL REARVIEW MIRROR

The available Digital Rearview Mirror can help increase your field of vision via a high-definition camera that's designed to provide an unobstructed view of the road behind you. Simply toggle the lever<sup>25</sup> to switch between analog and digital mirror modes.

#### MARK LEVINSON SURROUND SOUND

Unlock a deeper appreciation of sound and experience music in its highest fidelity with available Mark Levinson <sup>®26</sup> PurePlay Surround Sound. Boasting 1,800 watts and 21 speakers meticulously positioned throughout the cabin, this bespoke system envelops you in a three-dimensional soundscape that's crafted by the same masters who engineer six-figure home audio systems.

#### **HEAD-UP DISPLAY**

To help keep your focus on the road ahead, an available 10-inch Head-Up Display projects key information, such as current vehicle speed or specific navigation<sup>27</sup> directions, at customizable heights onto the windshield.

#### TRAFFIC JAM ASSIST

Like cruise control for when traffic isn't cruising. When Lane Tracing  $Assist^{28} is \ activated \ on \ a \ controlled-access freeway, available Traffic Jam \\ Assist^{17} \ can monitor surrounding traffic in condensed, low-speed driving situations and automatically move forward and brake as needed to keep a preset following distance behind the preceding vehicle. In addition to providing hands-free steering assistance, this system can automatically bring the vehicle to a complete stop, then resume its path of travel as forward traffic begins to move. Active Drive Connect trial or subscription (4G network dependent) required.$ 

#### **DELIVERY AND TECHNOLOGY SPECIALISTS**

To help you get the most out of these and other features in your new Lexus, a Vehicle Delivery Specialist will walk you through nearly every setting and function you desire. And to answer questions that arise after delivery, a Vehicle Technology Specialist can offer expert guidance in person or without you ever leaving the driveway via camera-enabled apps like FaceTime. Learn more about these services at lexus.com/specialists.

#### PEACE OF MIND,

STANDARD.

Lexus Safety System+ 3.0<sup>3</sup> is an integrated suite of standard active safety equipment and convenience features.

#### PRE-COLLISION SYSTEM WITH PEDESTRIAN DETECTION

Pre-Collision System with Pedestrian Detection<sup>29</sup> can alert you to certain potential collisions and may automatically brake.

#### RADAR CRUISE CONTROL

Dynamic Radar Cruise Control<sup>30</sup> helps maintain a preset distance from the vehicle ahead of you, from highway speeds down to a full stop.

#### FULL-SPEED RANGE DYNAMIC LANE DEPARTURE ALERT WITH STEERING ASSIST

Lane Departure Alert with Steering Assist<sup>31</sup> may alert you to inadvertent lane departures and make minor steering corrections to help keep you in your lane.

#### LANE TRACING ASSIST

Lane Tracing Assist<sup>28</sup> helps you center the vehicle within its lane while DRCC<sup>30</sup> is active.

#### **ROAD SIGN ASSIST**


Road Sign Assist<sup>32</sup> can recognize certain road signs and display them to you inside the vehicle.

#### **AUTOMATIC HIGH BEAMS**

Automatic High Beams<sup>33</sup> can automatically toggle between high and low beams based on the vehicle's surroundings.

#### PROACTIVE DRIVING ASSIST

Proactive Driving Assist<sup>34</sup> may provide gentle braking and/or steering to help control distance between your vehicle and a vehicle, pedestrian, or bicyclist ahead of you.



**TX 350** 

275
HORSEPOWER<sup>1</sup>

TURBOCHARGED IN-LINE 4

317

LB-FT TORQUE

2.4 LITER

FWD or AWD

8-SPEED

ELECTRONICALLY CONTROLLED TRANSMISSION

8.0 FWD / 7.8 AWD

21/27/23 FWD 20/26/23 AWD

CTY / HWY / CMB MANUFACTURER-ESTIMATED MPG<sup>36</sup>

#### TX 500h F SPORT PERFORMANCE AWD

366

NET COMBINED HORSEPOWER¹
2.4-LITER TURBOCHARGED
IN-LINE 4 + LEXUS HYBRID
ELECTRIC DRIVE

406

2.4

LITER

### DIRECT4 AWD

6-SPEED

ELECTRONICALLY CONTROLLED TRANSMISSION

6.1

0-60 MPH (SEC)15

27/28/27

CTY / HWY / CMB MANUFACTURER-ESTIMATED MPG<sup>36</sup>

#### TX 550h+ PLUG-IN HYBRID AWD

404

NET COMBINED HORSEPOWER<sup>1</sup> 3.5-LITER V6 + LEXUS PLUG-IN HYBRID ELECTRIC DRIVE

## 3.5

## DIRECT4 AWD

**ECV**7

ELECTRONICALLY CONTROLLED CONTINUOUSLY VARIABLE TRANSMISSION

5.9

0-60 MPH (SEC)15

33 MILES

MANUFACTURER-ESTIMATED ALL-ELECTRIC DRIVING RANGE<sup>6</sup>

#### DIMENSIONS

OVERALL LENGTH 203.1 IN (TX 350, TX 550h+), 203.5 IN (TX 500h F SPORT Performance) / WHEELBASE 116.1 IN / WIDTH 78.3 IN (MIRRORS FOLDED) / HEIGHT 70.1 IN / CARGO VOLUME, SEATS UP/DOWN 20.2/97.0 CU FT<sup>12</sup> / FRONT I FGROOM 41.6 IN / SECOND-ROW I FGROOM 39.5 IN / THIRD-ROW I FGROOM 33.5 IN

#### WHEELS





20-in

20-in multispoke alloy wheels with Dark Gray finish

STANDARD TX 350



22-ir

22-in split-five-spoke alloy wheels with Dark Gray and Black finish

STANDARD
TX 500h F SPORT Performance Premium,
TX 500h F SPORT Performance Luxury



20-in

20-in multispoke alloy wheels with machined finish

STANDARD TX 350 Premium, TX 350 Luxury



22-in

22-in split-five-spoke alloy wheels with Matte Black finish STANDARD TX 350 F SPORT Handling



22-in

22-in multispoke alloy wheels with Silver finish

STANDARD
TX 550h+ Luxury Plug-in Hybrid
AVAILABLE
TX 350 Luxury

#### TX FEATURES



#### TX 350

Standard features:

Seating for seven

5,000-lb towing capacity<sup>7</sup>

Three-row NuLuxe®-trimmed seating with second-row bench

Heated leather-trimmed steering wheel

Manual-folding third-row seats

Multi-zone climate control

Ambient lighting

Heated front seats

12.3-in multi-information display

Rear manual sunshades

Windshield wiper de-icer

Power Rear Door with Kick Sensor<sup>13</sup>

Power-folding outside mirrors

Intuitive Parking Assist with Auto Braking<sup>37</sup>

Aluminum roof rails

20-in multispoke alloy wheels with Dark Gray finish

Wireless phone charger<sup>10</sup>

Lexus Safety System+ 3.0<sup>3</sup>

Digital Latch with Safe Exit Assist<sup>4</sup>

Blind Spot Monitor<sup>38</sup> with Rear Cross-Traffic Alert<sup>39</sup>

Lexus Interface<sup>2</sup> with 14-in touchscreen display

Safety Connect<sup>2</sup> and Service Connect<sup>2</sup> with up to 10-year trial\*

Remote Connect<sup>2</sup> 3-year trial\*

Wi-Fi Connect<sup>2</sup> (AT&T hotspot) with up to 30-day/3GB trial\*

Drive Connect<sup>2</sup> with Cloud Navigation, Intelligent Assistant and Destination Assist 3-year trial\*

Wireless Apple CarPlay® integration

Wireless Android Auto<sup>TM20</sup> compatibility

**Convenience Package:** Front Cross-Traffic Alert<sup>40</sup>; Traffic Jam Assist<sup>17</sup> (requires Drive Connect² subscription, 3-year trial included)\* and Digital Key²⁴ (requires Remote Connect² subscription, 3-year trial included)\*



#### **TX 350 PREMIUM**

Includes TX features, and adds or replaces:

Seating for seven (six with available captain's chairs)

Power-folding third-row seats

Ventilated front seats

Lexus Memory System for driver's seat, steering wheel and outside mirrors  $% \left( \frac{1}{2}\right) =\frac{1}{2}\left( \frac{1}{2}\right) ^{2}$ 

Panorama glass roof

20-in multispoke alloy wheels with machined finish

#### **Options**

Heated and ventilated second-row captain's chairs (up to six passengers can be accommodated with captain's chairs)

Mark Levinson®26 21-speaker PurePlay Surround Sound

**Technology Package:** Panoramic View Monitor,<sup>19</sup> Advanced Park<sup>18</sup> with Remote Park<sup>18</sup>

**Convenience Package:** Front Cross-Traffic Alert<sup>40</sup>, Traffic Jam Assist<sup>17</sup> (requires Drive Connect<sup>2</sup> subscription, 3-year trial included)\* and Digital Key<sup>24</sup> (requires Remote Connect<sup>2</sup> subscription, 3-year trial included)\*



#### **TX 350 LUXURY**

Includes Premium features, and adds or replaces:

Semi-aniline leather-trimmed seats

Four-way driver and passenger lumbar support with cushion extender

Heated second-row outboard seats

Thematic Ambient Illumination

Auto-leveling headlamps and cornering lamps

#### **Options**

22-in multispoke alloy wheels with Silver finish

Heated and ventilated second-row captain's chairs (up to six passengers can be accommodated with captain's chairs)

Mark Levinson 21-speaker PurePlay Surround Sound

**Technology Package:** Panoramic View Monitor,<sup>19</sup> Advanced Park<sup>18</sup> with Remote Park,<sup>18</sup> Digital Rearview Mirror, Head-Up Display

Convenience Package: Front Cross-Traffic Alert<sup>40</sup>; Traffic Jam Assist<sup>17</sup> (requires Drive Connect<sup>2</sup> subscription, 3-year trial included)\* and Digital Key<sup>24</sup> (requires Remote Connect<sup>2</sup> subscription, 3-year trial included)\*



#### TX 550h+ LUXURY PLUG-IN HYBRID

Includes Luxury features except panorama glass roof, and adds or replaces:

Seating for six

Heated and ventilated second-row captain's chairs

Mark Levinson 21-speaker PurePlay Surround Sound

6.6-kW onboard charger

22-in multispoke alloy wheels with Silver finish

#### Options

120V/1,500-watt power outlet14

**Technology Package:** Panoramic View Monitor,<sup>19</sup> Advanced Park<sup>18</sup> with Remote Park<sup>18</sup> Digital Rearview Mirror, Head-Up Display

**Convenience Package:** Front Cross-Traffic Alert<sup>40</sup>; Traffic Jam Assist<sup>17</sup> (requires Drive Connect<sup>2</sup> subscription, 3-year trial included)\* and Digital Key<sup>24</sup> (requires Remote Connect<sup>2</sup> subscription, 3-year trial included)\*

39

<sup>\*4</sup>G network dependent

#### TX F SPORT FEATURES



#### **TX 350 F SPORT HANDLING**

 ${\it Includes Premium features, and adds or replaces:}$ 

Seating for six

F SPORT NuLuxe-trimmed heated and ventilated front seats with enhanced bolsters and embossed headrests

F SPORT heated leather-trimmed steering wheel

F SPORT leather-trimmed shift knob

F SPORT aluminum pedals and scuff plates

Heated and ventilated second-row captain's chairs

F SPORT front fascia, rear valance, black roof rails, Dark Chrome window trim surround and black power-folding outside mirrors

 $22\mbox{-in split-five-spoke}$  alloy wheel with matte black finish and gloss black inserts

F SPORT-tuned Adaptive Variable Suspension

Auto-leveling headlamps and cornering lamps

#### **Options**

Mark Levinson 21-speaker PurePlay Surround Sound

**Technology Package:** Panoramic View Monitor, <sup>19</sup> Advanced Park<sup>18</sup> with Remote Park<sup>18</sup>

**Convenience Package:** Front Cross-Traffic Alert<sup>40</sup>; Traffic Jam Assist<sup>17</sup> (requires Drive Connect<sup>2</sup> subscription, 3-year trial included)\* and Digital Key<sup>24</sup> (requires Remote Connect<sup>2</sup> subscription, 3-year trial included)\*



#### TX 500h F SPORT PERFORMANCE PREMIUM

Includes F SPORT Handling features except panorama glass roof, and adds or replaces:

Thematic Ambient Illumination

 $\label{eq:Vehicle Dynamics Integrated Management of Management} White Point Steering \\$ 

 $22\mbox{-in split-five-spoke}$  alloy wheels with Dark Gray and Black finish Active Sound Control

#### **Options**

Mark Levinson 21-speaker PurePlay Surround Sound

 $120 \text{V}/1,500\text{-watt power outlet}^{14}$ 

**Technology Package:** Panoramic View Monitor, <sup>19</sup> Advanced Park<sup>18</sup> with Remote Park<sup>18</sup>

**Convenience Package:** Front Cross-Traffic Alert<sup>40</sup>; Traffic Jam Assist<sup>17</sup> (requires Drive Connect<sup>2</sup> subscription, 3-year trial included)\* and Digital Key<sup>24</sup> (requires Remote Connect<sup>2</sup> subscription, 3-year trial included)\*



#### TX 500h F SPORT PERFORMANCE LUXURY

Includes F SPORT Performance Premium features, and adds or replaces:

Leather-trimmed seats

Mark Levinson 21-speaker PurePlay Surround Sound Panorama glass roof

#### **Options**

120V/1,500-watt power outlet14

**Technology Package:** Panoramic View Monitor,<sup>19</sup> Advanced Park<sup>18</sup> with Remote Park,<sup>18</sup> Digital Rearview Mirror, Head-Up Display

**Convenience Package:** Front Cross-Traffic Alert<sup>40</sup>; Traffic Jam Assist<sup>17</sup> (requires Drive Connect<sup>2</sup> subscription, 3-year trial included)\* and Digital Key<sup>24</sup> (requires Remote Connect<sup>2</sup> subscription, 3-year trial included)\*



#### INTERIOR & TRIM

BIRCH NULUXE, LEATHER OR SEMI-ANILINE LEATHER	
PEPPERCORN NULUXE OR SEMI-ANILINE LEATHER	
BLACK NULUXE, LEATHER OR SEMI-ANILINE LEATHER	
BLACK GRAINED TRIM	

BIRCH NULUXE®	•=+
BIRCH LEATHER	•
BIRCH SEMI-ANILINE LEATHER	<b>∡</b> ★
PEPPERCORN NULUXE	
PEPPERCORN SEMI-ANILINE LEATHER	<b>≜</b> ★
BLACK NULUXE	•■◆
BLACK LEATHER	•
BLACK SEMI-ANILINE LEATHER	<b>≜</b> ★

#### **EXTERIOR**

WIND CHILL PEARL	CELESTIAL SILVER METALLIC	CLOUDBURST GRAY*	INCOGNITO	CAVIAR	NIGHTFALL MICA
•=+	•=+	•=	•	•=+	•=+
A*	A★ ■ A★	<b>A</b> *		A* = A*	<b>∆</b> ★ ■ <b>△</b> ★
<b>▲★</b>	<b>∡</b> ★			<b>≜</b> ★	<b>≜</b> ★
•=+	•=•	• 🔳	<b>•</b>	•=+	•=+
•	<b>◆</b>		•	<b>◆</b>	<b>₽</b>
▲★	<b>≜</b> ★	<b>≜</b> ★		<b>∆</b> ★	<b>≜</b> ★

TX •

emium I

TX Luxury 🔺

TX F SPORT Handling / TX F SPORT Performance Premium •

TX F SPORT Performance Luxury

TX Luxury Plug-in Hybrid 🛊

#### **ACCESSORIES**

The Lexus accessory line<sup>42</sup> is as well-crafted as your exquisitely designed Lexus vehicle. And ours are the only Lexus accessories that are warranted for up to 48 months/50,000 miles<sup>43</sup> and honored at every Lexus dealership in the nation. For more, please visit lexus.com/accessories.















- A 20-in five-spoke accessory wheels with Black finish
  - Activity mount<sup>44</sup>
    All-weather cargo mat<sup>12</sup>
    All-weather floor liners<sup>45</sup>
- B Ball mount<sup>7</sup>
  Blackout emblem overlays
  Body side moldings
- C Cargo net<sup>12</sup>
  Cargo tote<sup>12</sup>
  Carpet cargo mat<sup>12</sup>
  Carpet floor mats<sup>45</sup>
  Charge cable—mobile
  Coin holder / ashtray cup
- Door edge film by 3M<sup>TM</sup>
- E Door edge guards
  Emergency assistance kit
  First aid kit
- F Illuminated cargo sills
  Illuminated door sills
- G Key gloves
  Mudguards
  Paint protection film by 3M<sup>TM47</sup>
  Rear hatch cargo lamp
  Roof rack cross bars
  Running boards
  Side puddle lamps
  Tow hitch<sup>7</sup>
  Trailer ball<sup>7</sup>
  Wheel locks

#### **DISCLOSURES**

WARRANTY Four-year/50,000-mile Lexus Limited Warranty. Six-year/70,000-mile Powertrain Warranty. Six-year/funlimited-mileage Corrosion Perforation Warranty. Eight-year/100,000-mile Hybrid System Warranty. Ten-year/150,000-mile Hybrid Battery Warranty. All warranties with zero deductible. See the TX Warranty and Services Guide at your Lexus dealer for details.

1. Ratings achieved using required premium unleaded gasoline w/ an octane rating of 91 or higher. If premium fuel is not used, performance will decrease. Horsepower may vary depending on accessories added to vehicle. 366 net combined horsepower for TX 500h F SPORT Performance AWD. 404 net combined horsepower for TX 550h+ AWD. 2. Lexus Interface Services depend on certain factors outside of Lexus' control in order to operate, including 4G network availability, a cellular connection and GPS signal. Without any one or more of these things, operability may be limited or precluded, including access to response center and emergency support. Services vary by vehicle and are subject to change at any time without notice. Services require account registration through the Lexus app and acceptance of the Connected Services Terms of Use at Lexus - Connected Services Terms of Use at Lexus practices and agreements, see https://www.lexus.com/privacyvts. All trials begin on original purchase or lease date of new vehicle, with the exception of Wi-Fi for which trial begins at time of activation. Paid subscription required after trial (if applicable). For Safety Connect, stolen vehicle police report required to use Stolen Vehicle Locator. Automatic Collision Notification activates only in limited circumstances. Remote start/stop and/or lock/unlock and other features of Remote Connect are only available on select models. Use only if aware of circumstances surrounding vehicle and it is legal and safe to do so (e.g., do not remotely start a gas-engine vehicle in an enclosed space or if vehicle is occupied by a child). Drive Connect service not available in every city or roadway. For Service Connect, information provided is based on the last time data was collected from vehicle and is not real-time data. Wi-Fi Connect service not available everywhere or in every vehicle. Valid in contiguous U.S. and Alaska. Up to 5 devices supported. Integrated Streaming requires subscription for third-party provider services. Wi-Fi Connect trial (if applicable) begins at time of enrollment and expires the earlier of: 3GB of data is used or 30 days after enrollmen 3. Lexus Safety System effectiveness depends on many factors including road, weather and vehicle conditions. Drivers are responsible for paying attention to their surroundings and driving safely. See Owner's Manual for limitations. 4. Do not rely exclusively on Safe Exit Assist. Always look for approaching traffic before exiting the vehicle. See Owner's Manual for limitations. 5. Limited availability. See your preferred Lexus dealer for details. 6. Manufacturer's est. all-electric driving 33-mile range rating for 2025 Lexus TX 550h+ using EPA's preliminary testing procedure standards on a full charge. Operates at speeds up to 84 mph. For comparison purposes only. Mileage will vary for many reasons, including vehicle's condition and how/where you drive. Battery capacity also decreases with time and use which will reduce range. See www.fueleconomy.gov. 7. Never tow beyond a vehicle's published towing capacities. Installation of a tow-hitch receiver or other accessories located near the rear bumper may require disabling or removing the kick sensor, and the sensor operation setting in your vehicle should be turned off. Follow all instructions in your Owner's Manual. 8. Apple CarPlay requires a compatible iPhone with an active data plan. Check compatibility at https://www.apple.com/ios/carplay/. Operability depends on network availability, a cellular connection and GPS signal. Services vary by vehicle and are subject to change at any time without notice. Data charges may apply. To learn more, go to https://lexusconnectedtechnologysupport.com/lexus/home. To learn more about Lexus' connected services data collection, use, sharing and retention practices, please visit https://www.lexus.com/privacy. Apple CarPlay is a registered trademark of Apple Inc. 9. iPhone is a registered trademark of Apple Inc. All rights reserved. 10. Wireless charging may not be compatible with all mobile phones, smart devices, tablets, e-readers, MP3/WMA players and like products. 11. Charging may not be compatible with all mobile phones, smart devices, tablets, e-readers, MP3/WMA players and like models. 12. Cargo and load capacity limited by weight and distribution. Always properly secure cargo and cargo area. 13. Water, weather, dirt, and other conditions may cause the hands-free power liftgate sensor to not operate properly. See Owner's Manual for limitations. Installation of a tow hitch receiver or other accessories located near the rear bumper may require disabling or removing the kick sensor, and the sensor operation setting in your vehicle should be turned off. See Owner's Manual for limitations. 14. Rated for a combined 1,500 watts for two two-prong outlets. See Owner's Manual for limitations. 15. Performance figures are for comparison only and were obtained with prototype vehicles by professional drivers. 16. Cloud Navigation, Intelligent Assistant, and Destination Assist (on select models) require a trial or subscription to Drive Connect. Drive Connect availability and accuracy depend on certain factors outside of Lexus' control in order to operate, including 4G network availability, a cellular connection and GPS signal. Without any one or more of these things, operability may be limited or precluded. Services may vary and are subject to change at any time without notice. Services require account registration throughthe Lexus app and acceptance of the Connected Services Terms of Use at Lexus - Connected Services Terms of Use and Master Data Consent. Data charges may apply. For Lexus Interface Services' vehicle-generated data collection, use, sharing and retention practices and agreements, see https://www.lexus.com/privacyvts. Trial period begins on original purchase or lease date of new vehicle. Services may vary and are subject to change without notice. Requires app download/registration, acceptance of Terms of Use and subscription after trial (if applicable). Data charges may apply. 17. Traffic Jam Assist is not an automated driving system, requires driver supervision at all times, and is designed to function on controlled access freeways at speeds of 25 mph or less. Use this system in accordance with applicable laws. Requires an active subscription to Drive Connect, which depends on 4G network availability and other factors outside Lexus' control. Also requires account registration through Lexus App and acceptance of Connected Services Terms of Use at Lexus - Connected Services Terms of Use and Master Data Consent. Before operating, refer to Owner's Manual for instructions and limitations. 18. Do not overly rely on Advanced Park and use only in accordance with applicable laws. Remain attentive to surroundings during use. When using Remote Park, operator must have their key fob, continuously interact w/ smartphone w/ Bluetooth connectivity and ensure safe clearance around vehicle. Before operating, review Owner's Manual for instructions and limitations. 19. The Panoramic View Monitor does not provide a comprehensive view of the area surrounding your vehicle. Look around to confirm clearance. See Owner's Manual for limitations. 20. Wireless use of Android Auto requires a compatible Android 11.0+ phone and compatible active data plan. Check g.co/androidauto/requirements for compatibility. Operability depends on network availability, a cellular connection and GPS signal. Services vary by vehicle and are subject to change at any time without notice. Data charges may apply. To learn more, go to https://lexusconnectedtechnologysupport.com/lexus/home. To learn more about Lexus' connected services data collection, use, sharing and retention practices, please visit https://www.lexus.com/privacy. Google, Android, Android Auto, Google Maps and other marks are trademarks of Google LLC. 21. Subject to smartphone connectivity and capability. Apps, prices and services vary by phone carrier and are subject to change at any time without notice. Data charges may apply. Spotify is a registered trademark of Spotify Technology Holding. 22. Google Assistant requires compatible smartphone. Operability depends on network availability, a cellular connection and GPS signal. Services vary by vehicle and are subject to change at any time without notice. Requires app download/ registration, and acceptance of applicable terms of use. Data charges may apply. To learn more, go to https://lexusconnectedtechnologysupport.com/lexus/home. To learn more about Lexus connected services data collection, use, sharing and retention practices, please visit https://www.lexus.com/privacy. 23. Siri is a registered trademark of Apple Inc. 24. Digital Key requires active Remote Connect subscription. Remote start/stop and/or lock/unlock and other features of Remote Connect are only available on select models. Use only if aware of circumstances surrounding vehicle and it is legal and safe to do so (e.g., do not remotely start a gas-engine vehicle in an enclosed space or if vehicle is occupied by a child). Remote Connect depends on certain factors outside of Lexus' control in order to operate, including 4G network availability, a cellular connection and GPS signal. Without any one or more of these things, operability may be limited or precluded. Digital Key also requires Bluetooth connectivity. Remote Connect is included with select paid Connected Services packages. See your Lexus dealer for details. Services may vary and are subject to change without notice. Services require account registration through the Lexus app and acceptance of the Connected Services Terms of Use at Lexus - Connected Services Terms of Use and Master Data Consent. Data charges may apply. For Lexus Interface Services' vehicle-generated data collection, use, sharing and retention practices and agreements, see https://www.lexus.com/privacyvts. Trial period begins on original purchase or lease date of new vehicle. Paid subscription required after trial (if applicable). Terms of Use apply. 25. Be sure to obey traffic regulations and maintain awareness of road and traffic conditions at all times. 26. Mark Levinson is a registered trademark of Harman International Industries, Inc. 27. Be sure to obey traffic regulations and maintain awareness of road and traffic conditions at all times. System functionality and accuracy of information depends on many factors. Use common sense when relying on information provided. Services and programming subject to change. Updates may be available at an additional cost. See Owner's Manual for limitations. 28. The Lane Tracing Assist (LTA) lane centering function is designed to read visible lane markers and detect other vehicles under certain conditions. It is only operational when DRCC is engaged. See Owner's Manual for limitations. 29. The Pre-Collision System (PCS) with Pedestrian Detection (PD) is designed to help reduce the crash speed and damage in certain frontal collisions involving a vehicle, a pedestrian, bicyclist or motorcyclist. PCS w/ PD is not a substitute for safe and attentive driving. System effectiveness depends on many factors, such as speed, size and position of vehicle, pedestrian, bicyclist or motorcyclist, and weather, light and road conditions. See Owner's Manual for limitations. 30. Dynamic Radar Cruise Control is not a substitute for safe and attentive driving. See Owner's Manual for instructions and limitations. 31. Lane Departure Alert with Steering Assist is designed to read visible lane markers under certain conditions. It provides a visual/audible alert and slight steering force when lane departure is detected. It is not a collision-avoidance system or substitute for safe and attentive driving. Effectiveness depends on many factors including road, weather and vehicle conditions. See Owner's Manual for limitations. 32. Road Sign Assist only recognizes certain road signs. See Owner's Manual for limitations. 33. Automatic High Beams operate at speeds above approximately 21 mph. Minimum speeds may vary by model. See Owner's Manual for instructions and limitations. 34. Proactive Driving Assist (PDA) is designed to detect certain objects or curves in the road and provide gentle braking and/or steering support. PDA is not a substitute for safe and attentive driving System effectiveness depends on many factors, such as speed, size and position of detected objects and weather, light and road conditions. See Owner's Manual for additional limitations and details. 35. Cloudburst Gray available for an additional charge. 36. Projected EPA-estimated MPG ratings as determined by manufacturer. EPA estimates not available at time of publishing. Use for comparison purposes only. Your mileage will vary for many reasons, including your vehicle's condition and how/where you drive. See www.fueleconomy.gov. 37. Intuitive Parking Assist (IPA) may warn drivers of front and rear collisions with rmiledge will vary to in many teaching souts ventices conduction and now where you drive, see www.toeeconomy.gov. 37. including a rating Assist, tracking Assist, tracking Assist, and the seeds. Drivers should visually confirm clearance during use. See Owner's Manual for limitations. 38. Do not rely exclusively on Blind Spot Monitor. Look over shoulder and use turn signal. See Owner's Manual for limitations. 39. Do not rely exclusively on the Rear Cross-Traffic Alert. Visually confirm clearance during use. See Owner's Manual for limitations. 40. Do not overly rely on the Front Cross-Traffic Alert system. Always visually confirm that it is safe to proceed. See Owner's Manual for limitations. 41. Vehicle Dynamics Integrated Management (VDIM) is not a substitute for safe and attentive driving practices. Factors including speed, road conditions, weather and steering input can all affect whether VDIM will be effective. See Owner's Manual for limitations. 42. Accessories may vary by model year, not be available in all regions of the country, or require a special order. Please see your dealer for availability. 43. For accessories purchased at the time of the new vehicle purchase, the Lexus Accessory Warranty coverage is in effect for 48 months/50,000 miles from the vehicle's in-service date, which is the same coverage as the new vehicle Basic Warranty. For accessories purchased after the new vehicle purchase and installed by a Lexus dealer the coverage is 12 months for the parts and labor, regardless of mileage, from the date the accessory was installed on the vehicle, or the remainder of any applicable new vehicle warranty, whichever provides greater coverage. Accessories purchased over the counter are covered for 12 months from the date of purchase. Refer to your Lexus accessory limited warranty or documentation that accompanies accessory purchase for coverage and conditions. 44. Installation of the Activity Mount or other accessories located near the rear bumper may require disabling or removing the kick sensor, and the sensor operation setting in your vehicle should be turned off. Follow all load restrictions and never tow using the Activity Mount. 45. This floor liner or floor mat was designed specifically for use in your model and model year vehicle and SHOULD NOT be used in any other vehicle. To avoid potential interference with pedal operation, each liner or mat must be secured with its fasteners. Do not install a floor liner or mat on top of an existing floor liner or mat. 46. Dashcam may not record under certain conditions. Use in accordance with applicable laws. See dashcam Owner's Manual for details. 47. Genuine Lexus Paint Protection Film by  $3M^{\text{IM}}$  is designed for specific sections of the vehicle most prone to chipping which may vary depending on vehicle model. Select applications may require an additional charge. Lexus Genuine Accessory Warranty only applies when installation is performed by a trained Lexus-approved installer. See Lexus dealer for details.

Lexus strives to build vehicles to match customer interest, and thus they typically are built with popular options and option packages. Not all options/packages are available separately, and some may not be available in all regions of the country. Lexus Interface display shown may not reflect most recent over-the-air enhancements. See lexus.com for information about options/packages commonly available in your area. If you would prefer a vehicle without any or with different options, contact your dealer to check for current vailability or the possibility of placing a special order. Specifications, features, equipment, technical data, performance figures, options, and color and trim are based upon information available at time of publishing, are subject to change without notice, and are for mainland U.S.A. vehicles only. Vehicles shown may be prototypes, shown using visual effects and/or shown with options. Actual models may vary. Colors depicted may vary based on multiple factors, including ambient lighting and the format in which they are being viewed (e.g., computer, mobile device, or print). See your Lexus dealer for details. Lexus reminds you to wear seatbelts, secure children in rear seat, obey all traffic laws and drive responsibly. For more information, call 800-USA-LEXUS (872-5398) or visit lexus.com. To learn more about your financing options, contact your Lexus dealer or call Lexus Financial Services at 800-874-7050.

# WHAT AMAZING IDEAS WILL YOU INSPIRE NEXT?

